

Lane County

Tax Distribution Detail

For August 01 - 31, 2022

Funds Distributed on September 15, 2022





To all Lane County Taxing Districts:

Below is a summary, and detailed documents, showing the amount paid to your district either by LGIP deposit or by ACH on September 15, 2022 for taxes collected 08/01/22 through 08/31/22.

The summary sheets are in alphabetical order however you may notice we have combined information for those of you who collect for multiple districts.

To find your detailed Fund Revenue Distribution sheet(s), please do a search (Ctrl+F) for your specific identifying fund-code located to the left of your district name. If you need to search for multiple districts, utilize Adobe's prior screen navigation keyboard shortcut (Alt + Left Arrow) which acts as a browser "back" button.

These reports are also available on our website at https://lanecounty.org/cms/One.aspx?
portalId=3585881&pageId=4082568

If you have any questions please contact:

• Kozue Perrault at kozue.perrault@lanecountyor.gov

^{*}Please note: Since early 2017, Lane County has posted all tax distribution reports online. Please note that Lane County will no longer be providing year end summary reports. All distribution information will be available at our website anytime. Please contact us if you need any assistance navigating to our website or obtaining your districts detailed information.



Fund-Code	District Name	Tax Distribution	CG UR Taxes	Total
45-4114	Alsea School District 7J	42.96	-	<u>Total</u> 42.96
60-6004	Bailey Spencer Rural Fire Protection District	565.83	<u>-</u>	565.83
J	Bethel School District 52	67,119.55		
45-4052 47-4521	Bethel School District 52 Bethel School District 52 Bond	23,590.04	-	67,119.55 23,590.04
45-4090	Blachly School District	1,264.54	- -	1,264.54
67-6705	Blue River Water District	83.07	-	83.07
50-5005	City of Coburg	3,172.71	-	3,172.71
50-5006	Coburg Urban Renewal	1,508.63	-	1,508.63
50-5010	City of Cottage Grove	19,403.66	2.73	19,406.39
50-5015	City of Creswell	4,150.32	-	4,150.32
50-5160	Creswell Urban Renewal	74.62	-	74.62
50-5030	City of Eugene	504,249.60	-	504,249.60
50-5031	Eugene Urban Renewal Downtown	9,830.95	-	9,830.95
50-5033	Eugene Urban Renewal Riverfront	11,405.05	-	11,405.05
50-5035	City of Florence	11,209.98	-	11,209.98
50-5040	City of Junction City	11,251.51	-	11,251.51
50-5045	City of Lowell	608.52	-	608.52
50-5050	City of Oakridge	4,344.81	-	4,344.81
50-5055	City of Springfield	134,094.25	-	134,094.25
50-5057	Glenwood Urban Renewal Dist.	4,133.25	-	4,133.25
50-5056	Springfield Downtown UR	3,169.83	-	3,169.83
81-8101	Lane County Metropolitan WW Ser District	4.25	-	4.25
81-8102	LANE COUNTY MWWSDIL	0.29	-	0.29
50-5060	City of Veneta	6,634.48	-	6,634.48
50-5065	City of Westfir	521.19	-	521.19
60-6008	Coburg Rural Fire Protection District	2,724.48	-	2,724.48
62-6008	Coburg RFPD - Bond	4.98	-	4.98
45-4040	Creswell School District 40	19,666.68	-	19,666.68
67-6707	Creswell Water Control District	14.29	-	14.29
45-4066	Crow-Applegate-Lorane School District 66	7,233.62	-	7,233.62
05-0000	Lane Education Service District	30,139.83	0.10	30,139.93
45-4071	Lowell School District 71	5,966.20	-	5,966.20
45-4079	Marcola School District 79J	5,208.63	-	5,208.63
68-9010	Dearborn Island Water Control	14.94	-	14.94
60-6020	Dexter Rural Fire Protection District	1,451.93	-	1,451.93
74-0000	Dexter Sanitary Dist.	50.35	-	50.35
60-6028	Eugene Rural Fire Protection District	1,563.02	-	1,563.02
45-4004	Eugene School District 4J	499,605.72	-	499,605.72
69-6925	Fern Ridge Library District	2,787.61	-	2,787.61
45-4028	Fern Ridge School District 28J	26,079.85	-	26,079.85
68-6830	Fertile District Improvement	5.87	-	5.87

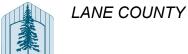


Fund-Code	District Name	Tax Distribution	CG UR Taxes	<u>Total</u>
67-6710	Glenwood Water District	695.07	-	695.07
60-6032	Goshen Rural Fire Protection District	2,225.16	-	2,225.16
60-6048	Pleasant Hill Rural Fire Protection District	1,619.90	-	1,619.90
45-4155	Harrisburg School District 7	760.75	-	760.75
45-4055 47-4111	Harrisburg School District/Wyatt HARRISBURG SCHOOL DISTRICT	0.16 235.05	<u>-</u>	0.16 235.05
60-6034	Hazeldell Fire District	644.56	-	644.56
67-6715	Heceta Water District	5.96	-	5.96
60-6036	Junction City Rural Fire Protection District	5,478.77	-	5,478.77
45-4069	Junction City School District 69	29,040.24	-	29,040.24
68-6835	Junction City Water Control District	1,128.33	-	1,128.33
68-6836	Junction City Water Control District-SPECIAL	137.96	-	137.96
60-6039	Lake Creek Rural Fire Protection District	479.88	-	479.88
48-4180	Lane Community College	129,172.24	0.38	129,172.62
24-1789	LANE COUNTY General Fund	174,802.54	0.63	174,803.17
24-1900	LANE COUNTY General Fund (Late file penalty)	1,670.42	-	1,670.42
290-170 36-1706	Lane County Local Option Lane County General Obligation Bonds	74,816.94 219.18	-	74,816.94 219.18
56-0001	CAFR Interest Tier 1&2	79,019.68	<u>-</u>	79,019.68
24-0109	Lane County Misc Fees	(1,299,626.94)	-	(1,299,626.94)
242-576	Lane County Ext Svc Local Option - OSU	2,440.34	-	2,440.34
60-6040	Lane Fire Authority	36,796.70	-	36,796.70
60-6030	Lane County Fire District #1	182.30	-	182.30
69-6950	Lane Library District	1,720.62	-	1,720.62
45-4143	Lincoln County School District 143	1,017.51	-	1,017.51
45-4165	Lincoln County School District 165	0.29	-	0.29
45-4170	Linn-Benton-Lincoln ESD	121.82	-	121.82
60-6042	Lorane Rural Fire Protection District	431.22	-	431.22
60-6044	Lowell Rural Fire Protection District	2,001.10	-	2,001.10
57-0000	Manufactured Structure Ombudsman Fee	181.06		181.06
60-6060	Mapleton Fire Department	361.54	-	361.54
45-4032	Mapleton School District 32	3,494.35	-	3,494.35
67-6725	Marcola Water District	50.20	-	50.20
60-6072	McKenzie Fire & Rescue	6,222.15	-	6,222.15
67-6727	McKenzie Palisades Water Supply Corp	25.43	-	25.43
45-4068	McKenzie School District 68	7,312.75	-	7,312.75
60-6045	Mohawk Valley Rural Fire Protection District	3,204.55	-	3,204.55
60-6046	Monroe Rural Fire Protection District	117.23	-	117.23
45-4102	Monroe School District 1J	317.91	-	317.91
64-0000	Noti Lighting	0.10	-	0.10



Fund-Code	<u>District Name</u>	Tax Distribution	CG UR Taxes	Total
45-4076	Oakridge School District 76	6,546.05	-	6,546.05
55-0000	Oregon Dept. of Forestry	1,132.97	-	1,132.97
55-0001 55-0002	Oregon Dept. of Forestry Oregon Dept. of Forestry	1,298.78 1,872.30	-	1,298.78 1,872.30
55-0002	Oregon Dept. of Forestry	2,377.85	-	2,377.85
45-4001	Pleasant Hill School District 1	17,776.98	-	17,776.98
75-0000	Port of Siuslaw	1,299.90	-	1,299.90
67-6735	Rainbow Water & Fire District	6,015.09	-	6,015.09
70-7010	River Road Park & Rec District	7,742.89	-	7,742.89
68-6845	River Road Water Control Subdistrict 1	54.13	-	54.13
67-6740	River Road Water District	4,037.60	-	4,037.60
60-6052	Santa Clara Rural Fire Protection District	4,238.90	-	4,238.90
67-6900	Shangri La Water District	215.58	-	215.58
69-6975	Siuslaw Public Library District	4,005.60	-	4,005.60
60-6056	Siuslaw Rural Fire Protection District	10,586.37	-	10,586.37
45-4097	Siuslaw School District 97J	36,064.30	-	36,064.30
60-6065	South Lane Co. Fire & Rescue	14,001.58	0.45	14,002.03
60-6064	South Lane Co. Fire Protection District South Lane Co. Fire & Rescue(Creswell RFPD)	4.37	-	4.37
45-4045	South Lane School District 45J	40,990.35	2.92	40,993.27
45-4019			-	
	Springfield School District 19	137,397.63		137,397.63
60-6068	Swisshome Deadwood Rural Fire Protection District	302.63	-	302.63
60-6075	Upper McKenzie Rural Fire Protection District	950.52	-	950.52
68-6885	Upper Willamette Soil and Water District	1,951.81	-	1,951.81
50-5043	Urban Renewal-City of Florence	2,160.59	-	2,160.59
50-5061	Veneta Urban Renewal Agency	3,093.41	-	3,093.41
65-0000	Western Lane Ambulance District	6,262.10	-	6,262.10
60-6080	Willakenzie Rural Fire Protection District	2,305.17	-	2,305.17
70-7020	Willamalane Park & Rec District	44,723.05	-	44,723.05
60-6084	Zumwalt Rural Fire Protection District	1,274.68	-	1,274.68
June - A	ber Revenue Adjustment ugust Taxes (Including Comcast Refund) uled Tax Distribution (Report Total):	1,054,163.53 —	7.21 1,054,170.74	1,054,170.74 - -

Amount to be Distributed	Current Pay Period		\$	7.21	
	No Row River Urba	n Renewal			
City of Cottage Grove Urba	n Renewal Distribution				
		Percent of		Amount	
Taxing District		Total		Distributed	
Lane County Lane County Bond	24-1789	7.7604103% 0.9488338%	\$	0.56 0.07	
City of Cottage Grove	50-5010	37.6645500%		2.73	
Lane Community College LCC Bond	48-4180	3.7800708% 1.5868848%		0.27 0.11	
Lane ESD	05-0000	1.3628038%		0.10	
South Lane School Dist. South Lane SD Bond	45-4045	29.0218586% 11.5642936%		2.09 0.83	
South Lane RFPD	60-6065	6.3102943%		0.45	
			\$	7.21	
Any amount collected for the	∣ Row River Urban Renewal	that pertains to	your district		
Has been added to the Fund	Revenue Distribution for yo	our LGP or Bank	Deposit Tot	al.	



District Fur	nd Account	Description	Year	Period Revenue
LANE COUN	тү			
24-	1789 LANE COUNTY			
	24-1789-27101	Revenue	2021	\$37,399.30
			2020	\$114,398.74
			2019	\$4,366.33
			2018	\$7,394.84
			2017	(\$480.02)
			2016	\$529.50
			2015	\$222.60
			2014	\$225.03
			2013	\$195.70
			2012	\$149.10
			2011	\$65.34
			2010	\$27.09
			2009	\$51.98
			2008	\$44.28
			2007	\$16.37
			2006	\$40.46
			2005	\$31.34
			2004	\$21.62
			2003	\$26.95
			2002	\$29.07
			2001	\$33.47
			2000	\$36.05
			1999	\$6.90
	24-1789-27102	Interest Revenue	2021	\$2,058.26
			2020	\$1,734.88
			2019	\$1,807.22
			2018	\$3,268.10
			2017	\$300.04
			2016	\$341.91
			2015	\$161.93
			2014	\$188.76
			2013	\$185.47
			2012	\$158.45
			2011	\$76.08
			2010	\$34.83
			2009	\$72.85
			2008	\$67.36
			2007	\$26.70
			2006	\$70.49
			2005	\$58.04
			2004	\$42.52
			2003	\$56.02
			2002	\$63.69
			2001	\$77.06
			2000	\$82.97
	24-1789-27103	Refund Interest Revenue	2022	(\$963.13)
			Fund Total:	\$174,802.54
24-	1900 LATE FILING PENALTIES	Povonuo	2024	#205.70
	24-1900-27101	Revenue	2021	\$325.79
			2020	\$1,153.37
			2019	\$38.05



District	Fund	Account	Description	Year	Period Revenue
		24-1900-27101	Revenue	2018	\$59.95
				2017	(\$3.41)
				2016	\$3.96
				2015	\$1.53
				2014	\$1.59
				2013	\$1.37
				2012	\$1.08
				2011	\$0.55
				2010	\$0.23
				2009	\$0.47
				2008	\$0.37
				2007	\$0.14
				2006	\$0.30
				2005	\$0.27
				2004	\$0.16
				2003	\$0.14
				2002	\$0.18
				2001	\$0.40
		24-1900-27102	Interest Revenue	2021	\$17.95
				2020	\$17.49
				2019	\$15.77
				2018	\$26.48
				2017	\$2.12
				2016	\$2.57
				2015	\$1.11
				2014	\$1.32
				2013	\$1.30
				2012	\$1.15
				2011	\$0.66
				2010	\$0.32
				2009	\$0.68
				2008	\$0.59
				2007	\$0.23
				2006	\$0.52
				2005	\$0.50
				2004	\$0.32
				2003	\$0.30
				2002	\$0.39
		24 4000 27402	Defined Internet Devenue	2001	\$0.92
		24-1900-27103	Refund Interest Revenue	2022	(\$8.76)
	242-57	66015 LANE COUNTY EXT SV	/C LOCAL OPTION	Fund Total:	\$1,670.42
	<u></u> 2-01	242-5766015-27101	Revenue	2021	\$825.47
		242-3700013-27101	revenue	2020	\$1,354.27
				2019	\$51.67
				2018	\$87.42
				2017	(\$5.69)
				2016	\$6.25
		242-5766015-27102	Interest Revenue	2021	\$45.42
		_ 12 01 000 10 E1 10E	interest Neveride	2020	\$20.54
				2019	\$21.38
				2018	\$38.64
				2017	\$3.55
				2016	\$4.04
				2010	ψ-τ.υ-τ



District	Fund	Account	Description	Year	Period Revenue
		242-5766015-27103	Refund Interest Revenue	2022	(\$12.62)
				Fund Total:	\$2,440.34
	290-170		_	2024	******
		290-1706-27101	Revenue	2021	\$16,214.49
				2020	\$49,655.43
				2019 2018	\$1,893.88
				2017	\$3,002.09 (\$144.06)
				2017	
				2015	\$158.65
				2013	\$96.01 \$96.63
				2013	\$83.28
		290-1706-27102	Interest Revenue	2013	\$892.36
		290-1700-27102	interest itevenue	2020	\$753.04
				2019	\$783.91
				2019	\$1,326.75
				2017	\$90.06
				2016	\$102.45
				2015	\$69.81
				2013	\$81.04
				2013	\$78.94
		290-1706-27103	Refund Interest Revenue	2022	(\$417.82)
				Fund Total:	\$74,816.94
	36-1706	S LANE COUNTY - BOND			
		36-1706-27101	Revenue	2014	\$18.54
				2013	\$16.57
				2012	\$12.99
				2011	\$5.88
				2010	\$2.38
				2009	\$4.78
				2008	\$4.22
				2007	\$1.57
				2006	\$4.13
				2005	\$3.19
				2004	\$2.21
				2003	\$3.30
				2002	\$3.82
				2001	\$4.64
				2000	\$4.81
			_	1999	\$1.05
		36-1706-27102	Interest Revenue	2014	\$15.52
				2013	\$15.71
				2012	\$13.83
				2011	\$6.83
				2010	\$3.08
				2009	\$6.72
				2008	\$6.42
				2007	\$2.56
				2006	\$7.20
				2005	\$5.89
				2004	\$4.35
				2003	\$6.85
				2002	\$8.35





Run: 9/3/2022 5:46:55 PM

Fund Revenue Distribution For Period

From 08-01-2022 To 08-31-2022

From 08-01-2022 To 08-31-2022					
District	Fund	Account	Description	Year	Period Revenue
		36-1706-27102	Interest Revenue	2001	\$10.70
				2000	\$11.09
				Fund Total:	\$219.18
	64-0000	NOTI LIGHTING			
		64-0000-27101	Revenue	2018	\$0.06
				2016	\$0.01
		64-0000-27102	Interest Revenue	2018	\$0.02
				2001	\$0.01
				Fund Total:	\$0.10
				District Total:	\$253,949.52
				Totals by Year: 2022	(\$1,402.33)
				2021	\$57,779.04
				2020	\$169,087.76
				2019	\$8,978.21
				2018	\$15,204.35
				2017	(\$237.41)
				2016	\$1,149.34
				2015	\$552.99
				2014	\$628.43
				2013	\$578.34
				2012	\$336.60
				2011	\$155.34
				2010	\$67.93
				2009	\$137.48
				2008	\$123.24
				2007	\$47.57
				2006	\$123.10
				2005	\$99.23
				2004	\$71.18
				2003	\$93.56
				2002	\$105.50
				2001	\$127.20
				2000	\$134.92
				2000	Ψ104.02

1999

\$7.95



District	Fund	Account	Description	Year	Period Revenue
LANE C	OUNTY -	- MISCELLANEOUS REVENUE			_
	01-900	0 PREPAYMENTS			
		01-9000-27101-011	Prepay Suspense	2022	(\$9,800.03)
		01-9000-27101-022	Prepay Personal	2022	\$5,669.94
		01-9000-27101-023	Prepay Manufactured Structure	2022	\$12,793.53
		01-9000-27101-024	Prepay Plat	2022	\$99,648.79
		01-9000-27101-025	Prepay Farm Deferrals	2022	\$55,977.11
		01-9000-27101-032	Prepay Forest	2022	\$5,257.05
		01-9000-27101-033	Prepay Clerical Error	2022	\$1,031.54
	1001	REFUNDS & OVER/SHORT		Fund Total:	\$170,577.93
	1001		Over and Short	2022	¢c0.00
		01-0000-11002	Refund	2022	\$69.89
		01-0000-27105	Retund	2022	(\$1,495,852.93)
	24-000	0 LC - REVENUE		Fund Total:	(\$1,495,783.04)
		24-0000-27101	Revenue	2021	\$613.46
		21 0000 27 101	revende	2020	\$312.18
				2019	\$180.00
				2018	\$11,451.55
				2017	\$101.90
				2017	\$986.74
				2015	\$74.22
				2013	\$60.00
				2014	
					\$60.00 \$53.80
				2012	\$53.80
				2011	\$20.00
				2010	\$20.00
				2009	\$40.00
				2008	\$15.00
				2007	\$15.00
				2006	\$30.00
				2005	\$15.00
				2004	\$15.00
				2003	\$15.00
				2002	\$15.00
				2001	\$15.00
		24-2710450-46652	Warrant Recording Fee Revenue	2021	\$981.54
				2020	\$499.50
				2019	\$288.00
				2018	\$256.00
				2017	\$160.00
				2016	\$160.00
				2015	\$118.75
				2014	\$96.00
				2013	\$96.00
				2012	\$86.08
				2011	\$32.00
				2010	\$32.00
				2009	\$64.00
				2008	\$32.00
		24-2710460-46652	HCSD Recording Fee Revenue	2016	\$105.00
		-	ŭ	2015	\$77.92
				2014	\$63.00



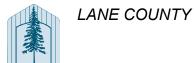


Fund Revenue Distribution For Period

COUNTY OREGON			From 08-01-2022 To 08-31-2022			
District	Fund	Account	Description		Year	Period Revenue
		24-2710460-46652	HCSD Recording Fee Revenue		2013	\$63.00
			-		2012	\$54.08
					2011	\$16.00
					2010	\$16.00
					2009	\$32.00
				Fund	l Total:	\$17,437.72
	24-0109	LC - MISC FEES				
		24-0109-43350-020	Late Filing Fees		2022	\$7,009.20
		24-0109-43370-040	Foreclosure Fee		2017	\$225.00
					2016	\$275.00
		24-0109-44450-020	Public Information(PTM)		2022	\$206.25
		24-0109-44450-080	Public Information(Appraisal)		2022	\$85.00
		24-0109-46684-020	AT Application Fee		2022	\$200.00
		24-0109-48985-040	Bank Return Item Fee		2021	\$70.00
					2020	\$35.00
					2019	\$35.00
				Fund	l Total:	\$8,140.45
				Distric	t Total:	(\$1,299,626.94)
				Totals by Year:	2022	(\$1,317,704.66)
					2021	\$1,665.00
					2020	\$846.68
					2019	\$503.00
					2018	\$11,707.55
					2017	\$486.90
					2016	\$1,526.74
					2015	\$270.89
					2014	\$219.00
					2013	\$219.00
					2012	\$193.96
					2011	\$68.00
					2010	\$68.00
					2009	\$136.00
					2009	
					2006	\$47.00 \$15.00
						\$15.00
					2006	\$30.00
					2005	\$15.00
					2004	\$15.00
					2003	\$15.00
					2002	\$15.00

2001

\$15.00



Run: 9/3/2022 5:46:55 PM

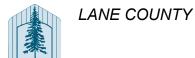
Fund Revenue Distribution For Period

From 08-01-2022 To 08-31-2022

District	Fund	Account	Description	Year	Period Revenue
STATE	OF OREG	GON			
	56-0000	CAFR INTEREST TIER 1			
		56-0000-27102	Interest Revenue	2021	\$11,448.44
				2020	\$9,786.58
				2019	\$9,795.01
				2018	\$17,585.73
				2017	\$1,293.61
				2016	\$1,504.91
				2015	\$865.89
				2014	\$1,019.69
				2013	\$994.91
				2012	\$804.28
				2011	\$391.25
				2010	\$181.87
				2009	\$387.84
				2008	\$351.61
				2007	\$138.17
				2006	\$374.46
				2005	\$309.57
				2004	\$223.87
				2003	\$295.12
				2002	\$326.88
				2001	\$390.68
				2000	\$419.64
				Fund Total:	\$58,890.01
	56-0001				
		56-0001-27102	Interest Revenue	2021	\$3,923.64
				2020	\$3,287.59
				2019	\$3,327.06
				2018	\$6,036.74
				2017	\$437.83
				2016	\$510.69
				2015	\$297.70
				2014	\$350.46
				2013	\$345.53
				2012	\$289.75
				2011	\$138.34
				2010	\$64.60
				2009	\$136.18
				2008	\$120.17
				2007	\$47.18
				2006	\$130.68
				2005	\$110.10
				2004	\$80.76
				2003	\$106.74
				2002	\$110.83
				2001	\$135.77
				2000	\$141.33
				Fund Total:	\$20,129.67



District Total:		\$79,019.68
Totals by Year: 2021		\$15,372.08
	2020	\$13,074.17
	2019	\$13,122.07
	2018	\$23,622.47
	2017	\$1,731.44
	2016	\$2,015.60
	2015	\$1,163.59
	2014	\$1,370.15
	2013	\$1,340.44
	2012	\$1,094.03
	2011	\$529.59
	2010	\$246.47
	2009	\$524.02
	2008	\$471.78
	2007	\$185.35
	2006	\$505.14
	2005	\$419.67
	2004	\$304.63
	2003	\$401.86
	2002	\$437.71
	2001	\$526.45
	2000	\$560.97



Fund Revenue Distribution For Period

From 08-01-2022 To 08-31-2022

District Fund	Account	Description	Year	Period Revenue
CITY OF COBU	RG			
50-50	05 CITY OF COBURG			
	50-5005-27101	Revenue	2021	\$700.10
			2020	\$2,141.76
			2019	\$79.66
			2018	\$125.04
			2017	(\$7.72)
			2016	\$8.50
			2015	\$3.54
			2014	\$2.90
			2013	\$2.66
			2012	\$2.30
			2011	\$1.02
			2010	\$0.44
			2009	\$0.82
			2008	\$0.76
			2007	\$0.28
			2006	\$0.70
			2005	\$0.57
			2004 2003	\$0.37
			2003	\$0.50 \$0.48
			2002	\$0.48 \$0.56
			2000	\$0.56 \$0.56
			1999	\$0.11
	50-5005-27102	Interest Revenue	2021	\$24.76
	00 0000 27 102	merest revenue	2020	\$20.89
			2019	\$21.52
			2018	\$35.85
			2017	\$3.47
			2016	\$3.92
			2015	\$1.64
			2014	\$1.55
			2013	\$1.60
			2012	\$1.57
			2011	\$0.77
			2010	\$0.36
			2009	\$0.74
			2008	\$0.72
			2007	\$0.29
			2006	\$0.78
			2005	\$0.66
			2004	\$0.47
			2003	\$0.67
			2002	\$0.68
			2001	\$0.83
			2000	\$0.82
	50-5005-27103	Refund Interest Revenue	2022	(\$17.76)
			Fund Total:	\$3,172.71



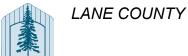
Distric	t Total:	\$3,172.71
Totals by Year:	2022	(\$17.76)
	2021	\$724.86
	2020	\$2,162.65
	2019	\$101.18
	2018	\$160.89
	2017	(\$4.25)
	2016	\$12.42
	2015	\$5.18
	2014	\$4.45
	2013	\$4.26
	2012	\$3.87
	2011	\$1.79
	2010	\$0.80
	2009	\$1.56
	2008	\$1.48
	2007	\$0.57
	2006	\$1.48
	2005	\$1.23
	2004	\$0.84
	2003	\$1.17
	2002	\$1.16
	2001	\$1.39
	2000	\$1.38
	1999	\$0.11



District	Fund	Account	Description	Year	Period Revenue
CITY OF	COTTAC	GE GROVE			
	50-5010	CITY OF COTTAGE GROVE			
	5	50-5010-27101	Revenue	2021	\$4,273.38
				2020	\$12,967.87
				2019	\$492.12
				2018	\$832.38
				2017	(\$54.01)
				2016	\$60.02
				2015	\$25.25
				2014	\$25.72
				2013	\$22.30
				2012	\$17.06
				2011	\$7.71
				2010	\$3.19
				2009	\$6.00
				2008	\$5.16
				2007	\$1.90
				2006	\$4.57
				2005	\$3.57
				2004	\$2.18
				2003	\$2.37
				2002	\$3.01
				2001	\$3.48
				2000	\$3.76
				1999	\$0.75
		50-5010-27102	Interest Revenue	2021	\$151.08
				2020	\$126.35
				2019	\$133.01
				2018	\$238.64
				2017	\$24.22
				2016	\$27.62
				2015	\$11.81
				2014	\$13.88
				2013	\$13.58
				2012	\$11.64
				2011	\$5.76
				2010	\$2.63
				2009	\$5.39
				2008	\$5.02
				2007	\$1.99
				2006	\$5.11
				2005	\$4.24
				2004	\$2.75
				2003	\$3.16
				2002	\$4.24
				2001	\$5.15
				2000	\$5.57
		50-5010-27103	Refund Interest Revenue	2022	(\$108.92)
				Fund Total:	\$19,403.66



Distric	t Total:	\$19,403.66
Totals by Year:	2022	(\$108.92)
	2021	\$4,424.46
	2020	\$13,094.22
	2019	\$625.13
	2018	\$1,071.02
	2017	(\$29.79)
	2016	\$87.64
	2015	\$37.06
	2014	\$39.60
	2013	\$35.88
	2012	\$28.70
	2011	\$13.47
	2010	\$5.82
	2009	\$11.39
	2008	\$10.18
	2007	\$3.89
	2006	\$9.68
	2005	\$7.81
	2004	\$4.93
	2003	\$5.53
	2002	\$7.25
	2001	\$8.63
	2000	\$9.33
	1999	\$0.75



District	Fund	Account	Description	Year	Period Revenue
CITY OF	CRESW				
	50-5015	CITY OF CRESWELL			
		50-5015-27101	Revenue	2021	\$905.45
				2020	\$2,783.01
				2019	\$107.22
				2018	\$179.59
				2017	(\$11.48)
				2016	\$12.65
				2015	\$5.28
				2014	\$5.34
				2013	\$4.67
				2012	\$3.56
				2011	\$1.54
				2010	\$0.63
				2009	\$1.18
				2008	\$1.00
				2007	\$0.35
				2006	\$0.82
				2005	\$0.63
				2004	\$0.39
				2003	\$0.44
				2002	\$0.44
				2001	\$0.49
				2000	\$0.50
		50 5045 07400	luture of December	1999	\$0.09
		50-5015-27102	Interest Revenue	2021	\$32.01
				2020	\$27.09
				2019	\$28.96
				2018	\$51.46
				2017 2016	\$5.14 \$5.22
				2016	\$5.82 \$2.48
				2015	\$2.48 \$2.90
				2013	\$2.85
				2012	\$2.45
				2012	\$1.15
				2010	\$0.53
				2009	\$1.06
				2008	\$0.96
				2007	\$0.37
				2006	\$0.93
				2005	\$0.75
				2004	\$0.49
				2003	\$0.59
				2002	\$0.62
				2001	\$0.72
				2000	\$0.75
		50-5015-27103	Refund Interest Revenue	2022	(\$23.55)
				Fund Total:	\$4,150.32



District Fund Account Description Year **Period Revenue** \$4,150.32 **District Total:** 2022 (\$23.55) Totals by Year: 2021 \$937.46 2020 \$2,810.10 2019 \$136.18

2018

2017

2016

2015

2014

2013

2012

2011

2010

2009

2008

2007

2006

2005

2004

2003

2002

2001

2000

1999

\$231.05

(\$6.34)

\$18.47

\$7.76

\$8.24

\$7.52

\$6.01

\$2.69

\$1.16

\$2.24

\$1.96

\$0.72

\$1.75

\$1.38

\$0.88

\$1.03

\$1.06

\$1.21

\$1.25

\$0.09



District	Fund	Account	Description	Year	Period Revenue
CITY OF	EUGENI	Ξ			
	50-5030				
		50-5030-27101	Revenue	2021	\$110,111.34
				2020	\$337,588.77
				2019	\$12,829.23
				2018	\$21,898.07
				2017	(\$1,386.86)
				2016	\$1,537.23
				2015	\$642.57
				2014	\$643.98
				2013	\$563.65
				2012	\$428.49
				2011	\$187.59
				2010	\$80.77
				2009	\$157.39
				2008	\$122.74
				2007	\$46.45
				2006	\$126.40
				2005	\$101.34
				2004	\$70.70
				2003	\$87.61
				2002	\$84.93
				2001	\$98.91
				2000	\$102.17
				1999	\$19.03
		50-5030-27102	Interest Revenue	2021	\$3,892.73
				2020	\$3,289.23
				2019	\$3,467.45
				2018	\$6,278.00
				2017	\$622.13
				2016	\$707.04
				2015	\$300.13
				2014	\$346.95
				2013	\$342.90
				2012	\$292.32
				2011	\$140.23
				2010	\$66.60
				2009	\$141.66
				2008	\$120.86
				2007 2006	\$48.64
				2005	\$141.16 \$120.41
				2004	\$89.22 \$116.00
				2003 2002	\$116.90 \$110.45
				2002	\$119.45 \$146.19
				2001	\$146.19 \$150.89
		50-5030-27103	Refund Interest Revenue	2000	(\$2,833.99)
		33 3000 27 100	Rotalia intolost Royoliao	Fund Total:	\$504,249.60



Distric	t Total:	\$504,249.60
Totals by Year:	2022	(\$2,833.99)
	2021	\$114,004.07
	2020	\$340,878.00
	2019	\$16,296.68
	2018	\$28,176.07
	2017	(\$764.73)
	2016	\$2,244.27
	2015	\$942.70
	2014	\$990.93
	2013	\$906.55
	2012	\$720.81
	2011	\$327.82
	2010	\$147.37
	2009	\$299.05
	2008	\$243.60
	2007	\$95.09
	2006	\$267.56
	2005	\$221.75
	2004	\$159.92
	2003	\$204.51
	2002	\$204.38
	2001	\$245.10
	2000	\$253.06
	1999	\$19.03



District	Fund	Account	Description	Year	Period Revenue
CITY OF	FLORE	NCE			
	50-5035	CITY OF FLORENCE			
	50-503	50-5035-27101	Revenue	2021	\$2,439.53
				2020	\$7,497.70
				2019	\$286.48
				2018	\$484.87
				2017	(\$31.75)
				2016	\$35.34
				2015	\$14.96
				2014	\$16.08
				2013	\$14.80
				2012	\$9.91
				2011	\$4.40
				2010	\$2.09
				2009	\$3.95
				2008	\$3.38
				2007	\$1.24
				2006	\$3.09
				2005	\$2.36
				2004	\$1.62
				2003	\$2.03
				2002	\$2.16
				2001	\$2.59
				2000	\$2.82
			_	1999	\$0.60
		50-5035-27102	Interest Revenue	2021	\$86.23
				2020	\$73.05
				2019	\$77.42
				2018	\$139.03
				2017	\$14.22
				2016	\$16.26
				2015	\$7.01
				2014	\$8.69
				2013	\$8.99
				2012 2011	\$6.77
				2010	\$3.31 \$1.72
				2010	\$3.55
				2008	\$3.29
				2007	\$1.30
				2007	\$3.45
				2005	\$2.79
				2003	\$2.79 \$2.04
				2004	\$2.04 \$2.71
				2003	\$3.03
				2002	\$3.83
				2000	\$4.17
		50-5035-27103	Refund Interest Revenue	2022	(\$63.13)
				Fund Total:	\$11,209.98



 District
 Fund
 Account
 Description
 Year
 Period Revenue

 District Total:
 \$11,209.98

 Totals by Year:
 2022
 (\$63.13)

 2021
 \$2,525.76

Distric	t Total:	\$11,209.98
Totals by Year:	2022	(\$63.13)
	2021	\$2,525.76
	2020	\$7,570.75
	2019	\$363.90
	2018	\$623.90
	2017	(\$17.53)
	2016	\$51.60
	2015	\$21.97
	2014	\$24.77
	2013	\$23.79
	2012	\$16.68
	2011	\$7.71
	2010	\$3.81
	2009	\$7.50
	2008	\$6.67
	2007	\$2.54
	2006	\$6.54
	2005	\$5.15
	2004	\$3.66
	2003	\$4.74
	2002	\$5.19
	2001	\$6.42
	2000	\$6.99
	1999	\$0.60

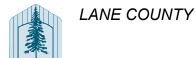


LANE COUNTY

District	Fund	Account	Description	Year	Period Revenue
CITY OF	JUNCTI	ON CITY			
	50-5040	CITY OF JUNCTION CITY			
		50-5040-27101	Revenue	2021	\$2,538.17
				2020	\$7,481.25
				2019	\$288.72
				2018	\$473.59
				2017	(\$29.93)
				2016	\$32.81
				2015	\$13.73
				2014	\$13.75
				2013	\$11.91
				2012	\$9.07
				2011	\$3.92
				2010	\$1.61
				2009	\$3.01
				2008	\$2.56
				2007	\$0.88
				2006	\$2.14
				2005	\$1.68
				2004	\$1.16
				2003	\$1.44
				2002	\$1.55
				2001	\$1.79
				2000	\$1.98
				1999	\$0.37
		50-5040-27102	Interest Revenue	2021	\$89.74
				2020	\$72.89
				2019	\$78.03
				2018	\$135.79
				2017	\$13.42
				2016	\$15.09
				2015	\$6.40
				2014	\$7.42
				2013	\$7.26
				2012 2011	\$6.19 \$2.93
				2010	\$1.32
				2009	\$2.69
				2008	\$2.43
				2007	\$0.92
				2006	\$2.40
				2005	\$2.00
				2004	\$2.00 \$1.46
				2004	\$1.92
				2002	\$2.18
				2002	\$2.65
				2000	\$2.03
		50-5040-27103	Refund Interest Revenue	2022	(\$63.70)
				Fund Total:	\$11,251.51



Distric	t Total:	\$11,251.51
Totals by Year:	2022	(\$63.70)
	2021	\$2,627.91
	2020	\$7,554.14
	2019	\$366.75
	2018	\$609.38
	2017	(\$16.51)
	2016	\$47.90
	2015	\$20.13
	2014	\$21.17
	2013	\$19.17
	2012	\$15.26
	2011	\$6.85
	2010	\$2.93
	2009	\$5.70
	2008	\$4.99
	2007	\$1.80
	2006	\$4.54
	2005	\$3.68
	2004	\$2.62
	2003	\$3.36
	2002	\$3.73
	2001	\$4.44
	2000	\$4.90
	1999	\$0.37



District	Fund	Account	Description	Year	Period Revenue
CITY OF	LOWEL	L			
	50-5045	CITY OF LOWELL			
		50-5045-27101	Revenue	2021	\$147.80
				2020	\$394.04
				2019	\$15.15
				2018	\$25.57
				2017	(\$1.69)
				2016	\$1.88
				2015	\$0.77
				2014	\$0.79
				2013	\$0.69
				2012	\$0.53
				2011	\$0.23
				2010	\$0.09
				2009	\$0.16
				2008	\$0.14
				2007	\$0.05
				2006	\$0.13
				2005	\$0.09
				2004	\$0.06
				2003	\$0.08
				2002	\$0.08
				2001	\$0.10
				2000	\$0.10
				1999	\$0.02
		50-5045-27102	Interest Revenue	2021	\$5.22
				2020	\$3.82
				2019	\$4.08
				2018	\$7.32
				2017	\$0.74
				2016	\$0.86
				2015	\$0.36
				2014	\$0.43
				2013	\$0.42
				2012	\$0.36
				2011	\$0.17
				2010	\$0.08
				2009	\$0.15
				2008	\$0.14
				2007	\$0.05
				2006	\$0.14
				2005	\$0.11
				2004	\$0.08
				2003	\$0.10
				2002	\$0.12
				2001	\$0.14
				2000	\$0.16
		50-5045-27103	Refund Interest Revenue	2022	(\$3.39)
				Fund Total:	\$608.52



 District
 Fund
 Account
 Description
 Year
 Period Revenue

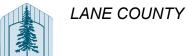
 District Total:
 \$608.52

 Totals by Year:
 2022
 (\$3.39)

 2021
 \$153.02

 2020
 \$397.86

District	t Total:	\$608.52
Totals by Year:	2022	(\$3.39)
	2021	\$153.02
	2020	\$397.86
	2019	\$19.23
	2018	\$32.89
	2017	(\$0.95)
	2016	\$2.74
	2015	\$1.13
	2014	\$1.22
	2013	\$1.11
	2012	\$0.89
	2011	\$0.40
	2010	\$0.17
	2009	\$0.31
	2008	\$0.28
	2007	\$0.10
	2006	\$0.27
	2005	\$0.20
	2004	\$0.14
	2003	\$0.18
	2002	\$0.20
	2001	\$0.24
	2000	\$0.26
	1999	\$0.02



District	Fund	Account	Description	Year	Period Revenue
CITY OF	OAKRID	GE			_
	50-5050	CITY OF OAKRIDGE			
		50-5050-27101	Revenue	2021	\$953.06
				2020	\$2,899.03
				2019	\$111.63
				2018	\$186.79
				2017	(\$12.18)
				2016	\$13.48
				2015	\$5.67
				2014	\$6.22
				2013	\$5.45
				2012	\$4.22
				2011	\$1.88
				2010	\$0.78
				2009	\$1.49
				2008	\$1.27
				2007	\$0.45
				2006	\$1.14
				2005	\$0.90
				2004	\$0.62
				2003	\$0.79
				2002	\$0.88
				2001	\$1.04
				2000	\$1.14
		50 5050 07400	luture of December	1999	\$0.23
		50-5050-27102	Interest Revenue	2021	\$33.72
				2020	\$28.23
				2019	\$30.19
				2018 2017	\$53.55 \$5.46
				2017	\$5.46 \$6.21
				2015	\$2.66
				2013	\$3.37
				2013	\$3.33
				2012	\$2.88
				2012	\$1.41
				2010	\$0.65
				2009	\$1.35
				2008	\$1.24
				2007	\$0.48
				2006	\$1.29
				2005	\$1.07
				2004	\$0.79
				2003	\$1.06
				2002	\$1.24
				2001	\$1.53
				2000	\$1.68
		50-5050-27103	Refund Interest Revenue	2022	(\$24.56)
				Fund Total:	\$4,344.81



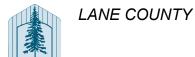
District Total:		\$4,344.81
Totals by Year:	2022	(\$24.56)
	2021	\$986.78
	2020	\$2,927.26
	2019	\$141.82
	2018	\$240.34
	2017	(\$6.72)
	2016	\$19.69
	2015	\$8.33
	2014	\$9.59
	2013	\$8.78
	2012	\$7.10
	2011	\$3.29
	2010	\$1.43
	2009	\$2.84
	2008	\$2.51
	2007	\$0.93
	2006	\$2.43
	2005	\$1.97
	2004	\$1.41
	2003	\$1.85
	2002	\$2.12
	2001	\$2.57
	2000	\$2.82
	1999	\$0.23



District	Fund	Account	Description	Year	Period Revenue
CITY OF	SPRING	FIELD			_
	50-5055	CITY OF SPRINGFIELD			
		50-5055-27101	Revenue	2021	\$29,335.00
				2020	\$89,964.39
				2019	\$3,513.39
				2018	\$5,581.96
				2017	(\$357.51)
				2016	\$403.08
				2015	\$168.73
				2014	\$183.53
				2013	\$158.14
				2012	\$120.15
				2011	\$52.52
				2010	\$21.73
				2009	\$42.02
				2008	\$35.74
				2007	\$11.51
				2006	\$27.70
				2005	\$21.15
				2004	\$14.54
				2003	\$18.64
				2002	\$16.37
				2001	\$19.10
				2000	\$19.85
				1999	\$4.13
		50-5055-27102	Interest Revenue	2021	\$1,037.08
				2020	\$876.54
				2019	\$949.64
				2018	\$1,600.38
				2017	\$160.29
				2016	\$185.40
				2015	\$78.82
				2014	\$98.89
				2013	\$96.28
				2012	\$82.02
				2011	\$39.29
				2010	\$17.95
				2009	\$37.85
				2008	\$33.42
				2007	\$12.06
				2006	\$31.01
				2005	\$25.15
				2004	\$18.37
				2003	\$24.89
				2002	\$23.04
				2001	\$28.26
				2000	\$29.33
		50-5055-27103	Refund Interest Revenue	2022	(\$767.57)
				Fund Total:	\$134,094.25



Distric	t Total:	\$134,094.25
Totals by Year:	2022	(\$767.57)
	2021	\$30,372.08
	2020	\$90,840.93
	2019	\$4,463.03
	2018	\$7,182.34
	2017	(\$197.22)
	2016	\$588.48
	2015	\$247.55
	2014	\$282.42
	2013	\$254.42
	2012	\$202.17
	2011	\$91.81
	2010	\$39.68
	2009	\$79.87
	2008	\$69.16
	2007	\$23.57
	2006	\$58.71
	2005	\$46.30
	2004	\$32.91
	2003	\$43.53
	2002	\$39.41
	2001	\$47.36
	2000	\$49.18
	1999	\$4.13



District	Fund	Account	Description	Year	Period Revenue
CITY OF	VENETA	1			
	50-5060	CITY OF VENETA			
		50-5060-27101	Revenue	2021	\$1,479.90
				2020	\$4,420.71
				2019	\$168.13
				2018	\$284.63
				2017	(\$18.81)
				2016	\$20.33
				2015	\$8.56
				2014	\$8.63
				2013	\$7.41
				2012	\$5.98
				2011	\$2.65
				2010	\$1.08
				2009	\$1.93
				2008	\$1.62
				2007	\$0.58
				2006	\$1.34
				2005	\$0.95
				2004	\$0.61
				2003	\$0.70
				2002	\$0.73
				2001	\$0.83
				2000	\$0.91
				1999	\$0.18
		50-5060-27102	Interest Revenue	2021	\$52.31
			2020	\$43.06	
			2019	\$45.43	
			2018	\$81.60	
			2017	\$8.42	
			2016	\$9.36	
			2015	\$3.99	
			2014	\$4.64	
			2013	\$4.50	
				2012	\$4.08
			2011	\$1.99	
				2010	\$0.90
				2009	\$1.73
				2008	\$1.56
				2007	\$0.60
				2006	\$1.49
				2005	\$1.14
				2004	\$0.78
				2003	\$0.94
				2002	\$1.03
				2001	\$1.24
				2000	\$1.35
		50-5060-27103	Refund Interest Revenue	2022	(\$37.24)
				Fund Total:	\$6,634.48



Distric	t Total:	\$6,634.48
Totals by Year:	2022	(\$37.24)
	2021	\$1,532.21
	2020	\$4,463.77
	2019	\$213.56
	2018	\$366.23
	2017	(\$10.39)
	2016	\$29.69
	2015	\$12.55
	2014	\$13.27
	2013	\$11.91
	2012	\$10.06
	2011	\$4.64
	2010	\$1.98
	2009	\$3.66
	2008	\$3.18
	2007	\$1.18
	2006	\$2.83
	2005	\$2.09
	2004	\$1.39
	2003	\$1.64
	2002	\$1.76
	2001	\$2.07
	2000	\$2.26
	1999	\$0.18



Fund Revenue Distribution For Period

From 08-01-2022 To 08-31-2022

District	Fund	Account	Description	Year	Period Revenue
CITY OF	WESTF	R			
	50-5065	CITY OF WESTFIR			
		50-5065-27101	Revenue	2021	\$113.44
				2020	\$348.81
				2019	\$13.41
				2018	\$22.58
				2017	(\$1.51)
				2016	\$1.73
				2015	\$0.72
				2014	\$0.71
				2013	\$0.61
				2012	\$0.46
				2011	\$0.20
				2010	\$0.08
				2009	\$0.15
				2008	\$0.14
				2007	\$0.05
				2006	\$0.12
				2005	\$0.10
				2004	\$0.07 \$0.00
				2003 2002	\$0.09 \$0.09
				2002	\$0.09 \$0.11
				2000	\$0.11 \$0.12
				1999	\$0.12
		50-5065-27102	Interest Revenue	2021	\$4.01
		30-3003-27 102	merest revenue	2020	\$3.38
				2019	\$3.62
				2018	\$6.49
				2017	\$0.67
				2016	\$0.80
				2015	\$0.34
				2014	\$0.39
				2013	\$0.37
				2012	\$0.30
				2011	\$0.15
				2010	\$0.07
				2009	\$0.15
				2008	\$0.13
				2007	\$0.05
				2006	\$0.14
				2005	\$0.11
				2004	\$0.09
				2003	\$0.12
				2002	\$0.13
				2001	\$0.16
				2000	\$0.18
		50-5065-27103	Refund Interest Revenue	2022	(\$2.96)
				Fund Total:	\$521.19



Distric	t Total:	\$521.19
Totals by Year:	2022	(\$2.96)
	2021	\$117.45
	2020	\$352.19
	2019	\$17.03
	2018	\$29.07
	2017	(\$0.84)
	2016	\$2.53
	2015	\$1.06
	2014	\$1.10
	2013	\$0.98
	2012	\$0.76
	2011	\$0.35
	2010	\$0.15
	2009	\$0.30
	2008	\$0.27
	2007	\$0.10
	2006	\$0.26
	2005	\$0.21
	2004	\$0.16
	2003	\$0.21
	2002	\$0.22
	2001	\$0.27
	2000	\$0.30
	1999	\$0.02



District	Fund	Account	Description	Year	Period Revenue
BAILEY	SPENCE	R RURAL FIRE PROTECTION DIS			
	60-6004	BAILEY SPENCER RFPD			
		60-6004-27101	Revenue	2021	\$123.54
				2020	\$378.53
				2019	\$14.57
				2018	\$24.81
				2017	(\$1.61)
				2016	\$1.74
				2015	\$0.72
				2014	\$0.74
				2013	\$0.64
				2012	\$0.48
				2011	\$0.20
				2010	\$0.08
				2009	\$0.15
				2008	\$0.14
				2007	\$0.05
				2006	\$0.13
				2005	\$0.10
				2004	\$0.07
				2003	\$0.09
				2002	\$0.09
				2001	\$0.11
				2000	\$0.12
		60-6004-27102	Internet Devenue	1999	\$0.02
		00-0004-27 102	Interest Revenue	2021 2020	\$4.34 \$3.68
				2019	\$3.95
				2019	\$7.12
				2017	\$0.70
				2016	\$0.82
				2015	\$0.34
				2014	\$0.39
				2013	\$0.39
				2012	\$0.32
				2011	\$0.15
				2010	\$0.07
				2009	\$0.15
				2008	\$0.13
				2007	\$0.05
				2006	\$0.14
				2005	\$0.11
				2004	\$0.09
				2003	\$0.12
				2002	\$0.13
				2001	\$0.16
				2000	\$0.18
		60-6004-27103	Refund Interest Revenue	2022	(\$3.21)
				Fund Total:	\$565.83



Distric	t Total:	\$565.83
Totals by Year:	2022	(\$3.21)
	2021	\$127.88
	2020	\$382.21
	2019	\$18.52
	2018	\$31.93
	2017	(\$0.91)
	2016	\$2.56
	2015	\$1.06
	2014	\$1.13
	2013	\$1.03
	2012	\$0.80
	2011	\$0.35
	2010	\$0.15
	2009	\$0.30
	2008	\$0.27
	2007	\$0.10
	2006	\$0.27
	2005	\$0.21
	2004	\$0.16
	2003	\$0.21
	2002	\$0.22
	2001	\$0.27
	2000	\$0.30
	1999	\$0.02



istrict Fund	Account	Description	Year	Period Revenue
OBURG RURAL	FIRE PROTECTION DISTRICT			
60-6008	COBURG RFPD			
	60-6008-27101	Revenue	2021	\$602.13
			2020	\$1,833.87
			2019	\$68.89
			2018	\$112.09
			2017	(\$6.08)
			2016	\$6.65
			2015	\$2.79
			2014	\$2.74
			2013	\$2.26
			2012	\$1.86
			2011	\$0.82
			2010	\$0.36
			2009	\$0.67
			2008	\$0.59
			2007	\$0.22
			2006	\$0.52
			2005	\$0.41
			2004	\$0.28
			2003	\$0.36
			2002	\$0.37
			2001	\$0.42
			2000	\$0.46
			1999	\$0.09
	60-6008-27102	Interest Revenue	2021	\$21.27
			2020	\$17.86
			2019	\$18.61
			2018	\$32.14
			2017	\$2.72
			2016	\$3.08
			2015	\$1.29
			2014	\$1.46
			2013	\$1.36
			2012	\$1.25
			2011	\$0.60
			2010	\$0.29
			2009	\$0.59
			2008	\$0.56
			2007	\$0.22
			2006	\$0.58
			2005	\$0.49
			2004	\$0.35
			2003	\$0.48
			2002	\$0.51
			2001	\$0.62
			2000	\$0.68
	60-6008-27103	Refund Interest Revenue	2022	(\$15.30)
00.000	OODUDO DEDE DOVE		Fund Total:	\$2,724.48
62-6008	3 COBURG RFPD - BOND 62-6008-27101	Revenue	2017	(\$0.78
			2016	\$0.78
			2015	\$0.31



District Fund	Account	Description	Year	Period Revenue
	62-6008-27101	Revenue	2014	\$0.39
			2013	\$0.37
			2012	\$0.33
			2011	\$0.15
			2010	\$0.06
			2009	\$0.13
			2008	\$0.12
			2007	\$0.05
			2006	\$0.12
			2005	\$0.11
			2004	\$0.09
			2003	\$0.12
			2000	\$0.03
			1999	\$0.01
	62-6008-27102	Interest Revenue	2017	\$0.36
			2016	\$0.34
			2015	\$0.15
			2014	\$0.21
			2013	\$0.23
			2012	\$0.23
			2011	\$0.12
			2010	\$0.05
			2009	\$0.13
			2008	\$0.12
			2007	\$0.05
			2006	\$0.14
			2005	\$0.14
			2004	\$0.12
			2003	\$0.16
			2000	\$0.04
			Fund Total:	\$4.98



 District
 Fund
 Account
 Description
 Year
 Period Revenue

 District Total:
 \$2,729.46

 Totals by Year:
 2022
 (\$15.30)

Distric	t Total:	\$2,729.46
Totals by Year:	2022	(\$15.30)
	2021	\$623.40
	2020	\$1,851.73
	2019	\$87.50
	2018	\$144.23
	2017	(\$3.78)
	2016	\$10.85
	2015	\$4.54
	2014	\$4.80
	2013	\$4.22
	2012	\$3.67
	2011	\$1.69
	2010	\$0.76
	2009	\$1.52
	2008	\$1.39
	2007	\$0.54
	2006	\$1.36
	2005	\$1.15
	2004	\$0.84
	2003	\$1.12
	2002	\$0.88
	2001	\$1.04
	2000	\$1.21
	1999	\$0.10



Run: 9/3/2022 5:46:55 PM

LANE COUNTY

District Fund	Account	Description	Year	Period Revenue
CRESWELL RUF	RAL FIRE PROTECTION DISTRIC	Т		
60-601	2 CRESWELL RFPD			
	60-6012-27101	Revenue	2002	\$0.41
			2001	\$0.46
			2000	\$0.49
			1999	\$0.10
	60-6012-27102	Interest Revenue	2002	\$0.57
			2001	\$0.68
			2000	\$0.73
			Fund Total:	\$3.44
			District Total:	\$3.44
			Totals by Year: 2002	\$0.98
			2001	\$1.14
			2000	\$1.22
			1999	\$0.10



District	Fund	Account	Description	Year	Period Revenue
DEXTER		FIRE PROTECTION DISTRICT			
	60-6020	DEXTER RFPD			
		60-6020-27101	Revenue	2021	\$318.33
				2020	\$971.97
				2019	\$36.76
				2018	\$62.04
				2017	(\$4.10)
				2016	\$4.51
				2015	\$1.90
				2014	\$1.91
				2013	\$1.64
				2012	\$1.25
				2011	\$0.71
				2010	\$0.31
				2009	\$0.57
				2008	\$0.49
				2007	\$0.18
				2006	\$0.28 \$0.22
				2005 2004	\$0.22 \$0.16
				2004	\$0.16 \$0.19
				2003	\$0.19
				2002	\$0.18 \$0.22
				2000	\$0.22
				1999	\$0.24
		60-6020-27102	Interest Revenue	2021	\$11.27
		00-0020-27 102	interest Revenue	2020	\$9.47
				2019	\$9.92
				2018	\$17.79
				2017	\$1.84
				2016	\$2.08
				2015	\$0.88
				2014	\$1.02
				2013	\$1.01
				2012	\$0.86
				2011	\$0.52
				2010	\$0.23
				2009	\$0.49
				2008	\$0.47
				2007	\$0.19
				2006	\$0.34
				2005	\$0.27
				2004	\$0.20
				2003	\$0.26
				2002	\$0.26
				2001	\$0.33
				2000	\$0.36
		60-6020-27103	Refund Interest Revenue	2022	(\$8.14)
				Fund Total:	\$1,451.93



Distric	t Total:	\$1,451.93
Totals by Year:	2022	(\$8.14)
	2021	\$329.60
	2020	\$981.44
	2019	\$46.68
	2018	\$79.83
	2017	(\$2.26)
	2016	\$6.59
	2015	\$2.78
	2014	\$2.93
	2013	\$2.65
	2012	\$2.11
	2011	\$1.23
	2010	\$0.54
	2009	\$1.06
	2008	\$0.96
	2007	\$0.37
	2006	\$0.62
	2005	\$0.49
	2004	\$0.36
	2003	\$0.45
	2002	\$0.44
	2001	\$0.55
	2000	\$0.60
	1999	\$0.05



District	Fund	Account	Description	Year	Period Revenue
EUGENI	E RURAL	FIRE PROTECTION DISTRICT 1			
	60-602	B EUGENE RFPD 1			
		60-6028-27101	Revenue	2021	\$337.75
				2020	\$1,051.69
				2019	\$39.92
				2018	\$67.92
				2017	(\$4.40)
				2016	\$4.87
				2015	\$2.02
				2014	\$2.00
				2013	\$1.60
				2012	\$1.06
				2011	\$0.42
				2010	\$0.16
				2009	\$0.36
				2008	\$0.31
				2007	\$0.14
				2006	\$0.35
				2005	\$0.27
				2004	\$0.13
				2003	\$0.23
				2002	\$0.25
				2001	\$0.29
				2000	\$0.31
				1999	\$0.06
		60-6028-27102	Interest Revenue	2021	\$11.91
				2020	\$10.22
				2019	\$10.80
				2018	\$19.48
				2017	\$1.97
				2016	\$2.25
				2015	\$0.94
				2014	\$1.07
				2013	\$0.98
				2012	\$0.73
				2011	\$0.31
				2010	\$0.14
				2009	\$0.34
				2008	\$0.34
				2007	\$0.15
				2006	\$0.41
				2005	\$0.34 \$0.16
				2004	\$0.16
				2003 2002	\$0.32 \$0.36
				2002	\$0.36 \$0.43
				2001	\$0.43 \$0.47
		60-6028-27103	Refund Interest Revenue	2000	(\$8.81)
		55 5525 Z1 100	ASIGNA INCIDENTATION	Fund Total:	\$1,563.02
				Fully Total:	φ1,505.0Z



Distric	t Total:	\$1,563.02
Totals by Year:	2022	(\$8.81)
	2021	\$349.66
	2020	\$1,061.91
	2019	\$50.72
	2018	\$87.40
	2017	(\$2.43)
	2016	\$7.12
	2015	\$2.96
	2014	\$3.07
	2013	\$2.58
	2012	\$1.79
	2011	\$0.73
	2010	\$0.30
	2009	\$0.70
	2008	\$0.65
	2007	\$0.29
	2006	\$0.76
	2005	\$0.61
	2004	\$0.29
	2003	\$0.55
	2002	\$0.61
	2001	\$0.72
	2000	\$0.78
	1999	\$0.06



District	Fund	Account	Description	Year	Period Revenue
GOSHE	N RURAL	FIRE PROTECTION DISTRICT			
	60-6032	2 GOSHEN RFPD			
		60-6032-27101	Revenue	2021	\$475.13
				2020	\$1,452.38
				2019	\$69.77
				2018	\$118.33
				2017	(\$7.76)
				2016	\$8.67
				2015	\$3.65
				2014	\$3.69
				2013	\$3.23
				2012	\$2.46
				2011	\$0.83
				2010	\$0.35
				2009	\$0.67
				2008	\$0.57
				2007	\$0.21
				2006	\$0.50
				2005	\$0.38
				2004	\$0.26
				2003	\$0.33
				2002	\$0.37
				2001	\$0.42
				2000	\$0.45
		00 0000 07400	latara d Davissa	1999	\$0.09
		60-6032-27102	Interest Revenue	2021	\$16.79
				2020	\$14.15
				2019 2018	\$18.85
				2016	\$33.93 \$3.47
				2017	\$4.00
				2015	\$4.00 \$1.69
				2013	\$1.97
				2013	\$1.94
				2012	\$1.68
				2012	\$0.60
				2010	\$0.29
				2009	\$0.59
				2008	\$0.55
				2007	\$0.22
				2006	\$0.55
				2005	\$0.45
				2004	\$0.33
				2003	\$0.44
				2002	\$0.51
				2001	\$0.62
				2000	\$0.66
		60-6032-27103	Refund Interest Revenue	2022	(\$14.10)
				Fund Total:	\$2,225.16



 District
 Fund
 Account
 Description
 Year
 Period Revenue

 District Total:
 \$2,225.16

 Totals by Year:
 2022
 (\$14.10)

 2021
 \$491.92

 2020
 \$1,466.53



District	Fund	Account	Description	Year	Period Revenue
HAZELD	ELL RUI	RAL FIRE PROTECTION DISTRICT			
	60-6034	4 HAZELDELL RFPD			
		60-6034-27101	Revenue	2021	\$141.89
				2020	\$432.09
				2019	\$16.33
				2018	\$27.73
				2017	(\$1.83)
				2016	\$2.02
				2015	\$0.83
				2014	\$0.55
				2013	\$0.72
				2012	\$0.56
				2011	\$0.25
				2010	\$0.10
				2009	\$0.19
				2008	\$0.16
				2007	\$0.06
				2006	\$0.16
				2005	\$0.12
				2004	\$0.09
				2003	\$0.09
		60-6034-27102	Interest Revenue	2021	\$5.00
				2020	\$4.20
				2019	\$4.41
				2018	\$7.97
				2017	\$0.82
				2016	\$0.93
				2015	\$0.39
				2014	\$0.31
				2013	\$0.45
				2012	\$0.37
				2011	\$0.19
				2010	\$0.08
				2009	\$0.18
				2008	\$0.17
				2007	\$0.07
				2006	\$0.17
				2005	\$0.14
				2004	\$0.11
				2003	\$0.12
		60-6034-27103	Refund Interest Revenue	2022	(\$3.63)
				Fund Total:	\$644.56



 District
 Fund
 Account
 Description
 Year
 Period Revenue

 District Total:
 \$644.56

 Totals by Year:
 2022
 (\$3.63)

 2021
 \$146.89

Distric	t Total:	\$644.56
Totals by Year:	2022	(\$3.63)
	2021	\$146.89
	2020	\$436.29
	2019	\$20.74
	2018	\$35.70
	2017	(\$1.01)
	2016	\$2.95
	2015	\$1.22
	2014	\$0.86
	2013	\$1.17
	2012	\$0.93
	2011	\$0.44
	2010	\$0.18
	2009	\$0.37
	2008	\$0.33
	2007	\$0.13
	2006	\$0.33
	2005	\$0.26
	2004	\$0.20
	2003	\$0.21



District	Fund	Account	Description	Year	Period Revenue
JUNCTIO	ON CITY	RURAL FIRE PROTECTION DIST			
	60-6036				
		60-6036-27101	Revenue	2021	\$1,218.12
				2020	\$3,653.65
				2019	\$140.25
				2018	\$232.44
				2017	(\$14.96)
				2016	\$16.38
				2015	\$6.97
				2014	\$8.66
				2013	\$7.56
				2012	\$5.94
				2011	\$1.78
				2010	\$0.72
				2009	\$1.43
				2008	\$1.23
				2007	\$0.51
				2006	\$1.19
				2005	\$0.99
				2004	\$0.40
				2003	\$0.51
				2002	\$0.55
				2001	\$0.35
				2000	\$0.39
				1999	\$0.08
		60-6036-27102	Interest Revenue	2021	\$43.07
				2020	\$35.61
				2019	\$37.93
				2018	\$66.64
				2017	\$6.70
				2016	\$7.53
				2015	\$3.25
				2014 2013	\$4.66 \$4.59
				2013	\$4.04
				2012	\$4.04 \$1.34
				2010	\$0.60
				2009	\$1.29
				2008	\$1.25
				2007	\$0.52
				2006	\$1.35
				2005	\$1.17
				2004	\$0.51
				2003	\$0.68
				2002	\$0.77
				2002	\$0.51
				2000	\$0.56
		60-6036-27103	Refund Interest Revenue	2022	(\$30.94)
				Fund Total:	\$5,478.77



District Fund Account Description Year Period Revenue

District Total: \$5,478.77

Distric	t Total:	\$5,478.77
Totals by Year:	2022	(\$30.94)
	2021	\$1,261.19
	2020	\$3,689.26
	2019	\$178.18
	2018	\$299.08
	2017	(\$8.26)
	2016	\$23.91
	2015	\$10.22
	2014	\$13.32
	2013	\$12.15
	2012	\$9.98
	2011	\$3.12
	2010	\$1.32
	2009	\$2.72
	2008	\$2.48
	2007	\$1.03
	2006	\$2.54
	2005	\$2.16
	2004	\$0.91
	2003	\$1.19
	2002	\$1.32
	2001	\$0.86
	2000	\$0.95
	1999	\$0.08



District	Fund	Account	Description	Year	Period Revenue
LAKE C	REEK RI	JRAL FIRE PROTECTION DIST			
	60-603				
		60-6039-27101	Revenue	2021	\$105.79
				2020	\$320.07
				2019	\$12.23
				2018	\$20.63
				2017	(\$1.41)
				2016	\$1.55
				2015	\$0.66
				2014	\$0.66
				2013	\$0.54
				2012	\$0.44
				2011	\$0.18
				2010	\$0.07
				2009	\$0.15
				2008	\$0.13
				2007	\$0.05
				2006	\$0.12 \$0.09
				2005 2004	\$0.09 \$0.06
				2004	\$0.08 \$0.08
				2003	\$0.08 \$0.09
				2002	\$0.09 \$0.10
				2000	\$0.10
				1999	\$0.02
		60-6039-27102	Interest Revenue	2021	\$3.76
		00-0033-27 102	merest revenue	2020	\$3.13
				2019	\$3.33
				2018	\$5.91
				2017	\$0.62
				2016	\$0.72
				2015	\$0.31
				2014	\$0.37
				2013	\$0.34
				2012	\$0.30
				2011	\$0.14
				2010	\$0.06
				2009	\$0.13
				2008	\$0.12
				2007	\$0.05
				2006	\$0.14
				2005	\$0.11
				2004	\$0.08
				2003	\$0.11
				2002	\$0.12
				2001	\$0.15
				2000	\$0.17
		60-6039-27103	Refund Interest Revenue	2022	(\$2.71)
				Fund Total:	\$479.88



Distric	t Total:	\$479.88
Totals by Year:	2022	(\$2.71)
	2021	\$109.55
	2020	\$323.20
	2019	\$15.56
	2018	\$26.54
	2017	(\$0.79)
	2016	\$2.27
	2015	\$0.97
	2014	\$1.03
	2013	\$0.88
	2012	\$0.74
	2011	\$0.32
	2010	\$0.13
	2009	\$0.28
	2008	\$0.25
	2007	\$0.10
	2006	\$0.26
	2005	\$0.20
	2004	\$0.14
	2003	\$0.19
	2002	\$0.21
	2001	\$0.25
	2000	\$0.29
	1999	\$0.02



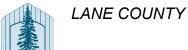
Run: 9/3/2022 5:46:55 PM

LANE COUNTY

Fund Revenue Distribution For Period From 08-01-2022 To 08-31-2022

District	Fund	Account	Description	Year	Period Revenue
LANE F	IRE AUTH	ORITY			
	60-6030	LANE COUNTY FIRE DISTRICT #1			
		60-6030-27101	Revenue	2016	\$33.64
				2015	\$14.09
				2014	\$14.29
				2013	\$12.34
				2012	\$9.31
				2011	\$4.14
				2010	\$1.71
				2009	\$3.22
				2008	\$2.79
				2007	\$1.01
				2006	\$2.50
				2005	\$1.90
				2004	\$1.30
				2003	\$1.61
				2002	\$1.73
				2001	\$1.96
				2000	\$2.15
				1999	\$0.42
		60-6030-27102	Interest Revenue	2016	\$15.48
				2015	\$6.57
				2014	\$7.72
				2013	\$7.52
				2012	\$6.36
				2011	\$3.09
				2010	\$1.42
				2009	\$2.89
				2008	\$2.73
				2007	\$1.06
				2006	\$2.80
				2005	\$2.26
				2004	\$1.64
				2003	\$2.15
				2002	\$2.43
				2001	\$2.90
				2000	\$3.17
	60-6040	LANE FIRE AUTHORITY		Fund Total:	\$182.30
	00-0040	60-6040-27101	Revenue	2021	\$22,265.94
		00-0040-27 10 1	Revenue	2020	\$12,596.41
				2019	\$482.57
				2018	\$820.14
				2017	(\$53.69)
				2016	\$24.93
				2015	\$10.33
				2014	\$9.73
				2013	\$8.56
				2012	\$6.39
				2012	\$2.79
				2010	\$1.18
				2009	\$2.29
				2008	\$1.92
				2000	ψ1.02

Page 1



District Fund	Account	Description	Year	Period Revenue
	60-6040-27101	Revenue	2007	\$0.71
			2006	\$1.76
			2005	\$1.38
			2004	\$0.94
			2003	\$1.19
			2002	\$1.29
			2001	\$1.48
			2000	\$1.62
			1999	\$0.32
	60-6040-27102	Interest Revenue	2021	\$149.00
			2020	\$122.75
			2019	\$130.45
			2018	\$235.13
			2017	\$24.06
			2016	\$11.45
			2015	\$4.82
			2014	\$5.24
			2013	\$5.22
			2012	\$4.38
			2011	\$2.10
			2010	\$0.98
			2009	\$2.06
			2008	\$1.88
			2007	\$0.75
			2006	\$1.98
			2005	\$1.65
			2004	\$1.19
			2003	\$1.59
			2002	\$1.82
			2001	\$2.20
			2000	\$2.41
	60-6040-27103	Refund Interest Revenue	2022	(\$106.59)
			Fund Total:	\$36,796.70



Distric	t Total:	\$36,979.00
Totals by Year:	2022	(\$106.59)
	2021	\$22,414.94
	2020	\$12,719.16
	2019	\$613.02
	2018	\$1,055.27
	2017	(\$29.63)
	2016	\$85.50
	2015	\$35.81
	2014	\$36.98
	2013	\$33.64
	2012	\$26.44
	2011	\$12.12
	2010	\$5.29
	2009	\$10.46
	2008	\$9.32
	2007	\$3.53
	2006	\$9.04
	2005	\$7.19
	2004	\$5.07
	2003	\$6.54
	2002	\$7.27
	2001	\$8.54
	2000	\$9.35
	1999	\$0.74



District	Fund	Account	Description	Year	Period Revenue
LORANI	E RURAL	FIRE PROTECTION DISTRICT			
	60-6042	2 LORANE RFPD			
		60-6042-27101	Revenue	2021	\$93.63
				2020	\$286.62
				2019	\$10.93
				2018	\$18.94
				2017	(\$1.23)
				2016	\$1.54
				2015	\$0.66
				2014	\$0.69
				2013	\$0.59
				2012	\$0.45
				2011	\$0.21
				2010	\$0.08
				2009	\$0.16
				2008	\$0.20
				2007	\$0.07
				2006	\$0.19
				2005	\$0.14
				2004	\$0.10
				2003	\$0.13
				2002	\$0.15
				2001	\$0.13
				2000	\$0.15
				1999	\$0.03
		60-6042-27102	Interest Revenue	2021	\$3.32
				2020	\$2.80
				2019	\$2.96
				2018	\$5.43
				2017	\$0.54
				2016	\$0.72
				2015	\$0.30
				2014	\$0.37
				2013	\$0.36
				2012	\$0.30
				2011	\$0.16
				2010	\$0.07
				2009	\$0.15
				2008	\$0.19
				2007	\$0.08
				2006	\$0.22
				2005	\$0.18
				2004	\$0.13
				2003	\$0.17
				2002	\$0.21
				2001	\$0.20
		00 0040 07400	Defined Interest December	2000	\$0.22
		60-6042-27103	Refund Interest Revenue	2022	(\$2.42)
				Fund Total:	\$431.22



District Fund Account Description Year **Period Revenue** \$431.22 **District Total:** 2022 (\$2.42) Totals by Year: 2021 \$96.95 2020 \$289.42 2019 \$13.89

2018

2017

2016

2015

2014

2013

2012

2011

2010

2009

2008

2007

2006

2005

2004

2003

2002

2001

2000

1999

\$24.37

(\$0.69)

\$2.26

\$0.96

\$1.06

\$0.95

\$0.75

\$0.37

\$0.15

\$0.31

\$0.39

\$0.15

\$0.41

\$0.32

\$0.23

\$0.30

\$0.36

\$0.33

\$0.37

\$0.03



District	Fund	Account	Description	Year	Period Revenue
LOWELI	L RURAL	FIRE PROTECTION DISTRICT			
	60-604	4 LOWELL RFPD			
		60-6044-27101	Revenue	2021	\$454.60
				2020	\$1,323.93
				2019	\$50.49
				2018	\$84.76
				2017	(\$5.52)
				2016	\$6.06
				2015	\$2.53
				2014	\$2.56
				2013	\$2.22
				2012	\$1.74
				2011	\$0.77
				2010	\$0.35
				2009	\$0.67
				2008	\$0.59
				2007	\$0.22
				2006	\$0.54
				2005	\$0.42
				2004	\$0.29
				2003	\$0.38
				2002	\$0.41
				2001	\$0.50
				2000	\$0.38
				1999	\$0.07
		60-6044-27102	Interest Revenue	2021	\$16.10
				2020	\$12.86
				2019	\$13.65
				2018	\$24.32
				2017	\$2.50
				2016	\$2.81
				2015	\$1.17
				2014	\$1.36
				2013	\$1.34
				2012	\$1.17
				2011	\$0.56
				2010	\$0.29
				2009	\$0.59
				2008	\$0.58
				2007	\$0.23
				2006	\$0.61
				2005	\$0.49
				2004	\$0.36
				2003	\$0.50
				2002	\$0.58
				2001	\$0.73
				2000	\$0.55
		60-6044-27103	Refund Interest Revenue	2022	(\$11.21)
				Fund Total:	\$2,001.10



Distric	t Total:	\$2,001.10
Totals by Year:	2022	(\$11.21)
	2021	\$470.70
	2020	\$1,336.79
	2019	\$64.14
	2018	\$109.08
	2017	(\$3.02)
	2016	\$8.87
	2015	\$3.70
	2014	\$3.92
	2013	\$3.56
	2012	\$2.91
	2011	\$1.33
	2010	\$0.64
	2009	\$1.26
	2008	\$1.17
	2007	\$0.45
	2006	\$1.15
	2005	\$0.91
	2004	\$0.65
	2003	\$0.88
	2002	\$0.99
	2001	\$1.23
	2000	\$0.93
	1999	\$0.07



District	Fund	Account	Description	Year	Period Revenue
MAPLET	TON FIRE	DEPARTMENT			
	60-6060	MAPLETON FIRE DISTRICT			
		60-6060-27101	Revenue	2021	\$77.69
				2020	\$240.13
				2019	\$9.28
				2018	\$16.06
				2017	(\$1.56)
				2016	\$1.74
				2015	\$0.72
				2014	\$0.71
				2013	\$0.63
				2012	\$0.49
				2011	\$0.21
				2010	\$0.09
				2009	\$0.17
				2008	\$0.15
				2007	\$0.06
				2006	\$0.09
				2005	\$0.07 \$0.05
				2004 2003	\$0.05
				2003	\$0.06 \$0.07
				2002	\$0.07
				2000	\$0.08 \$0.09
				1999	\$0.09
		60-6060-27102	Interest Revenue	2021	\$2.75
		00-0000-27 102	interest revenue	2020	\$2.73
				2019	\$2.50
				2018	\$4.61
				2017	\$0.69
				2016	\$0.82
				2015	\$0.34
				2014	\$0.39
				2013	\$0.39
				2012	\$0.33
				2011	\$0.16
				2010	\$0.07
				2009	\$0.15
				2008	\$0.16
				2007	\$0.06
				2006	\$0.10
				2005	\$0.09
				2004	\$0.07
				2003	\$0.09
				2002	\$0.10
				2001	\$0.12
				2000	\$0.14
		60-6060-27103	Refund Interest Revenue	2022	(\$2.03)
				Fund Total:	\$361.54



Distric	t Total:	\$361.54
Totals by Year:	2022	(\$2.03)
	2021	\$80.44
	2020	\$242.47
	2019	\$11.78
	2018	\$20.67
	2017	(\$0.87)
	2016	\$2.56
	2015	\$1.06
	2014	\$1.10
	2013	\$1.02
	2012	\$0.82
	2011	\$0.37
	2010	\$0.16
	2009	\$0.32
	2008	\$0.31
	2007	\$0.12
	2006	\$0.19
	2005	\$0.16
	2004	\$0.12
	2003	\$0.15
	2002	\$0.17
	2001	\$0.20
	2000	\$0.23
	1999	\$0.02



District	Fund	Account	Description	Year	Period Revenue
MCKEN	ZIE RURA	AL FIRE PROTECTION DISTRICT			
	60-6072	MCKENZIE RFPD			
		60-6072-27101	Revenue	2021	\$1,273.05
					\$4,274.56
				2019	\$151.82
				2018	\$258.42
					(\$16.84)
					\$18.73
					\$7.84
					\$7.97
					\$6.95
					\$5.29
					\$2.35
					\$0.96
					\$2.01
					\$1.76
					\$0.65
					\$1.60
					\$1.24
					\$0.86
					\$1.07
					\$1.17
					\$1.31
					\$1.42
					\$0.20
		60-6072-27102	Interest Revenue		\$45.00
					\$41.66
					\$41.02
					\$74.07
					\$7.55
					\$8.61
					\$3.67
					\$4.29
					\$4.23
					\$3.60
					\$1.74
					\$0.78
					\$1.81
					\$1.71
					\$0.68
					\$1.78
					\$1.47
					\$1.08
					\$1.43
					\$1.65
					\$1.94
		00 0070 07400	B (111 1 1 B		\$2.10
		60-6072-27103	Refund Interest Revenue	_	(\$34.11)
				Fund Total:	\$6,222.15



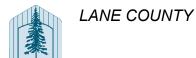
Distric	t Total:	\$6,222.15
Totals by Year:	2022	(\$34.11)
	2021	\$1,318.05
	2020	\$4,316.22
	2019	\$192.84
	2018	\$332.49
	2017	(\$9.29)
	2016	\$27.34
	2015	\$11.51
	2014	\$12.26
	2013	\$11.18
	2012	\$8.89
	2011	\$4.09
	2010	\$1.74
	2009	\$3.82
	2008	\$3.47
	2007	\$1.33
	2006	\$3.38
	2005	\$2.71
	2004	\$1.94
	2003	\$2.50
	2002	\$2.82
	2001	\$3.25
	2000	\$3.52
	1999	\$0.20



District	Fund	Account	Description	Year	Period Revenue
MOHAW	/K VALLE	Y RURAL FIRE PROTECTION DIST			
	60-6045	MOHAWK VALLEY RFPD			
		60-6045-27101	Revenue	2021	\$703.89
				2021 2020 2019 2018 2017 2016 2015 2014 2013 2012 2011 2010 2009 2008 2007 2006 2005 2001 2000 1999 2021 2020 2019 2018 2017 2016 2015 2014 2013 2012 2011 2010 2009 2019 2018 2017 2016 2015 2014 2013 2012 2011 2010 2009 2008 2007 2016 2015 2014 2013 2012 2011 2010 2009 2008 2007 2006 2005 2004 2003 2002 2001	\$2,147.02
				2019	\$82.22
				2018	\$138.48
					(\$7.44)
					\$8.14
					\$3.40
					\$3.45
					\$2.95
					\$2.25
					\$0.99
					\$0.41
					\$0.76
					\$0.84
					\$0.31
					\$0.78
					\$0.62
					\$0.42
					\$0.54
					\$0.60
					\$0.74
					\$0.79
		00 0045 07400	Internat Devenue		\$0.16
		60-6045-27102	Interest Revenue		\$24.86
					\$20.92
					\$22.21 \$39.70
					\$3.33
					\$3.75
					\$3.75 \$1.58
					\$1.84
					\$1.78
					\$1.54
					\$0.75
					\$0.34
					\$0.67
					\$0.81
					\$0.32
					\$0.87
					\$0.73
					\$0.53
					\$0.72
					\$0.84
					\$1.09
					\$1.16
		60-6045-27103	Refund Interest Revenue		(\$18.11)
				Fund Total:	\$3,204.55



Distric	t Total:	\$3,204.55
Totals by Year:	2022	(\$18.11)
	2021	\$728.75
	2020	\$2,167.94
	2019	\$104.43
	2018	\$178.18
	2017	(\$4.11)
	2016	\$11.89
	2015	\$4.98
	2014	\$5.29
	2013	\$4.73
	2012	\$3.79
	2011	\$1.74
	2010	\$0.75
	2009	\$1.43
	2008	\$1.65
	2007	\$0.63
	2006	\$1.65
	2005	\$1.35
	2004	\$0.95
	2003	\$1.26
	2002	\$1.44
	2001	\$1.83
	2000	\$1.95
	1999	\$0.16



District	Fund	Account	Description	Year	Period Revenue
MONRO	E RURAL	FIRE PROTECTION DISTRICT 5J			
	60-6046	MONROE RFPD			
		60-6046-27101	Revenue	2021	\$25.82
				2021 2020 2019 2018 2017 2016 2015 2014 2013 2012 2011 2010 2009 2008 2007 2006 2005 2001 2000 1999 2021 2020 2019 2018 2017 2016 2015 2014 2013 2012 2011 2010 2009 2019 2018 2017 2016 2015 2014 2013 2012 2011 2010 2009 2008 2007 2016 2015 2014 2013 2012 2011 2010 2009 2008 2007 2006 2005 2004 2003 2002 2001	\$77.30
				2019	\$3.07
					\$5.49
					(\$0.35)
					\$0.40
					\$0.17
					\$0.17
					\$0.14
					\$0.10
					\$0.05
					\$0.02
					\$0.04
					\$0.04
					\$0.01
					\$0.03
					\$0.03
					\$0.02
					\$0.03
					\$0.03
					\$0.04
					\$0.04
		00 0040 07400	Interest Davis		\$0.01
		60-6046-27102	Interest Revenue		\$0.91
					\$0.74
					\$0.85
					\$1.58 \$0.17
					\$0.17 \$0.18
					\$0.08
					\$0.09
					\$0.09
					\$0.07
					\$0.04
					\$0.02
					\$0.03
					\$0.04
					\$0.01
					\$0.04
					\$0.03
					\$0.02
					\$0.04
					\$0.05
					\$0.05
					\$0.06
		60-6046-27103	Refund Interest Revenue		(\$0.66)
				Fund Total:	\$117.23



 District
 Fund
 Account
 Description
 Year
 Period Revenue

 District Total:
 \$117.23

 Totals by Year:
 2022 2021
 (\$0.66) \$26.73

Distric	t Total:	\$117.23
Totals by Year:	2022	(\$0.66)
	2021	\$26.73
	2020	\$78.04
	2019	\$3.92
	2018	\$7.07
	2017	(\$0.18)
	2016	\$0.58
	2015	\$0.25
	2014	\$0.26
	2013	\$0.23
	2012	\$0.17
	2011	\$0.09
	2010	\$0.04
	2009	\$0.07
	2008	\$0.08
	2007	\$0.02
	2006	\$0.07
	2005	\$0.06
	2004	\$0.04
	2003	\$0.07
	2002	\$0.08
	2001	\$0.09
	2000	\$0.10
	1999	\$0.01



District	Fund	Account	Description	Year	Period Revenue
OREGON	I DEPT. (OF FORESTRY			
	55-0000	OREGON DEPT. OF FORESTRY			
		55-0000-27101	Revenue	2021	\$248.52
				2020	\$757.94
				2019	\$28.34
				2018	\$50.37
				2017	(\$2.63)
				2016	\$2.91
				2015	\$1.23
				2014	\$1.31
				2013	\$1.26
				2012	\$0.97
				2011	\$0.40
				2010	\$0.15
				2009	\$0.31
				2008	\$0.31
				2007	\$0.10
				2006	\$0.26
				2005	\$0.20
				2004	\$0.13
				2003	\$0.17
				2002	\$0.18
				2001	\$0.21
				2000	\$0.20
				1999	\$0.05
		55-0000-27102	Interest Revenue	2021	\$8.80
				2020	\$7.38
				2019	\$7.65
				2018	\$14.39
				2017	\$1.16
				2016	\$1.35
				2015	\$0.58
				2014	\$0.71
				2013	\$0.76
				2012	\$0.67
				2011	\$0.30
				2010	\$0.13
				2009	\$0.29
				2008	\$0.31
				2007	\$0.11
				2006	\$0.30
				2005	\$0.24
				2004	\$0.17
				2003	\$0.23
				2002	\$0.25
				2001	\$0.31
				2000	\$0.30
		55-0000-27103	Refund Interest Revenue	2022	(\$6.31)
	FF 655:	ODEOON DEDT		Fund Total:	\$1,132.97
	55-0001	OREGON DEPT. OF FORESTRY 55-0001-27101	Revenue	2021	\$267.56
				2020	\$881.93
				2019	\$34.71
				2010	ψ0π.11



District Fu	nd Account	Description	Year	Period Revenue
	55-0001-27101	Revenue	2018	\$60.92
			2017	(\$2.72
			2016	\$3.0
			2015	\$1.3
			2014	\$1.3
			2013	\$1.20
			2012	\$0.9
			2011	\$0.43
			2010	\$0.17
			2009	\$0.34
			2008	\$0.49
			2007	\$0.09
			2006	\$0.24
			2005	\$0.20
			2004	\$0.14
			2003	\$0.19
			2002	\$0.18
			2002	\$0.2
			1999	\$0.05
	55-0001-27102	Interest Devenue		
	55-0001-27102	Interest Revenue	2021	\$9.48
			2020	\$8.6
			2019	\$9.38
			2018	\$17.46
			2017	\$1.19
			2016	\$1.4
			2015	\$0.63
			2014	\$0.75
			2013	\$0.76
			2012	\$0.67
			2011	\$0.32
			2010	\$0.15
			2009	\$0.32
			2008	\$0.39
			2007	\$0.10
			2006	\$0.28
			2005	\$0.24
			2004	\$0.18
			2003	\$0.25
			2002	\$0.26
			2001	\$0.32
	55-0001-27103	Refund Interest Revenue	2022	(\$7.49
			Fund Total:	\$1,298.78
55-	-0002 OREGON DEPT. OF FORESTRY	_		
	55-0002-27101	Revenue	2021	\$425.01
			2020	\$1,243.81
			2019	\$48.32
			2018	\$73.58
			2017	(\$5.40
			2016	\$5.9
			2015	\$2.4
			2014	\$2.60
			2013	\$2.30
			2012	\$1.7
			2011	\$0.75



District Fu	und Account	Description	Year	Period Revenue
	55-0002-27101	Revenue	2010	\$0.31
			2009	\$0.62
			2008	\$0.59
			2007	\$0.19
			2006	\$0.50
			2005	\$0.38
			2004	\$0.27
			2003	\$0.35
			2002	\$0.38
			2001	\$0.45
			2000	\$0.47
			1999	\$0.10
	55-0002-27102	Interest Revenue	2021	\$15.03
			2020	\$12.12
			2019	\$13.08
			2018	\$21.07
			2017	\$2.43
			2016	\$2.71
			2015	\$1.15
			2014	\$1.38
			2013	\$1.39
			2012	\$1.15
			2011	\$0.54
			2010	\$0.24
			2009	\$0.54
			2008	\$0.55
			2007	\$0.20
			2006	\$0.55
			2005	\$0.45
			2004	\$0.34
			2003	\$0.46
			2002	\$0.53
			2001	\$0.66
	55-0002-27103	Refund Interest Revenue	2000 2022	\$0.70 (\$10.64)
	55-0002-27103	Returna interest Revenue		
55	5-0003 OREGON DEPT. OF	FORESTRY	Fund Total:	\$1,872.30
•	55-0003-27101	Revenue	2021	\$509.68
			2020	\$1,605.20
			2019	\$62.86
			2018	\$97.56
			2017	(\$6.66)
			2016	\$7.59
			2015	\$3.13
			2014	\$3.20
			2013	\$2.84
			2012	\$2.21
			2011	\$0.98
			2010	\$0.42
			2009	\$0.80
			2008	\$1.06
			2007	\$0.22
			2006	\$0.56
			2005	\$0.43



District Fund	Account	Description	Year	Period Revenue
	55-0003-27101	Revenue	2004	\$0.31
			2003	\$0.39
			2002	\$0.41
			2001	\$0.49
			1999	\$0.11
	55-0003-27102	Interest Revenue	2021	\$18.03
			2020	\$15.63
			2019	\$16.99
			2018	\$27.96
			2017	\$2.97
			2016	\$3.48
			2015	\$1.46
			2014	\$1.71
			2013	\$1.72
			2012	\$1.52
			2011	\$0.74
			2010	\$0.35
			2009	\$0.72
			2008	\$0.88
			2007	\$0.22
			2006	\$0.62
			2005	\$0.52
			2004	\$0.39
			2003	\$0.52
			2002	\$0.58
			2001	\$0.72
	55-0003-27103	Refund Interest Revenue	2022	(\$13.67)
			Fund Total:	\$2,377.85



 District
 Fund
 Account
 Description
 Year
 Period Revenue

 District Total:
 \$6,681.90

 Totals by Year: 2022 (\$38.11)

	-	
Distric	t Total:	\$6,681.90
Totals by Year:	2022	(\$38.11)
	2021	\$1,502.11
	2020	\$4,532.62
	2019	\$221.33
	2018	\$363.31
	2017	(\$9.66)
	2016	\$28.42
	2015	\$11.97
	2014	\$13.04
	2013	\$12.29
	2012	\$9.87
	2011	\$4.46
	2010	\$1.92
	2009	\$3.94
	2008	\$4.58
	2007	\$1.23
	2006	\$3.31
	2005	\$2.66
	2004	\$1.93
	2003	\$2.56
	2002	\$2.77
	2001	\$3.37
	2000	\$1.67
	1999	\$0.31



District	Fund	Account	Description	Year	Period Revenue
PLEASA	NT HILL	RURAL FIRE PROTECTION DIST			
	60-604	8 PLEASANT HILL RFPD			
		60-6048-27101	Revenue	2021	\$354.89
				2020	\$1,084.61
				2019	\$40.99
				2018	\$69.47
				2017	(\$4.64)
				2016	\$5.09
				2015	\$2.12
				2014	\$2.13
				2013	\$1.87
				2012	\$1.40
				2011	\$0.60
				2010	\$0.24
				2009	\$0.45
				2008	\$0.39
				2007	\$0.14
				2006	\$0.36
				2005	\$0.28
				2004	\$0.19
				2003	\$0.24
				2002	\$0.27
				2001	\$0.33
				2000	\$0.35
				1999	\$0.07
		60-6048-27102	Interest Revenue	2021	\$12.55
				2020	\$10.56
				2019	\$11.11
				2018	\$19.92
				2017	\$2.07
				2016	\$2.35
				2015	\$1.00
				2014	\$1.15
				2013	\$1.13
				2012	\$0.96
				2011	\$0.45
				2010	\$0.20
				2009	\$0.42
				2008	\$0.40
				2007	\$0.15
				2006	\$0.41
				2005	\$0.34
				2004	\$0.25
				2003	\$0.33
				2002	\$0.38
				2001	\$0.49
				2000	\$0.51
		60-6048-27103	Refund Interest Revenue	2022	(\$9.07)
				Fund Total:	\$1,619.90



Distric	t Total:	\$1,619.90
Totals by Year:	2022	(\$9.07)
	2021	\$367.44
	2020	\$1,095.17
	2019	\$52.10
	2018	\$89.39
	2017	(\$2.57)
	2016	\$7.44
	2015	\$3.12
	2014	\$3.28
	2013	\$3.00
	2012	\$2.36
	2011	\$1.05
	2010	\$0.44
	2009	\$0.87
	2008	\$0.79
	2007	\$0.29
	2006	\$0.77
	2005	\$0.62
	2004	\$0.44
	2003	\$0.57
	2002	\$0.65
	2001	\$0.82
	2000	\$0.86
	1999	\$0.07



District	Fund	Account	Description	Year	Period Revenue
SANTA	CLARA R	URAL FIRE PROTECTION DIST			
	60-6052	SANTA CLARA RFPD			
		60-6052-27101	Revenue	2021	\$920.73
				2020	\$2,840.86
				2019	\$109.00
				2018	\$185.62
				2017	(\$12.16)
				2016	\$13.52
				2015	\$5.67
				2014	\$4.06
				2013	\$5.61
				2012	\$4.22
				2011	\$1.86
				2010	\$0.76
				2009	\$1.44
				2008	\$0.81
				2007	\$0.30
				2006	\$0.77
				2005	\$0.61
				2004	\$0.43
				2003	\$0.55
				2002	\$0.59
				2001	\$0.69
				2000	\$0.77
		00 0050 07400	latara d Danasa	1999	\$0.16
		60-6052-27102	Interest Revenue	2021	\$32.56
				2020	\$27.66
				2019	\$29.47
				2018 2017	\$53.22 \$5.45
				2017	\$6.23
				2015	\$2.66
				2013	\$2.17
				2013	\$3.43
				2012	\$2.88
				2012	\$1.39
				2010	\$0.64
				2009	\$1.30
				2008	\$0.78
				2007	\$0.32
				2006	\$0.85
				2005	\$0.72
				2004	\$0.54
				2003	\$0.73
				2002	\$0.84
				2001	\$1.02
				2000	\$1.14
		60-6052-27103	Refund Interest Revenue	2022	(\$23.97)
				Fund Total:	\$4,238.90



District Fund Account Description Year Period Revenue

District Total: \$4,238.90

Distric	t Total:	\$4,238.90
Totals by Year:	2022	(\$23.97)
	2021	\$953.29
	2020	\$2,868.52
	2019	\$138.47
	2018	\$238.84
	2017	(\$6.71)
	2016	\$19.75
	2015	\$8.33
	2014	\$6.23
	2013	\$9.04
	2012	\$7.10
	2011	\$3.25
	2010	\$1.40
	2009	\$2.74
	2008	\$1.59
	2007	\$0.62
	2006	\$1.62
	2005	\$1.33
	2004	\$0.97
	2003	\$1.28
	2002	\$1.43
	2001	\$1.71
	2000	\$1.91
	1999	\$0.16



District	Fund	Account	Description	Year	Period Revenue
SIUSLA	W VALLE	Y FIRE & RESCUE			
	60-6056	S SIUSLAW VALLEY FIRE & RESCUE			
		60-6056-27101	Revenue	2021	\$2,376.95
				2020	\$7,217.66
				2019	\$275.81
				2018	\$344.32
				2017	(\$22.30)
				2016	\$24.78
				2015	\$10.43
				2014	\$10.65
				2013	\$7.70
				2012	\$5.58
				2011	\$2.46
				2010	\$0.80
				2009	\$1.51
				2008	\$1.36
				2007	\$0.50
				2006	\$1.22
				2005	\$0.93
				2004	\$0.64
				2003	\$0.79
				2002	\$0.85
				2001	\$0.97
				2000	\$1.07
		00 0050 07400	Interest Devenue	1999	\$0.21
		60-6056-27102	Interest Revenue	2021	\$84.03
				2020	\$70.32
				2019	\$74.52 \$98.70
				2018 2017	\$90.70 \$9.99
				2017	\$9.99 \$11.40
				2015	\$11.40 \$4.87
				2013	\$5.75
				2013	\$4.68
				2012	\$3.79
				2011	\$1.83
				2010	\$0.67
				2009	\$1.38
				2008	\$1.33
				2007	\$0.52
				2006	\$1.37
				2005	\$1.11
				2004	\$0.81
				2003	\$1.06
				2002	\$1.20
				2001	\$1.44
				2000	\$1.58
		60-6056-27103	Refund Interest Revenue	2022	(\$60.87)
				Fund Total:	\$10,586.37



Distric	t Total:	\$10,586.37
Totals by Year:	2022	(\$60.87)
	2021	\$2,460.98
	2020	\$7,287.98
	2019	\$350.33
	2018	\$443.02
	2017	(\$12.31)
	2016	\$36.18
	2015	\$15.30
	2014	\$16.40
	2013	\$12.38
	2012	\$9.37
	2011	\$4.29
	2010	\$1.47
	2009	\$2.89
	2008	\$2.69
	2007	\$1.02
	2006	\$2.59
	2005	\$2.04
	2004	\$1.45
	2003	\$1.85
	2002	\$2.05
	2001	\$2.41
	2000	\$2.65
	1999	\$0.21



District	Fund	Account	Description	Year	Period Revenue
SOUTH	LANE CO	DUNTY FIRE & RESCU	JE		
	60-606	SOUTH LANE COL	UNTY FIRE & RESCUE		
		60-6065-27101	Revenue	2021	\$2,707.17
				2020	\$9,738.51
				2019	\$370.50
				2018	\$634.84
				2017	(\$41.55)
				2016	\$45.86
				2015	\$15.90
				2014	\$15.87
				2013	\$13.81
				2012	\$7.43
				2011	\$3.27
				2010	\$1.34
				2009	\$2.55
				2008	\$2.19
				2007	\$0.80
				2006	\$1.96
				2005	\$1.52
				2004	\$1.02
				2003	\$1.23
		60-6065-27102	Interest Revenue	2021	\$95.69
				2020	\$94.85
				2019	\$100.13
				2018	\$182.02
				2017	\$18.63
				2016	\$21.10
				2015	\$7.44
				2014	\$8.55
				2013	\$8.40
				2012	\$5.08
				2011	\$2.44
				2010	\$1.11
				2009	\$2.30
				2008	\$2.14
				2007	\$0.84
				2006	\$2.20
				2005	\$1.81
				2004	\$1.30
				2003	\$1.65
		60-6065-27103	Refund Interest Revenue	2022	(\$80.32)
				Fund Total:	\$14,001.58



District Fund Period Revenue Account Description Year \$14,001.58 **District Total:** 2022 (\$80.32) Totals by Year: 2021 \$2,802.86 2020 \$9,833.36 2019 \$470.63 2018 \$816.86 2017 (\$22.92) 2016 \$66.96 2015 \$23.34 2014 \$24.42 2013 \$22.21 2012 \$12.51 2011 \$5.71

2010

2009

2008

2007

2006

2005

2004

2003

\$2.45

\$4.85

\$4.33

\$1.64

\$4.16

\$3.33

\$2.32

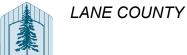
\$2.88



Run: 9/3/2022 5:46:55 PM

LANE COUNTY

District	Fund	Account	Description	Year	Period Revenue
SOUTHE	RN LAN	E COUNTY FIRE PROTECT	ION DIS		
	60-6064	SOUTHERN LANE COU	NTY FIRE PROTECTION DISTRICT		
		60-6064-27101	Revenue	2002	\$0.50
				2001	\$0.58
				2000	\$0.65
				1999	\$0.13
		60-6064-27102	Interest Revenue	2002	\$0.70
				2001	\$0.85
				2000	\$0.96
				Fund Total:	\$4.37
				District Total:	\$4.37
				Totals by Year: 2002	\$1.20
				2001	\$1.43
				2000	\$1.61
				1999	\$0.13



Fund Revenue Distribution For Period

From 08-01-2022 To 08-31-2022

District	Fund	Account	Description	Year	Period Revenue
SWISSH	IOME DE	ADWOOD RURAL FIRE PROTECTION			
	60-6068				
		60-6068-27101	Revenue	2021	\$67.07
				2020	\$205.52
				2019	\$7.88
				2018	\$10.42
				2017	(\$0.70)
				2016	\$0.78
				2015	\$0.31
				2014	\$0.32
				2013	\$0.28
				2012	\$0.22
				2011	\$0.10
				2010	\$0.04 \$0.08
				2009 2008	\$0.08 \$0.07
				2007	\$0.07 \$0.03
				2007	\$0.06
				2005	\$0.05
				2004	\$0.04
				2003	\$0.05
				2002	\$0.05
				2001	\$0.06
				2000	\$0.06
				1999	\$0.01
		60-6068-27102	Interest Revenue	2021	\$2.38
				2020	\$2.02
				2019	\$2.13
				2018	\$2.97
				2017	\$0.31
				2016	\$0.34
				2015	\$0.15
				2014	\$0.17
				2013	\$0.17
				2012	\$0.16
				2011	\$0.07
				2010	\$0.03
				2009	\$0.07
				2008	\$0.06
				2007	\$0.03
				2006	\$0.08
				2005	\$0.06
				2004	\$0.05
				2003	\$0.06
				2002	\$0.07
				2001	\$0.09
		60 6069 27102	Refund Interest Revenue	2000	\$0.10 (\$1.74)
		60-6068-27103	Meight interest Meveline	2022	(\$1.74)
				Fund Total:	\$302.63



 District
 Fund
 Account
 Description
 Year
 Period Revenue

 District Total:
 \$302.63

 Totals by Year:
 2022
 (\$1.74)

 2021
 \$69.45

Distric	t Total:	\$302.63
Totals by Year:	2022	(\$1.74)
	2021	\$69.45
	2020	\$207.54
	2019	\$10.01
	2018	\$13.39
	2017	(\$0.39)
	2016	\$1.12
	2015	\$0.46
	2014	\$0.49
	2013	\$0.45
	2012	\$0.38
	2011	\$0.17
	2010	\$0.07
	2009	\$0.15
	2008	\$0.13
	2007	\$0.06
	2006	\$0.14
	2005	\$0.11
	2004	\$0.09
	2003	\$0.11
	2002	\$0.12
	2001	\$0.15
	2000	\$0.16
	1999	\$0.01



District	Fund	Account	Description	Year	Period Revenue
UPPER	MCKENZ	IE RURAL FIRE PROTECTION DIS			
	60-607	UPPER MCKENZIE RFPD			
		60-6075-27101	Revenue	2021	\$184.47
				2020	\$660.90
				2019	\$24.56
				2018	\$41.61
				2017	(\$2.80)
				2016	\$3.11
				2015	\$1.30
				2014	\$1.34
				2013	\$1.17
				2012	\$0.62
				2011	\$0.27
				2010	\$0.09
				2009	\$0.18
				2008	\$0.15
				2007	\$0.06
				2006	\$0.08
				2005	\$0.10
				2004	\$0.07
				2003	\$0.09
				2002	\$0.10
				2001	\$0.11
				2000	\$0.13
				1999	\$0.02
		60-6075-27102	Interest Revenue	2021	\$6.52
				2020	\$6.43
				2019	\$6.62
				2018	\$11.94
				2017	\$1.24
				2016	\$1.41
				2015	\$0.60
				2014	\$0.73
				2013	\$0.71
				2012	\$0.41
				2011	\$0.20
				2010	\$0.08
				2009	\$0.15
				2008	\$0.15
				2007	\$0.06
				2006	\$0.09
				2005	\$0.13
				2004	\$0.09
				2003	\$0.12
				2002	\$0.14
				2001	\$0.17
				2000	\$0.18
		60-6075-27103	Refund Interest Revenue	2022	(\$5.38)
				Fund Total:	\$950.52



Distric	t Total:	\$950.52
Totals by Year:	2022	(\$5.38)
	2021	\$190.99
	2020	\$667.33
	2019	\$31.18
	2018	\$53.55
	2017	(\$1.56)
	2016	\$4.52
	2015	\$1.90
	2014	\$2.07
	2013	\$1.88
	2012	\$1.03
	2011	\$0.47
	2010	\$0.17
	2009	\$0.33
	2008	\$0.30
	2007	\$0.12
	2006	\$0.17
	2005	\$0.23
	2004	\$0.16
	2003	\$0.21
	2002	\$0.24
	2001	\$0.28
	2000	\$0.31
	1999	\$0.02



District	Fund	Account	Description	Year	Period Revenue
WILLAK	ENZIE RI	JRAL FIRE PROTECTION DIST			
	60-6080	WILLAKENZIE RFPD			
		60-6080-27101	Revenue	2021	\$490.53
				2020	\$1,551.04
				2019	\$59.45
				2018	\$101.06
				2017	(\$6.60)
				2016	\$7.33
				2015	\$3.10
				2014	\$3.21
				2013	\$2.92
				2012	\$2.25
				2011	\$0.98
				2010	\$0.42
				2009	\$0.80
				2008	\$0.68
				2007	\$0.25
				2006	\$0.63
				2005	\$0.50
				2004	\$0.36
				2003	\$0.47
				2002	\$0.45
				2001	\$0.52
				2000	\$0.43
				1999	\$0.08
		60-6080-27102	Interest Revenue	2021	\$17.32
				2020	\$15.06
				2019	\$16.06
				2018	\$29.00
				2017	\$2.96
				2016	\$3.38
				2015	\$1.45
				2014	\$1.71
				2013	\$1.77
				2012	\$1.54
				2011	\$0.74
				2010	\$0.35
				2009	\$0.70
				2008	\$0.66
				2007	\$0.26
				2006	\$0.70
				2005	\$0.59
				2004	\$0.45
				2003	\$0.63
				2002	\$0.62
				2001	\$0.77
				2000	\$0.63
		60-6080-27103	Refund Interest Revenue	2022	(\$13.04)
				Fund Total:	\$2,305.17




Distric	t Total:	\$2,305.17
Totals by Year:	2022	(\$13.04)
	2021	\$507.85
	2020	\$1,566.10
	2019	\$75.51
	2018	\$130.06
	2017	(\$3.64)
	2016	\$10.71
	2015	\$4.55
	2014	\$4.92
	2013	\$4.69
	2012	\$3.79
	2011	\$1.72
	2010	\$0.77
	2009	\$1.50
	2008	\$1.34
	2007	\$0.51
	2006	\$1.33
	2005	\$1.09
	2004	\$0.81
	2003	\$1.10
	2002	\$1.07
	2001	\$1.29
	2000	\$1.06
	1999	\$0.08



District	Fund	Account	Description	Year	Period Revenue
ZUMWA	LT RURA	AL FIRE PROTECTION DISTRICT			
	60-6084	ZUMWALT RFPD			
		60-6084-27101	Revenue	2021	\$281.68
				2020	\$847.35
				2019	\$32.59
				2018	\$56.76
				2017	(\$3.69)
				2016	\$4.21
				2015	\$1.68
				2014	\$1.68
				2013	\$1.46
				2012	\$1.08
				2011	\$0.47
				2010	\$0.19
				2009	\$0.37
				2008	\$0.33
				2007	\$0.12
				2006	\$0.30
				2005	\$0.24
				2004	\$0.17
				2003	\$0.22
				2002	\$0.23
				2001	\$0.27
				2000	\$0.27
				1999	\$0.05
		60-6084-27102	Interest Revenue	2021	\$9.95
				2020	\$8.27
				2019	\$8.80
				2018	\$16.28
				2017	\$1.64
				2016	\$1.93
				2015	\$0.79
				2014	\$0.89
				2013	\$0.88
				2012	\$0.75
				2011	\$0.35
				2010	\$0.16
				2009	\$0.34
				2008	\$0.32
				2007	\$0.13
				2006	\$0.36
				2005	\$0.30
				2004	\$0.22
				2003	\$0.30
				2002	\$0.34
				2001	\$0.41
				2000	\$0.41
		60-6084-27103	Refund Interest Revenue	2022	(\$7.17)
				Fund Total:	\$1,274.68



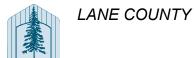
District Total:		\$1,274.68
Totals by Year:	2022	(\$7.17)
	2021	\$291.63
	2020	\$855.62
	2019	\$41.39
	2018	\$73.04
	2017	(\$2.05)
	2016	\$6.14
	2015	\$2.47
	2014	\$2.57
	2013	\$2.34
	2012	\$1.83
	2011	\$0.82
	2010	\$0.35
	2009	\$0.71
	2008	\$0.65
	2007	\$0.25
	2006	\$0.66
	2005	\$0.54
	2004	\$0.39
	2003	\$0.52
	2002	\$0.57
	2001	\$0.68
	2000	\$0.68
	1999	\$0.05



District	Fund	Account	Description	Year	Period Revenue
FERN R	IDGE LIE	BRARY DISTRICT			
	69-692	FERN RIDGE LIBRARY DISTRICT			
		69-6925-27101	Revenue	2021	\$617.14
				2020	\$1,867.69
				2019	\$70.97
				2018	\$119.80
				2017	(\$7.86)
				2016	\$7.40
				2015	\$3.06
				2014	\$3.06
				2013	\$2.54
				2012	\$1.99
				2011	\$0.90
				2010	\$0.39
				2009	\$0.72
				2008	\$0.63
				2007	\$0.23
				2006	\$0.56
				2005	\$0.42
				2004	\$0.16
				2003	\$0.20
				2002	\$0.33
				2001	\$0.38
				2000	\$0.42
				1999	\$0.08
		69-6925-27102	Interest Revenue	2021	\$21.82
				2020	\$18.21
				2019	\$19.18
				2018	\$34.35
				2017	\$3.52
				2016	\$3.40
				2015	\$1.41
				2014	\$1.64
				2013	\$1.53
				2012	\$1.35
				2011	\$0.68
				2010	\$0.32
				2009	\$0.64
				2008	\$0.60
				2007	\$0.23
				2006	\$0.61
				2005	\$0.49
				2004	\$0.21
				2003	\$0.28
				2002	\$0.46
				2001	\$0.56
				2000	\$0.61
		69-6925-27103	Refund Interest Revenue	2022	(\$15.70)
				Fund Total:	\$2,787.61



District Total:		\$2,787.61
Totals by Year:	2022	(\$15.70)
	2021	\$638.96
	2020	\$1,885.90
	2019	\$90.15
	2018	\$154.15
	2017	(\$4.34)
	2016	\$10.80
	2015	\$4.47
	2014	\$4.70
	2013	\$4.07
	2012	\$3.34
	2011	\$1.58
	2010	\$0.71
	2009	\$1.36
	2008	\$1.23
	2007	\$0.46
	2006	\$1.17
	2005	\$0.91
	2004	\$0.37
	2003	\$0.48
	2002	\$0.79
	2001	\$0.94
	2000	\$1.03
	1999	\$0.08



District	Fund	Account	Description	Year	Period Revenue
LANE L	IBRARY I	DISTRICT			
	69-6950	LANE LIBRARY DISTRICT			
		69-6950-27101	Revenue	2021	\$376.83
				2020	\$1,154.21
				2019	\$44.25
				2018	\$74.66
				2017	(\$4.80)
				2016	\$5.30
				2015	\$2.21
				2014	\$2.22
				2013	\$1.94
				2012	\$1.51
				2011	\$0.64
				2010	\$0.25
				2009	\$0.48
				2008	\$0.41
				2007	\$0.15
				2006	\$0.36
				2005	\$0.28
		69-6950-27102	Interest Revenue	2021	\$13.35
				2020	\$11.26
				2019	\$11.98
				2018	\$21.40
				2017	\$2.15
				2016	\$2.44
				2015	\$1.03
				2014	\$1.21
				2013	\$1.18
				2012	\$1.00
				2011	\$0.47
				2010	\$0.21
				2009	\$0.44
				2008	\$0.41
				2007	\$0.16
				2006	\$0.42
				2005	\$0.34
		69-6950-27103	Refund Interest Revenue	2022	(\$9.73)
				Fund Total:	\$1,720.62



District Fund Period Revenue Account Description Year \$1,720.62 **District Total:** 2022 (\$9.73) Totals by Year: 2021 \$390.18 2020 \$1,165.47 2019 \$56.23 2018 \$96.06 2017 (\$2.65)2016 \$7.74 2015 \$3.24 2014 \$3.43 2013 \$3.12 2012 \$2.51 2011 \$1.11 2010 \$0.46 2009 \$0.92 2008 \$0.82

2007

2006

2005

\$0.31

\$0.78

\$0.62



District	Fund	Account	Description	Year	Period Revenue
SIUSLA	W PUBLI	C LIBRARY DISTRICT			
	69-697	5 SIUSLAW PUBLIC LIBRAI	RY DISTRICT		
		69-6975-27101	Revenue	2021	\$880.03
				2020	\$2,673.33
				2019	\$102.32
				2018	\$172.40
				2017	(\$11.25)
				2016	\$12.47
				2015	\$5.25
				2014	\$5.36
				2013	\$4.72
				2012	\$3.61
				2011	\$1.60
				2010	\$0.66
				2009	\$1.24
				2008	\$1.23
				2007	\$0.45
				2006	\$1.13
				2005	\$0.86
				2004	\$0.59
				2003	\$0.75
				2002	\$0.80
				2001	\$0.93
				2000	\$1.03
				1999	\$0.20
		69-6975-27102	Interest Revenue	2021	\$31.11
				2020	\$26.06
				2019	\$27.64
				2018	\$49.42
				2017	\$5.05
				2016	\$5.74
				2015	\$2.46
				2014	\$2.91
				2013	\$2.90
				2012	\$2.48
				2011	\$1.20
				2010	\$0.55
				2009	\$1.13
				2008	\$1.21
				2007	\$0.48
				2006	\$1.27
				2005	\$1.03
				2004	\$0.76
				2003	\$1.00
				2002	\$1.13
				2001	\$1.39
				2000	\$1.52
		69-6975-27103	Refund Interest Revenue	2022	(\$22.55)
				Fund Total:	\$4,005.60



Distric	t Total:	\$4,005.60
Totals by Year:	2022	(\$22.55)
	2021	\$911.14
	2020	\$2,699.39
	2019	\$129.96
	2018	\$221.82
	2017	(\$6.20)
	2016	\$18.21
	2015	\$7.71
	2014	\$8.27
	2013	\$7.62
	2012	\$6.09
	2011	\$2.80
	2010	\$1.21
	2009	\$2.37
	2008	\$2.44
	2007	\$0.93
	2006	\$2.40
	2005	\$1.89
	2004	\$1.35
	2003	\$1.75
	2002	\$1.93
	2001	\$2.32
	2000	\$2.55
	1999	\$0.20



District	Fund	Account	Description	Year	Period Revenue
RIVER R	ROAD PA	RK & RECREATION DISTRICT			
	70-7010	RIVER ROAD PARK & RECREATION	DISTRICT		
		70-7010-27101	Revenue	2021	\$1,679.41
				2020	\$5,176.29
				2019	\$198.29
				2018	\$339.22
				2017	(\$22.06)
				2016	\$24.62
				2015	\$10.35
				2014	\$11.51
				2013	\$10.25
				2012	\$7.78
				2011	\$3.40
				2010	\$1.42
				2009	\$2.63
				2008	\$2.07
				2007	\$0.77
				2006	\$1.96
				2005	\$1.57
				2004	\$1.14
				2003	\$1.42
				2002	\$1.56
				2001	\$1.82
				2000	\$2.02
		70 7040 07400	Internal December	1999	\$0.42
		70-7010-27102	Interest Revenue	2021	\$59.37
				2020	\$50.44
				2019	\$53.61
				2018 2017	\$97.26 \$9.90
				2017	\$9.90 \$11.33
				2015	\$4.84
				2013	\$6.20
				2014	\$6.24
				2012	\$5.30
				2012	\$2.54
				2010	\$1.16
				2009	\$2.37
				2008	\$2.04
				2007	\$0.81
				2006	\$2.20
				2005	\$1.87
				2004	\$1.43
				2003	\$1.88
				2002	\$2.20
				2001	\$2.69
				2000	\$2.99
		70-7010-27103	Refund Interest Revenue	2022	(\$43.64)
				Fund Total:	\$7,742.89



 District
 Fund
 Account
 Description
 Year
 Period Revenue

 District Total:
 \$7,742.89

 Totals by Year:
 2022
 (\$43.64)

 2021
 \$1,738.78

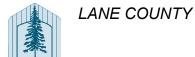
Distric	t Total:	\$7,742.89
Totals by Year:	2022	(\$43.64)
	2021	\$1,738.78
	2020	\$5,226.73
	2019	\$251.90
	2018	\$436.48
	2017	(\$12.16)
	2016	\$35.95
	2015	\$15.19
	2014	\$17.71
	2013	\$16.49
	2012	\$13.08
	2011	\$5.94
	2010	\$2.58
	2009	\$5.00
	2008	\$4.11
	2007	\$1.58
	2006	\$4.16
	2005	\$3.44
	2004	\$2.57
	2003	\$3.30
	2002	\$3.76
	2001	\$4.51
	2000	\$5.01
	1999	\$0.42



District	Fund	Account	Description	Year	Period Revenue
WILLAN	IALANE	PARK & RECREATION DISTRICT			
	70-702		TION DISTRICT		
		70-7020-27101	Revenue	2021	\$9,655.81
				2020	\$29,893.81
				2019	\$1,169.72
				2018	\$2,005.43
				2017	(\$131.63)
				2016	\$147.55
				2015	\$61.80
				2014	\$65.75
				2013	\$58.19
				2012	\$36.72
				2011	\$16.02
				2010	\$6.57
				2009	\$12.56
				2008	\$11.38
				2007	\$4.29
				2006	\$10.62
				2005	\$8.67
				2004	\$5.98
				2003	\$7.69 \$0.30
				2002	\$8.36
				2001	\$9.57
				2000	\$10.27
		70-7020-27102	Interest Revenue	1999 2021	\$2.04 \$2.41.25
		70-7020-27102	interest Revenue	2020	\$341.35 \$291.26
				2019	\$316.15
				2018	\$574.95
				2017	\$59.01
				2016	\$67.86
				2015	\$28.87
				2014	\$35.44
				2013	\$35.44
				2012	\$25.06
				2011	\$11.99
				2010	\$5.43
				2009	\$11.30
				2008	\$11.20
				2007	\$4.50
				2006	\$11.88
				2005	\$10.33
				2004	\$7.55
				2003	\$10.27
				2002	\$11.77
				2001	\$14.15
				2000	\$15.18
		70-7020-27103	Refund Interest Revenue	2022	(\$255.06)
				Fund Total:	\$44,723.05



Distric	t Total:	\$44,723.05
Totals by Year:	2022	(\$255.06)
	2021	\$9,997.16
	2020	\$30,185.07
	2019	\$1,485.87
	2018	\$2,580.38
	2017	(\$72.62)
	2016	\$215.41
	2015	\$90.67
	2014	\$101.19
	2013	\$93.63
	2012	\$61.78
	2011	\$28.01
	2010	\$12.00
	2009	\$23.86
	2008	\$22.58
	2007	\$8.79
	2006	\$22.50
	2005	\$19.00
	2004	\$13.53
	2003	\$17.96
	2002	\$20.13
	2001	\$23.72
	2000	\$25.45
	1999	\$2.04



District	Fund	Account	Description	Year	Period Revenue
ALSEA	SCHOOL	DISTRICT 7J			
	45-4114	ALSEA SCHOOL DISTRICT 7J			
		45-4114-27101	Revenue	2021	\$11.40
				2020	\$26.15
				2019	\$1.00
				2018	\$1.68
				2017	(\$0.12)
				2016	\$0.12
				2015	\$0.05
				2014	\$0.05
				2013	\$0.04
				2012	\$0.03
				2011	\$0.01
				2010	\$0.01
				2008	\$0.02
				2006	\$0.01
				2005	\$0.01
				2004	\$0.01
				2003	\$0.01
				2002	\$0.01
				2001	\$0.01
				2000	\$0.01
		45-4114-27102	Interest Revenue	2021	\$0.61
				2020	\$0.39
				2019	\$0.42
				2018	\$0.74
				2017	\$0.05
				2016	\$0.08
				2015	\$0.04
				2014	\$0.04
				2013	\$0.04
				2012	\$0.03
				2011	\$0.02
				2010	\$0.01
				2009	\$0.02
				2008	\$0.02
				2007	\$0.01
				2006	\$0.02
				2005	\$0.03
				2004	\$0.01
				2003	\$0.02
				2002	\$0.02
				2001	\$0.03
				2000	\$0.03
		45-4114-27103	Refund Interest Revenue	2022	(\$0.23)
				Fund Total:	\$42.96



District Fund Account Description Year Period Revenue

District Total: \$42.96

Distric	t Total:	\$42.96
Totals by Year:	2022	(\$0.23)
	2021	\$12.01
	2020	\$26.54
	2019	\$1.42
	2018	\$2.42
	2017	(\$0.07)
	2016	\$0.20
	2015	\$0.09
	2014	\$0.09
	2013	\$0.08
	2012	\$0.06
	2011	\$0.03
	2010	\$0.02
	2009	\$0.02
	2008	\$0.04
	2007	\$0.01
	2006	\$0.03
	2005	\$0.04
	2004	\$0.02
	2003	\$0.03
	2002	\$0.03
	2001	\$0.04
	2000	\$0.04



Run: 9/3/2022 5:46:55 PM

LANE COUNTY

BETHEL SCHOO 45-4052	I DISTRICT 52			
45-4052	L DIOTRIOT 02			
	45-4052-27101	Revenue	2021	\$14,232.92
			2020	\$43,738.01
			2019	\$1,675.14
			2018	\$2,828.05
			2017	(\$181.35)
			2016	\$195.73
			2015	\$109.97
			2014	\$110.95
			2013	\$95.24
			2012	\$73.58
			2011	\$32.17
			2010	\$13.49
			2009	\$29.09
			2008	\$25.53
			2007	\$8.95
			2006	\$22.25
			2005	\$17.17
			2004	\$12.08
			2003	\$15.19
			2002	\$16.74
			2001	\$18.94
			2000	\$20.81
			1999	\$4.24
	45-4052-27102	Interest Revenue	2021	\$783.32
	.0 .002 202		2020	\$663.30
			2019	\$693.34
			2018	\$1,249.85
			2017	\$113.37
			2016	\$126.38
			2015	\$79.99
			2013	\$93.08
			2014	\$90.28
			2012	\$78.18
			2012	\$37.45
			2010	\$17.34 \$40.79
			2009	\$40.78 \$29.16
			2008 2007	\$38.16 \$14.60
			2007	
				\$38.74 \$21.70
			2005	\$31.79
			2004	\$23.76
			2003	\$31.57
			2002	\$36.67
			2001	\$43.61
	45-4052-27103	Refund Interest Revenue	2000 2022	\$47.88 (\$368.78)
	45-4002-27 103	Refund Interest Revenue		
47-4521	BETHEL SCHOOL DISTRICT 52 BO	ND	Fund Total:	\$67,119.55
	47-4521-27101	Revenue	2021	\$5,072.80
			2020	\$16,033.55
			2019	\$523.23





Fund Revenue Distribution For Period

From 08-01-2022 To 08-31-2022

District F	und	Account	Description	Yea	r Period Revenue
		47-4521-27101	Revenue	201	8 \$875.22
				201	7 (\$57.95
				201	6 \$63.26
		47-4521-27102	Interest Revenue	202	
				202	
				201	
				201	
				201	
				201	
		47-4521-27103	Refund Interest Revenue	202	2 (\$122.85
				Fund Total	al: \$23,590.04
				District Tota	\$90,709.59
				Totals by Year: 202	2 (\$491.63
				202	1 \$20,368.25
				202	0 \$60,678.02
				201	9 \$3,108.27
				201	
				201	
				201	-
				201	
				201	
				201	
				201	
				201	
				201	
				200	
				200	
				200	
				200	
				200	
				200	
				200	
				200	
				200	
				200	
				199	



District	Fund	Account	Description	Year	Period Revenue
BLACHL	LY SCHO	OL DISTRICT 90			
	45-4090	BLACHLY SCHOOL DISTRICT			
		45-4090-27101	Revenue	2021	\$276.01
				2020	\$822.96
				2019	\$31.62
				2018	\$52.62
				2017	(\$3.44)
				2016	\$3.84
				2015	\$1.61
				2014	\$1.62
				2013	\$1.37
				2012	\$1.08
				2011	\$0.46
				2010	\$0.19
				2009	\$0.38
				2008	\$0.33
				2007	\$0.12
				2006	\$0.30
				2005	\$0.24
				2004	\$0.16
				2003	\$0.20
				2002 2001	\$0.22 \$0.26
				2000	\$0.28
				1999	\$0.28 \$0.05
		45-4090-27102	Interest Revenue	2021	\$15.18
		43-4090-27 102	interest Nevenue	2020	\$12.48
				2019	\$13.06
				2018	\$23.25
				2017	\$2.15
				2016	\$2.45
				2015	\$1.17
				2014	\$1.35
				2013	\$1.30
				2012	\$1.15
				2011	\$0.53
				2010	\$0.25
				2009	\$0.54
				2008	\$0.50
				2007	\$0.20
				2006	\$0.52
				2005	\$0.45
				2004	\$0.32
				2003	\$0.42
				2002	\$0.49
				2001	\$0.60
				2000	\$0.67
		45-4090-27103	Refund Interest Revenue	2022	(\$6.97)
				Fund Total:	\$1,264.54



Distric	t Total:	\$1,264.54
Totals by Year:	2022	(\$6.97)
	2021	\$291.19
	2020	\$835.44
	2019	\$44.68
	2018	\$75.87
	2017	(\$1.29)
	2016	\$6.29
	2015	\$2.78
	2014	\$2.97
	2013	\$2.67
	2012	\$2.23
	2011	\$0.99
	2010	\$0.44
	2009	\$0.92
	2008	\$0.83
	2007	\$0.32
	2006	\$0.82
	2005	\$0.69
	2004	\$0.48
	2003	\$0.62
	2002	\$0.71
	2001	\$0.86
	2000	\$0.95
	1999	\$0.05



District	Fund	Account	Description	Year	Period Revenue
CRESW	ELL SCH	OOL DISTRICT 40			
	45-4040	CRESWELL SCHOOL DISTRICT 40			
		45-4040-27101	Revenue	2021	\$4,149.33
				2020	\$12,770.25
				2019	\$506.46
				2018	\$885.40
				2017	(\$57.65)
				2016	\$70.95
				2015	\$29.81
				2014	\$30.89
				2013	\$26.72
				2012	\$20.51
				2011	\$9.07
				2010	\$3.75
				2009	\$6.98
				2008	\$6.27
				2007	\$2.21
				2006	\$4.47
				2005	\$3.45
				2004	\$2.63
				2003	\$3.29
				2002	\$3.31
				2001	\$3.84
				2000	\$4.29
				1999	\$0.52
		45-4040-27102	Interest Revenue	2021	\$228.35
				2020	\$193.67
				2019	\$209.63
				2018	\$391.33
				2017	\$36.05
				2016	\$45.82
				2015	\$21.69
				2014	\$25.92
				2013	\$25.32
				2012	\$21.80
				2011	\$10.55
				2010	\$4.82
				2009	\$9.80
				2008	\$9.38
				2007	\$3.60
				2006	\$7.81
				2005	\$6.39
				2004	\$5.17
				2003	\$6.84
				2002	\$7.24
				2001	\$8.83
		45-4040-27103	Refund Interest Revenue	2000 2022	\$9.85 (\$100.03)
		40-4040- 27 100	Mercina inferest Mevenine		(\$109.93)
				Fund Total:	\$19,666.68



Distric	t Total:	\$19,666.68
Totals by Year:	2022	(\$109.93)
	2021	\$4,377.68
	2020	\$12,963.92
	2019	\$716.09
	2018	\$1,276.73
	2017	(\$21.60)
	2016	\$116.77
	2015	\$51.50
	2014	\$56.81
	2013	\$52.04
	2012	\$42.31
	2011	\$19.62
	2010	\$8.57
	2009	\$16.78
	2008	\$15.65
	2007	\$5.81
	2006	\$12.28
	2005	\$9.84
	2004	\$7.80
	2003	\$10.13
	2002	\$10.55
	2001	\$12.67
	2000	\$14.14
	1999	\$0.52



District	Fund	Account	Description	Year	Period Revenue
CROW-A	APPLEG/	ATE-LORANE SCHOOL DISTRICT 66			_
	45-4066	CROW-APPLEGATE-LORANE SCHOOL	OL DISTRICT 66		
		45-4066-27101	Revenue	2021	\$1,583.82
				2020	\$4,735.88
				2019	\$177.00
				2018	\$298.29
				2017	(\$18.69)
				2016	\$17.64
				2015	\$7.18
				2014	\$7.16
				2013	\$6.16
				2012	\$4.66
				2011	\$2.27
				2010	\$0.97
				2009	\$1.89
				2008	\$1.70
				2007	\$0.63
				2006	\$1.56
				2005	\$1.13
				2004	\$0.77
				2003	\$0.95
				2002	\$1.28
				2001	\$1.53
				2000	\$1.62
			_	1999	\$0.29
		45-4066-27102	Interest Revenue	2021	\$87.14
				2020	\$71.79
				2019	\$73.21
				2018	\$131.82
				2017	\$11.68
				2016	\$11.39
				2015	\$5.22
				2014	\$5.98
				2013	\$5.80
				2012	\$4.96
				2011	\$2.63
				2010	\$1.23
				2009	\$2.64 \$2.59
				2008 2007	\$2.59 \$1.02
				2007	\$2.70
				2005	\$2.70 \$2.08
				2005	\$2.06 \$1.51
				2004	\$1.96
				2003	\$1.96 \$2.80
				2002	\$3.52
				2000	\$3.75
		45-4066-27103	Refund Interest Revenue	2022	(\$39.49)
				Fund Total:	\$7,233.62



District Fund Account Description Year Period Revenue

District Total: \$7,233.62

Distric	t Total:	\$7,233.62
Totals by Year:	2022	(\$39.49)
	2021	\$1,670.96
	2020	\$4,807.67
	2019	\$250.21
	2018	\$430.11
	2017	(\$7.01)
	2016	\$29.03
	2015	\$12.40
	2014	\$13.14
	2013	\$11.96
	2012	\$9.62
	2011	\$4.90
	2010	\$2.20
	2009	\$4.53
	2008	\$4.29
	2007	\$1.65
	2006	\$4.26
	2005	\$3.21
	2004	\$2.28
	2003	\$2.91
	2002	\$4.08
	2001	\$5.05
	2000	\$5.37
	1999	\$0.29



District	Fund	Account	Description	Year	Period Revenue
EUGENE	E SCHOO	OL DISTRICT 4J			
	45-4004	EUGENE SCHOOL DISTRICT 4J			
		45-4004-27101	Revenue	2021	\$101,547.07
				2020	\$335,224.15
				2019	\$12,734.99
				2018	\$19,799.38
				2017	(\$1,261.87)
				2016	\$1,372.10
				2015	\$572.19
				2014	\$573.02
				2013	\$484.71
				2012	\$344.40
				2011	\$159.38
				2010	\$67.98
				2009	\$138.69
				2008	\$118.01
				2007	\$43.53
				2006	\$110.30
				2005	\$82.69
				2004	\$52.54
				2003	\$64.24
				2002	\$72.40
				2001	\$75.58
				2000	\$85.15
				1999	\$15.03
		45-4004-27102	5-4004-27102 Interest Revenue	2021	\$5,588.60
				2020	\$5,083.77
				2019	\$5,270.95
				2018	\$8,750.25
				2017	\$788.76
				2016	\$885.99
				2015	\$416.19
				2014	\$480.67
				2013	\$459.35
				2012 2011	\$365.97
				2010	\$185.55 \$87.46
				2009	\$194.42
				2009	\$179.39
				2007	\$71.01
				2006	\$192.17
				2005	\$153.09
				2003	\$103.33
				2003	\$133.52
				2002	\$158.60
				2002	\$174.03
				2000	\$195.96
		45-4004-27103	Refund Interest Revenue	2022	(\$2,788.97)
				Fund Total:	\$499,605.72



Distric	t Total:	\$499,605.72
Totals by Year:	2022	(\$2,788.97)
	2021	\$107,135.67
	2020	\$340,307.92
	2019	\$18,005.94
	2018	\$28,549.63
	2017	(\$473.11)
	2016	\$2,258.09
	2015	\$988.38
	2014	\$1,053.69
	2013	\$944.06
	2012	\$710.37
	2011	\$344.93
	2010	\$155.44
	2009	\$333.11
	2008	\$297.40
	2007	\$114.54
	2006	\$302.47
	2005	\$235.78
	2004	\$155.87
	2003	\$197.76
	2002	\$231.00
	2001	\$249.61
	2000	\$281.11
	1999	\$15.03



District	Fund	Account	Description	Year	Period Revenue
FERN R	IDGE SCI	HOOL DISTRICT 28J			
	45-4028	FERN RIDGE SCHOOL DISTRICT 28J			
		45-4028-27101	Revenue	2021	\$5,505.46
				2020	\$17,098.84
				2019	\$667.30
				2018	\$1,121.54
				2017	(\$72.83)
				2016	\$79.73
				2015	\$33.54
				2014	\$33.65
				2013	\$29.49
				2012	\$22.14
				2011	\$9.90
				2010	\$4.05
				2009	\$7.56
				2008	\$6.58
				2007	\$2.32
				2006	\$6.01
				2005	\$4.66
				2004	\$3.24
				2003	\$4.06
				2002	\$4.21
				2001	\$4.84
				2000	\$5.31
				1999	\$1.03
		45-4028-27102	Interest Revenue	2021	\$302.98
				2020	\$259.31
				2019	\$276.19
				2018	\$495.65
				2017	\$45.53
				2016	\$51.46
				2015	\$24.38
				2014	\$28.25
				2013	\$27.95
				2012	\$23.52
				2011	\$11.52
				2010	\$5.24
				2009	\$10.61
				2008	\$9.87
				2007	\$3.79
				2006	\$10.48
				2005	\$8.64
				2004	\$6.37
				2003	\$8.45
				2002	\$9.23
				2001	\$11.16
				2000	\$12.24
		45-4028-27103	Refund Interest Revenue	2022	(\$145.60)
				Fund Total:	\$26,079.85



Distric	t Total:	\$26,079.85
Totals by Year:	2022	(\$145.60)
	2021	\$5,808.44
	2020	\$17,358.15
	2019	\$943.49
	2018	\$1,617.19
	2017	(\$27.30)
	2016	\$131.19
	2015	\$57.92
	2014	\$61.90
	2013	\$57.44
	2012	\$45.66
	2011	\$21.42
	2010	\$9.29
	2009	\$18.17
	2008	\$16.45
	2007	\$6.11
	2006	\$16.49
	2005	\$13.30
	2004	\$9.61
	2003	\$12.51
	2002	\$13.44
	2001	\$16.00
	2000	\$17.55
	1999	\$1.03



Run: 9/3/2022 5:46:55 PM

LANE COUNTY

District	Fund	Account	Description	Year	Period Revenue
HARRIS		HOOL DISTRICT 7			
	45-4055				
		45-4055-27101	Revenue	2002	\$0.01
				2001	\$0.02
				2000	\$0.02
		45-4055-27102	Interest Revenue	2002	\$0.03
				2001	\$0.04
				2000	\$0.04
				Fund Total:	\$0.16
	45-4155	HARRISBURG SCHOOL DISTRICT 45-4155-27101	Revenue	2021	\$158.90
		45-4155-27101	Revenue	2020	\$486.48
				2019	\$18.56
				2018	\$40.57
				2017	(\$2.57
				2016	\$2.83
				2015	\$1.2°
				2014	\$1.24
				2013	\$1.04
				2012	\$0.84
				2011	\$0.35
				2010	\$0.14
				2009	\$0.27
				2008	\$0.24
				2007	\$0.09
				2006	\$0.22
				2005	\$0.17
				2004	\$0.13
				2003	\$0.17
				2002	\$0.18
				2001	\$0.2
				2000	\$0.25
				1999	\$0.03
		45-4155-27102	Interest Revenue	2021	\$8.77
				2020	\$7.38
				2019	\$7.69
				2018	\$17.92
				2017	\$1.59
				2016	\$1.83
				2015	\$0.88
				2014	\$1.0
				2013	\$0.98
				2012	\$0.89
				2011	\$0.42
				2010	\$0.19
				2009	\$0.39
				2008	\$0.37
				2007	\$0.15
				2006	\$0.4
				2005	\$0.33
				2004	\$0.26
				2003	\$0.36





Fund Revenue Distribution For Period

From 08-01-2022 To 08-31-2022

District	Fund	Account	Description	Year	Period Revenue
		45-4155-27102	Interest Revenue	2001	\$0.50
				2000	\$0.58
		45-4155-27103	Refund Interest Revenue	2022	(\$4.10)
				Fund Total:	\$760.75
	47-4111	HARRISBURG SCHOOL DISTRIC	т		
		47-4111-27101	Revenue	2021	\$54.16
				2020	\$167.07
				2019	\$6.92
		47-4111-27102	Interest Revenue	2021	\$3.01
				2020	\$2.54
				2019	\$2.84
		47-4111-27103	Refund Interest Revenue	2022	(\$1.49)
				Fund Total:	\$235.05
				District Total:	\$995.96
				Totals by Year: 2022	(\$5.59)
				2021	\$224.84
				2020	\$663.47
				2019	\$36.01
				2018	\$58.49
				2017	(\$0.98
				2016	\$4.66
				2015	\$2.09
				2014	\$2.25
				2013	\$2.02
				2012	\$1.73
				2011	\$0.77
				2010	\$0.33
				2009	\$0.66
				2008	\$0.61
				2007	\$0.24
				2006	\$0.63
				2005	\$0.50
				2004	\$0.39
				2003	\$0.53
				2002	\$0.62
				2001	\$0.77
				2000	\$0.89

1999

\$0.03



District	Fund	Account	Description	Year	Period Revenue
JUNCTIO	ON CITY	SCHOOL DISTRICT 69			
	45-4069	JUNCTION CITY SCHOOL DISTRICT	69		
		45-4069-27101	Revenue	2021	\$6,329.54
				2020	\$18,994.37
				2019	\$730.06
				2018	\$1,225.11
				2017	(\$79.30)
				2016	\$87.29
				2015	\$27.00
				2014	\$27.28
				2013	\$22.89
				2012	\$17.37
				2011	\$7.67
				2010	\$3.20
				2009	\$6.12
				2008	\$5.30
				2007	\$1.90
				2006	\$4.70
				2005	\$3.62
				2004	\$2.48
				2003	\$4.20
				2002	\$4.44
				2001	\$5.12
				2000	\$5.63
		45 4000 07400	Internal December	1999	\$1.10
		45-4069-27102	Interest Revenue	2021	\$348.37
				2020	\$288.06
				2019	\$302.14
				2018 2017	\$541.41
				2017	\$49.57 \$56.27
				2015	\$56.37 \$19.62
				2013	\$22.87
				2014	\$22.67 \$21.67
				2012	\$18.45
				2012	\$8.93
				2010	\$4.12
				2009	\$8.56
				2008	\$7.96
				2007	\$3.09
				2006	\$8.18
				2005	\$6.69
				2004	\$4.87
				2003	\$8.73
				2002	\$9.72
				2001	\$11.78
				2000	\$12.94
		45-4069-27103	Refund Interest Revenue	2022	(\$160.95)
				Fund Total:	\$29,040.24



Distric	t Total:	\$29,040.24
Totals by Year:	2022	(\$160.95)
	2021	\$6,677.91
	2020	\$19,282.43
	2019	\$1,032.20
	2018	\$1,766.52
	2017	(\$29.73)
	2016	\$143.66
	2015	\$46.62
	2014	\$50.15
	2013	\$44.56
	2012	\$35.82
	2011	\$16.60
	2010	\$7.32
	2009	\$14.68
	2008	\$13.26
	2007	\$4.99
	2006	\$12.88
	2005	\$10.31
	2004	\$7.35
	2003	\$12.93
	2002	\$14.16
	2001	\$16.90
	2000	\$18.57
	1999	\$1.10



District	Fund	Account	Description	Year	Period Revenue
LANE C	OMMUNI	TY COLLEGE			
	48-4180	LANE COMMUNITY COLLEGE			
		48-4180-27101	Revenue	2021	\$27,903.17
				2020	\$85,849.00
				2019	\$2,856.68
				2018	\$4,858.40
				2017	(\$315.53)
				2016	\$345.20
				2015	\$141.15
				2014	\$149.97
				2013	\$129.79
				2012	\$98.87
				2011	\$44.35
				2010	\$18.01
				2009	\$34.43
				2008	\$29.87
				2007	\$10.53
				2006	\$26.65
				2005	\$21.41
				2004	\$14.81
				2003	\$18.38
				2002	\$19.93
				2001	\$22.40
				2000	\$24.24
				1999	\$4.79
		48-4180-27102	Interest Revenue	2021	\$1,535.64
				2020	\$1,301.89
				2019	\$1,182.39
				2018	\$2,147.13
				2017	\$197.22
				2016	\$222.91
				2015	\$102.67
				2014	\$125.80
				2013	\$123.00
				2012	\$105.06
				2011	\$51.64
				2010	\$23.17
				2009	\$48.26
				2008	\$44.74
				2007	\$17.18
				2006	\$46.43
				2005	\$39.64
				2004	\$29.13
				2003	\$38.21
				2002	\$43.66
				2001	\$51.57
				2000	\$55.80
		48-4180-27103	Refund Interest Revenue	2022	(\$667.40)
				Fund Total:	\$129,172.24



Distric	t Total:	\$129,172.24
Totals by Year:	2022	(\$667.40)
	2021	\$29,438.81
	2020	\$87,150.89
	2019	\$4,039.07
	2018	\$7,005.53
	2017	(\$118.31)
	2016	\$568.11
	2015	\$243.82
	2014	\$275.77
	2013	\$252.79
	2012	\$203.93
	2011	\$95.99
	2010	\$41.18
	2009	\$82.69
	2008	\$74.61
	2007	\$27.71
	2006	\$73.08
	2005	\$61.05
	2004	\$43.94
	2003	\$56.59
	2002	\$63.59
	2001	\$73.97
	2000	\$80.04
	1999	\$4.79



District	Fund	Account	Description	Year	Period Revenue
LANE E	DUCATIO	N SERVICE DISTRICT			
	05-0000	LANE EDUCATION SERV	/ICE DISTRICT		
	05-0000-27101	Revenue	2021	\$6,453.80	
				2020	\$19,724.80
			2019	\$753.01	
				2018	\$1,274.34
				2017	(\$82.60)
				2016	\$90.79
				2015	\$38.13
				2014	\$38.47
				2013	\$33.09
				2012	\$25.25
				2011	\$11.17
				2010	\$4.63
				2009	\$8.94
				2008	\$7.62
				2007	\$2.82
				2006	\$6.96
				2005	\$5.40
				2004	\$3.71
				2003	\$4.63
				2002	\$4.99
				2001	\$5.78
				2000	\$6.15
				1999	\$1.20
		05-0000-27102	Interest Revenue	2021	\$355.20
				2020	\$299.12
				2019	\$311.67
				2018	\$563.20
				2017	\$51.64
				2016	\$58.62
				2015	\$27.72
				2014	\$32.29
				2013	\$31.36
				2012	\$26.82
				2011	\$13.00
				2010	\$5.98
				2009	\$12.54
				2008	\$11.61
				2007	\$4.60
				2006	\$12.14
				2005	\$9.99
				2004	\$7.30
				2003	\$9.64
				2002	\$10.93
				2001	\$13.31
				2000	\$14.18
		05-0000-27103	Refund Interest Revenue	2022	(\$166.11)
				Fund Total:	\$30,139.83



District Fund Account Description Year Period Revenue

District Total: \$30,139.83

Distric	t Total:	\$30,139.83
Totals by Year:	2022	(\$166.11)
	2021	\$6,809.00
	2020	\$20,023.92
	2019	\$1,064.68
	2018	\$1,837.54
	2017	(\$30.96)
	2016	\$149.41
	2015	\$65.85
	2014	\$70.76
	2013	\$64.45
	2012	\$52.07
	2011	\$24.17
	2010	\$10.61
	2009	\$21.48
	2008	\$19.23
	2007	\$7.42
	2006	\$19.10
	2005	\$15.39
	2004	\$11.01
	2003	\$14.27
	2002	\$15.92
	2001	\$19.09
	2000	\$20.33
	1999	\$1.20



LANE COUNTY


District Fund	Account	Description	Year	Period Revenue
LINCOLN COU	NTY SCHOOL DISTRICT 143			
45-41	43 LINCOLN COUNTY SCHO	OOL DISTRICT		
	45-4143-27101	Revenue	2021	\$215.16
			2020	\$669.01
			2019	\$24.70
			2018	\$43.20
			2017	(\$2.84)
			2016	\$3.11
			2015	\$1.32
			2014	\$1.32
			2013	\$1.14
			2012	\$0.87
			2011	\$0.42
			2010	\$0.17
			2009	\$0.33
			2008	\$0.27
			2007	\$0.09
			2006	\$0.24
			2005	\$0.19
			2004	\$0.11
			2003	\$0.14
			2002	\$0.16
			2001	\$0.20
		Interest Revenue	2000	\$0.20
			1999	\$0.04
	45-4143-27102		2021	\$11.83
			2020	\$10.14
			2019	\$10.25
			2018	\$19.08
			2017	\$1.74
			2016	\$2.02
			2015	\$0.96
			2014	\$1.11
			2013	\$1.08
			2012	\$0.93
			2011	\$0.48
			2010	\$0.22
			2009	\$0.47 \$0.41
			2008 2007	\$0.41 \$0.16
			2006 2005	\$0.43 \$0.36
			2005	\$0.23
			2004	\$0.23 \$0.30
			2003	\$0.36
			2002	\$0.36 \$0.46
			2001	\$0.46 \$0.47
	45-4143-27103	Refund Interest Revenue	2022	(\$5.53)
			Fund Total:	\$1,017.51
45-41	65 LINCOLN COUNTY SCH	OOL DISTRICT 165	i uliu Total.	φ1,017.31
	45-4165-27101	Revenue	2004	\$0.01
			2003	\$0.01
			2002	\$0.02



Fund Revenue Distribution For Period

From 08-01-2022 To 08-31-2022

District	Fund	Account	Description	Year	Period Revenue
		45-4165-27101	Revenue	2001	\$0.02
				2000	\$0.02
		45-4165-27102	Interest Revenue	2004	\$0.03
				2003	\$0.03
				2002	\$0.04
				2001	\$0.05
				2000	\$0.06
				Fund Total:	\$0.29
				District Total:	\$1,017.80
				Totals by Year: 2022	(\$5.53
				2021	\$226.99
				2020	\$679.15
				2019	\$34.95
				2018	\$62.28
				2017	(\$1.10
				2016	\$5.13
				2015	\$2.28
				2014	\$2.43
				2013	\$2.22
				2012	\$1.80
				2011	\$0.90
				2010	\$0.39
				2009	\$0.80
				2008	\$0.68
				2007	\$0.25
				2006	\$0.67
				2005	\$0.55
				2004	\$0.38
				2003	\$0.48
				2002	\$0.58
				2001	\$0.73
				2000	\$0.75
				1999	\$0.04



District	Fund	Account	Description	Year	Period Revenue
LINN-BE	NTON-L	INCOLN ESD			_
	45-4170	LINN-BENTON-LINCOLN ESD			
		45-4170-27101	Revenue	2021	\$26.15
				2020	\$79.67
				2019	\$2.98
				2018	\$5.15
				2017	(\$0.35)
				2016	\$0.37
				2015	\$0.16
				2014	\$0.15
				2013	\$0.13
				2012	\$0.10
				2011	\$0.05
				2010	\$0.02
				2009	\$0.03
				2008	\$0.04
				2007	\$0.01
				2006 2005	\$0.02 \$0.03
				2003	\$0.03
				2004	\$0.02 \$0.02
				2002	\$0.02
				2001	\$0.02
				2000	\$0.03
				1999	\$0.01
		45-4170-27102	Interest Revenue	2021	\$1.45
		10 1110 21102	morestratemen	2020	\$1.19
				2019	\$1.26
				2018	\$2.29
				2017	\$0.20
				2016	\$0.25
				2015	\$0.11
				2014	\$0.13
				2013	\$0.13
				2012	\$0.10
				2011	\$0.06
				2010	\$0.02
				2009	\$0.05
				2008	\$0.06
				2007	\$0.02
				2006	\$0.06
				2005	\$0.04
				2004	\$0.03
				2003	\$0.04
				2002	\$0.05
				2001	\$0.06
				2000	\$0.06
		45-4170-27103	Refund Interest Revenue	2022	(\$0.67)
				Fund Total:	\$121.82



District Fund Account Description Year Period Revenue

Distric	t Total:	\$121.82
Totals by Year:	2022	(\$0.67)
	2021	\$27.60
	2020	\$80.86
	2019	\$4.24
	2018	\$7.44
	2017	(\$0.15)
	2016	\$0.62
	2015	\$0.27
	2014	\$0.28
	2013	\$0.26
	2012	\$0.20
	2011	\$0.11
	2010	\$0.04
	2009	\$0.08
	2008	\$0.10
	2007	\$0.03
	2006	\$0.08
	2005	\$0.07
	2004	\$0.05
	2003	\$0.06
	2002	\$0.07
	2001	\$0.08
	2000	\$0.09
	1999	\$0.01

Page 2



District	Fund	Account	Description	Year	Period Revenue
LOWEL	L SCHOO	DL DISTRICT 71			
	45-407°	1 LOWELL SCHOOL DISTRICT 71			
		45-4071-27101	Revenue	2021	\$1,324.29
				2020	\$3,886.20
				2019	\$148.52
				2018	\$249.12
				2017	(\$13.34)
				2016	\$13.89
				2015	\$5.73
				2014	\$5.66
				2013	\$4.85
				2012	\$3.93
				2011	\$1.73
				2010	\$0.70
				2009	\$1.36
				2008	\$1.18
				2007	\$0.43
				2006	\$1.07
				2005	\$0.81
				2004	\$0.61
				2003	\$0.76
				2002	\$0.85
				2001	\$0.98
				2000	\$1.06
				1999	\$0.19
		45-4071-27102	Interest Revenue	2021	\$72.87
				2020	\$58.92
				2019	\$61.46
				2018	\$110.11
				2017	\$8.33
				2016	\$8.98
				2015	\$4.19
				2014	\$4.76
				2013	\$4.61
				2012	\$4.18
				2011	\$2.03
				2010	\$0.91
				2009	\$1.92
				2008	\$1.81
				2007	\$0.71
				2006	\$1.87
				2005	\$1.50 \$1.31
				2004 2003	\$1.21 \$1.58
				2003	\$1.58 \$1.86
				2002	\$1.86 \$2.27
				2001	\$2.27 \$2.45
		45-4071-27103	Refund Interest Revenue	2000	\$2.45 (\$32.91)
		.5 .577 27100	. County interest November	-	
				Fund Total:	\$5,966.20



Distric	t Total:	\$5,966.20
Totals by Year:	2022	(\$32.91)
	2021	\$1,397.16
	2020	\$3,945.12
	2019	\$209.98
	2018	\$359.23
	2017	(\$5.01)
	2016	\$22.87
	2015	\$9.92
	2014	\$10.42
	2013	\$9.46
	2012	\$8.11
	2011	\$3.76
	2010	\$1.61
	2009	\$3.28
	2008	\$2.99
	2007	\$1.14
	2006	\$2.94
	2005	\$2.31
	2004	\$1.82
	2003	\$2.34
	2002	\$2.71
	2001	\$3.25
	2000	\$3.51
	1999	\$0.19



District	Fund	Account	Description	Year	Period Revenue
MAPLET	гон сн	OOL DISTRICT 32			
	45-4032	MAPLETON SCHOOL DISTRICT 32			
		45-4032-27101	Revenue	2021	\$751.45
				2020	\$2,287.92
				2019	\$88.76
				2018	\$149.01
				2017	(\$9.74)
				2016	\$10.68
				2015	\$3.52
				2014	\$3.47
				2013	\$3.09
				2012	\$2.43
				2011	\$1.06
				2010	\$0.46
				2009	\$0.90
				2008	\$0.80
				2007	\$0.29
				2006	\$0.72
				2005	\$0.57
				2004	\$0.38
				2003	\$0.47
				2002	\$0.53
				2001	\$0.63
				2000	\$0.70
				1999	\$0.13
		45-4032-27102	Interest Revenue	2021	\$41.34
				2020	\$34.72
				2019	\$36.73
				2018	\$65.85
				2017	\$6.09
				2016	\$6.90
				2015	\$2.56
				2014	\$2.92
				2013	\$2.92
				2012	\$2.57
				2011	\$1.24 \$0.50
				2010 2009	\$0.59 \$1.25
					\$1.25 \$1.21
				2008 2007	\$0.47
				2007	\$0.47 \$1.24
				2005	\$1.24 \$1.03
				2005	\$1.03 \$0.74
				2004	\$0.74 \$0.98
				2003	\$0.96 \$1.15
				2002	\$1.15 \$1.45
				2000	\$1.43 \$1.62
		45-4032-27103	Refund Interest Revenue	2022	(\$19.45)
				Fund Total:	\$3,494.35



Distric	t Total:	\$3,494.35
Totals by Year:	2022	(\$19.45)
	2021	\$792.79
	2020	\$2,322.64
	2019	\$125.49
	2018	\$214.86
	2017	(\$3.65)
	2016	\$17.58
	2015	\$6.08
	2014	\$6.39
	2013	\$6.01
	2012	\$5.00
	2011	\$2.30
	2010	\$1.05
	2009	\$2.15
	2008	\$2.01
	2007	\$0.76
	2006	\$1.96
	2005	\$1.60
	2004	\$1.12
	2003	\$1.45
	2002	\$1.68
	2001	\$2.08
	2000	\$2.32
	1999	\$0.13



District	Fund	Account	Description	Year	Period Revenue
MARCO	LA SCHO	OOL DISTRICT 79J			
	45-4079	MARCOLA SCHOOL DISTRICT 79J			
	45-	45-4079-27101	Revenue	2021	\$1,118.06
				2020	\$3,424.38
				2019	\$131.05
				2018	\$220.32
				2017	(\$14.24)
				2016	\$15.75
				2015	\$6.56
				2014	\$4.52
				2013	\$3.86
				2012	\$2.96
				2011	\$1.30
				2010	\$0.54
				2009	\$1.00
				2008	\$0.88
				2007	\$0.32
				2006	\$0.80
				2005	\$0.63
				2004	\$0.43 \$0.54
				2003 2002	\$0.54 \$0.63
				2002	\$0.87
				2001	\$0.87 \$0.97
				1999	\$0.97 \$0.19
		45-4079-27102	Interest Revenue	2021	\$61.55
		43-4019-21102	interest Nevenue	2020	\$51.96
				2019	\$54.24
				2018	\$97.39
				2017	\$8.89
				2016	\$10.17
				2015	\$4.77
				2014	\$3.80
				2013	\$3.66
				2012	\$3.16
				2011	\$1.50
				2010	\$0.69
				2009	\$1.40
				2008	\$1.33
				2007	\$0.52
				2006	\$1.41
				2005	\$1.16
				2004	\$0.84
				2003	\$1.12
				2002	\$1.37
				2001	\$2.02
				2000	\$2.24
		45-4079-27103	Refund Interest Revenue	2022	(\$28.88)
				Fund Total:	\$5,208.63



District Total:		\$5,208.63
Totals by Year:	2022	(\$28.88)
	2021	\$1,179.61
	2020	\$3,476.34
	2019	\$185.29
	2018	\$317.71
	2017	(\$5.35)
	2016	\$25.92
	2015	\$11.33
	2014	\$8.32
	2013	\$7.52
	2012	\$6.12
	2011	\$2.80
	2010	\$1.23
	2009	\$2.40
	2008	\$2.21
	2007	\$0.84
	2006	\$2.21
	2005	\$1.79
	2004	\$1.27
	2003	\$1.66
	2002	\$2.00
	2001	\$2.89
	2000	\$3.21
	1999	\$0.19



District	Fund	Account	Description	Year	Period Revenue
MCKEN	ZIE SCHO	OOL DISTRICT 68			
	45-4068	MCKENZIE SCHOOL DISTRICT 68			
		45-4068-27101	Revenue	2021	\$1,379.38
				2020	\$4,887.37
				2019	\$186.56
				2018	\$318.32
				2017	(\$20.66)
				2016	\$32.79
				2015	\$13.79
				2014	\$14.04
				2013	\$12.31
				2012	\$9.48
				2011	\$4.06
				2010	\$1.69
				2009	\$3.20
				2008	\$2.77
				2007	\$1.04
				2006	\$2.54
				2005	\$1.98
				2004	\$1.38
				2003	\$1.67
				2002	\$1.95
				2001	\$2.26
				2000	\$2.47
			_	1999	\$0.46
		45-4068-27102	Interest Revenue	2021	\$75.90
				2020	\$74.09
				2019	\$77.19
				2018	\$140.68
				2017	\$12.92
				2016	\$21.17
				2015	\$10.03
				2014	\$11.81
				2013	\$11.67
				2012	\$10.09
				2011	\$4.74
				2010	\$2.18
				2009	\$4.47 \$4.24
				2008 2007	\$4.24 \$1.70
				2007	\$1.70 \$4.43
				2005	\$3.68
				2005	\$3.00 \$2.72
				2004	\$2.72 \$3.48
				2003	\$3.46 \$4.28
				2002	\$5.21
				2000	\$5.21 \$5.69
		45-4068-27103	Refund Interest Revenue	2022	(\$40.47)
				Fund Total:	\$7,312.75



Distric	t Total:	\$7,312.75
Totals by Year:	2022	(\$40.47)
	2021	\$1,455.28
	2020	\$4,961.46
	2019	\$263.75
	2018	\$459.00
	2017	(\$7.74)
	2016	\$53.96
	2015	\$23.82
	2014	\$25.85
	2013	\$23.98
	2012	\$19.57
	2011	\$8.80
	2010	\$3.87
	2009	\$7.67
	2008	\$7.01
	2007	\$2.74
	2006	\$6.97
	2005	\$5.66
	2004	\$4.10
	2003	\$5.15
	2002	\$6.23
	2001	\$7.47
	2000	\$8.16
	1999	\$0.46



District	Fund	Account	Description	Year	Period Revenue
MONRO	E SCHO	OL DISTRICT 1J			
	45-4102	MONROE SCHOOL DISTRICT 1J			
		45-4102-27101	Revenue	2021	\$67.16
				2020	\$205.10
				2019	\$7.98
				2018	\$16.72
				2017	(\$0.70)
				2016	\$0.79
				2015	\$0.31
				2014	\$0.34
				2013	\$0.29
				2012	\$0.20
				2011	\$0.10
				2010	\$0.04
				2009	\$0.08
				2008	\$0.06
				2007	\$0.02
				2006	\$0.06
				2005	\$0.05
				2004	\$0.03
				2003	\$0.05
				2002	\$0.07
				2001	\$0.06
				2000	\$0.07
				1999	\$0.02
		45-4102-27102	Interest Revenue	2021	\$3.70
				2020	\$3.13
				2019	\$3.31
				2018	\$7.39
				2017	\$0.43
				2016	\$0.51
				2015	\$0.23
				2014	\$0.29
				2013	\$0.28
				2012	\$0.22
				2011	\$0.11
				2010	\$0.05
				2009	\$0.11
				2008	\$0.11
				2007	\$0.04
				2006	\$0.11
				2005	\$0.10
				2004	\$0.07
				2003	\$0.11
				2002	\$0.15
				2001	\$0.14
				2000	\$0.16
		45-4102-27103	Refund Interest Revenue	2022	(\$1.74)
				Fund Total:	\$317.91



District Fund Account Description Year Period Revenue

District Total: \$317.91

Distric	t Total:	\$317.91
Totals by Year:	2022	(\$1.74)
	2021	\$70.86
	2020	\$208.23
	2019	\$11.29
	2018	\$24.11
	2017	(\$0.27)
	2016	\$1.30
	2015	\$0.54
	2014	\$0.63
	2013	\$0.57
	2012	\$0.42
	2011	\$0.21
	2010	\$0.09
	2009	\$0.19
	2008	\$0.17
	2007	\$0.06
	2006	\$0.17
	2005	\$0.15
	2004	\$0.10
	2003	\$0.16
	2002	\$0.22
	2001	\$0.20
	2000	\$0.23
	1999	\$0.02



District	Fund	Account	Description	Year	Period Revenue
OAKRID	GE SCH	OOL DISTRICT 76			
	45-4076	OAKRIDGE SCHOOL DISTRICT 76			
		45-4076-27101	Revenue	2021	\$1,399.08
				2020	\$4,290.68
				2019	\$164.47
				2018	\$270.28
				2017	(\$17.82)
				2016	\$19.94
				2015	\$8.25
				2014	\$8.14
				2013	\$7.20
				2012	\$5.61
				2011	\$2.30
				2010	\$0.95
				2009	\$2.14
				2008	\$1.92
				2007	\$0.66
				2006	\$1.63
				2005	\$1.22
				2004	\$0.89
				2003	\$1.11
				2002	\$1.26
				2001	\$1.48
				2000	\$1.57
		45 4070 07400	later at December	1999	\$0.32
		45-4076-27102	Interest Revenue	2021	\$77.01
				2020	\$65.06
				2019	\$68.04 \$110.44
				2018 2017	\$119.44
				2017	\$11.16 \$12.88
				2015	\$5.98
				2013	\$6.82
				2014	\$6.83
				2012	\$5.97
				2011	\$2.67
				2010	\$1.21
				2009	\$3.00
				2008	\$2.86
				2007	\$1.08
				2006	\$2.85
				2005	\$2.26
				2004	\$1.76
				2003	\$2.31
				2002	\$2.76
				2001	\$3.40
				2000	\$3.62
		45-4076-27103	Refund Interest Revenue	2022	(\$36.20)
				Fund Total:	\$6,546.05



District Total:		\$6,546.05
Totals by Year:	2022	(\$36.20)
	2021	\$1,476.09
	2020	\$4,355.74
	2019	\$232.51
	2018	\$389.72
	2017	(\$6.66)
	2016	\$32.82
	2015	\$14.23
	2014	\$14.96
	2013	\$14.03
	2012	\$11.58
	2011	\$4.97
	2010	\$2.16
	2009	\$5.14
	2008	\$4.78
	2007	\$1.74
	2006	\$4.48
	2005	\$3.48
	2004	\$2.65
	2003	\$3.42
	2002	\$4.02
	2001	\$4.88
	2000	\$5.19
	1999	\$0.32



District	Fund	Account	Description	Year	Period Revenue
PLEASA	NT HILL	SCHOOL DISTRICT 1			
	45-400°	1 PLEASANT HILL SCHOO	OL DISTRICT 1		
		45-4001-27101	Revenue	2021	\$3,873.01
				2020	\$11,578.66
				2019	\$427.43
				2018	\$760.77
				2017	(\$48.52)
				2016	\$53.07
				2015	\$21.95
				2014	\$21.46
				2013	\$18.39
				2012	\$13.91
				2011	\$6.19
				2010	\$2.69
				2009	\$5.40
				2008	\$4.55
				2007	\$1.69
				2006	\$4.40
				2005	\$3.46
				2004	\$2.32
				2003	\$2.72
				2002	\$2.95
				2001	\$3.53
				2000	\$3.84
				1999	\$0.72
		45-4001-27102	Interest Revenue	2021	\$213.14
				2020	\$175.57
				2019	\$176.92
				2018	\$336.23
				2017	\$30.33
				2016	\$34.25
				2015	\$15.97
				2014	\$18.00
				2013	\$17.39
				2012	\$14.80
				2011	\$7.22
				2010	\$3.45
				2009	\$7.55
				2008	\$6.92
				2007	\$2.75
				2006	\$7.69
				2005	\$6.41
				2004	\$4.57 \$5.66
				2003 2002	\$5.00 \$6.46
				2002	\$6.46 \$8.13
				2001	\$8.13 \$8.84
		45-4001-27103	Refund Interest Revenue	2000	\$8.84 (\$95.86)
		.5 1001 27 100	Totalia intorost Novolido		
				Fund Total:	\$17,776.98



Distric	t Total:	\$17,776.98
Totals by Year:	2022	(\$95.86)
	2021	\$4,086.15
	2020	\$11,754.23
	2019	\$604.35
	2018	\$1,097.00
	2017	(\$18.19)
	2016	\$87.32
	2015	\$37.92
	2014	\$39.46
	2013	\$35.78
	2012	\$28.71
	2011	\$13.41
	2010	\$6.14
	2009	\$12.95
	2008	\$11.47
	2007	\$4.44
	2006	\$12.09
	2005	\$9.87
	2004	\$6.89
	2003	\$8.38
	2002	\$9.41
	2001	\$11.66
	2000	\$12.68
	1999	\$0.72



District Fur	nd Account	Description	Year	Period Revenue
SIUSLAW SC	CHOOL DISTRICT 97J			
45-	4097 SIUSLAW SCHOOL DISTRICT	97J		
	45-4097-27101	Revenue	2021	\$7,666.98
			2020	\$23,201.36
			2019	\$886.22
			2018	\$1,772.70
			2017	(\$116.46)
			2016	\$128.17
			2015	\$53.44
			2014	\$54.65
			2013	\$47.84
			2012	\$36.67
			2011	\$16.48
			2010	\$7.20
			2009	\$13.56
			2008	\$10.39
			2007	\$3.75
			2006	\$9.39
			2005	\$7.25
			2004	\$5.09
			2003	\$6.30
			2002	\$6.79
			2001	\$7.86
			2000	\$8.75
			1999	\$1.72
	45-4097-27102	Interest Revenue	2021	\$421.95
			2020	\$351.89
			2019	\$366.80
			2018	\$783.46
			2017	\$72.80
			2016	\$82.76
			2015	\$38.87
			2014	\$45.83
			2013	\$45.31
			2012	\$38.96
			2011	\$19.17
			2010	\$9.27
			2009	\$19.00
			2008	\$15.68
			2007	\$6.12
			2006	\$16.38
			2005	\$13.42
			2004	\$10.00
			2003	\$13.10
			2002	\$14.86
			2001	\$18.09
			2000	\$20.15
	45-4097-27103	Refund Interest Revenue	2022	(\$195.67)
			Fund Total:	\$36,064.30



District Total:		\$36,064.30
Totals by Year:	2022	(\$195.67)
	2021	\$8,088.93
	2020	\$23,553.25
	2019	\$1,253.02
	2018	\$2,556.16
	2017	(\$43.66)
	2016	\$210.93
	2015	\$92.31
	2014	\$100.48
	2013	\$93.15
	2012	\$75.63
	2011	\$35.65
	2010	\$16.47
	2009	\$32.56
	2008	\$26.07
	2007	\$9.87
	2006	\$25.77
	2005	\$20.67
	2004	\$15.09
	2003	\$19.40
	2002	\$21.65
	2001	\$25.95
	2000	\$28.90
	1999	\$1.72



District	Fund	Account	Description	Year	Period Revenue
SOUTH	LANE SO	CHOOL DISTRICT 45J			
	45-404	SOUTH LANE SCHOOL D	ISTRICT 45J		
		45-4045-27101	Revenue	2021	\$8,804.07
				2020	\$26,872.02
				2019	\$968.30
				2018	\$1,731.96
				2017	(\$113.49)
				2016	\$130.46
				2015	\$48.93
				2014	\$49.53
				2013	\$44.58
				2012	\$32.91
				2011	\$14.93
				2010	\$6.33
				2009	\$12.02
				2008	\$10.25
				2007	\$3.80
				2006	\$9.40
				2005	\$7.35
				2004	\$5.06
				2003	\$6.16
				2002	\$6.96
				2001	\$8.02
				2000	\$9.08
			_	1999	\$1.20
		45-4045-27102	Interest Revenue	2021	\$484.55
				2020	\$407.52
				2019	\$400.77
				2018	\$765.42
				2017	\$70.92
				2016	\$84.25
				2015	\$35.60
				2014	\$41.53
				2013	\$42.26
				2012	\$35.00
				2011	\$17.39
				2010	\$8.13
				2009	\$16.84 \$15.61
				2008 2007	\$15.61 \$6.19
				2007	\$16.39
				2005	\$13.60
				2005	\$9.95
				2004	\$9.95 \$12.80
				2003	\$12.80 \$15.25
				2002	\$18.47
				2001	\$20.89
		45-4045-27103	Refund Interest Revenue	2022	(\$218.81)
				Fund Total:	\$40,990.35
				runa rotal:	φ40,990.35



District Fund Account Description Year Period Revenue

Distric	t Total:	\$40,990.35
Totals by Year:	2022	(\$218.81)
	2021	\$9,288.62
	2020	\$27,279.54
	2019	\$1,369.07
	2018	\$2,497.38
	2017	(\$42.57)
	2016	\$214.71
	2015	\$84.53
	2014	\$91.06
	2013	\$86.84
	2012	\$67.91
	2011	\$32.32
	2010	\$14.46
	2009	\$28.86
	2008	\$25.86
	2007	\$9.99
	2006	\$25.79
	2005	\$20.95
	2004	\$15.01
	2003	\$18.96
	2002	\$22.21
	2001	\$26.49
	2000	\$29.97
	1999	\$1.20



District	Fund	Account	Description	Year	Period Revenue
SPRING	FIELD S	CHOOL DISTRICT 19			
	45-4019	SPRINGFIELD SCHOOL DISTRICT 19			
		45-4019-27101	Revenue	2021	\$29,196.76
				2020	\$90,132.28
				2019	\$3,447.80
				2018	\$5,813.36
				2017	(\$382.49)
				2016	\$422.93
				2015	\$174.90
				2014	\$175.85
				2013	\$147.74
				2012	\$114.33
				2011	\$50.94
				2010	\$20.80
				2009	\$39.42
				2008	\$34.07
				2007	\$12.56
				2006	\$30.92
				2005	\$23.86
				2004	\$16.68
				2003	\$20.56
				2002	\$22.21
				2001	\$26.32
				2000	\$28.50
				1999	\$5.74
		45-4019-27102	Interest Revenue	2021	\$1,606.83
				2020	\$1,366.89
				2019	\$1,427.04
				2018	\$2,569.20
				2017	\$239.09
				2016	\$273.10
				2015	\$127.21
				2014	\$147.54
				2013	\$140.02
				2012	\$121.50
				2011	\$59.31
				2010	\$26.75
				2009	\$55.26
				2008	\$51.79
				2007	\$20.50
				2006	\$53.89
				2005	\$44.18
				2004	\$32.81
				2003	\$42.76
				2002	\$48.67
				2001	\$60.60
				2000	\$65.61
		45-4019-27103	Refund Interest Revenue	2022	(\$758.96)
				Fund Total:	\$137,397.63



District Fund Account Description Year Period Revenue

Distric	t Total:	\$137,397.63
Totals by Year:	2022	(\$758.96)
	2021	\$30,803.59
	2020	\$91,499.17
	2019	\$4,874.84
	2018	\$8,382.56
	2017	(\$143.40)
	2016	\$696.03
	2015	\$302.11
	2014	\$323.39
	2013	\$287.76
	2012	\$235.83
	2011	\$110.25
	2010	\$47.55
	2009	\$94.68
	2008	\$85.86
	2007	\$33.06
	2006	\$84.81
	2005	\$68.04
	2004	\$49.49
	2003	\$63.32
	2002	\$70.88
	2001	\$86.92
	2000	\$94.11
	1999	\$5.74

Page 2



LANE COUNTY

District	Fund	Account	Description	Year	Period Revenue
LANE C	OUNTY N	METROPOLITAN WW SER D	DISTICT		
	81-8101	LC METROPOLITAN WV	W SERVICE DISTRICT		
		81-8101-27101	Revenue	2001	\$0.73
				2000	\$0.75
				1999	\$0.58
		81-8101-27102	Interest Revenue	2001	\$1.08
				2000	\$1.11
				Fund Total:	\$4.25
				District Total:	\$4.25
				Totals by Year: 2001	\$1.81
				2000	\$1.86
				1999	\$0.58



Run: 9/3/2022 5:46:55 PM

LANE COUNTY

District	Fund	Account	Description	Year	Period Revenue			
LANE COUNTY MWWSDIL								
	81-8102	LANE COUN	TY METRO WASTEWATER IN LIEU OF					
		81-8102-27101	Revenue	2001	\$0.05			
				2000	\$0.05			
				1999	\$0.04			
		81-8102-27102	Interest Revenue	2001	\$0.07			
				2000	\$0.08			
				Fund Total:	\$0.29			
				District Total:	\$0.29			
				Totals by Year: 2001	\$0.12			
				2000	\$0.13			
				1999	\$0.04			



District	Fund	Account	Description	Year	Period Revenue
PORT O	F SIUSLA				
	75-0000				
		75-0000-27101	Revenue	2021	\$285.57
				2020	\$868.27
				2019	\$33.24
				2018	\$56.09
				2017	(\$3.66)
				2016	\$4.09
				2015	\$1.69
				2014	\$1.73
				2013	\$1.54
				2012	\$1.17
				2011	\$0.52
				2010	\$0.21
				2009	\$0.39
				2008	\$0.35
				2007	\$0.13
				2006	\$0.30
				2005	\$0.24 \$0.16
				2004 2003	
				2003	\$0.20 \$0.22
				2002	\$0.22 \$0.25
				2000	\$0.23 \$0.27
				1999	\$0.27 \$0.05
		75-0000-27102	Interest Revenue	2021	\$10.08
		73-0000-27 102	merestrevende	2020	\$8.46
				2019	\$8.96
				2018	\$16.07
				2017	\$1.63
				2016	\$1.89
				2015	\$0.80
				2014	\$0.93
				2013	\$0.93
				2012	\$0.80
				2011	\$0.38
				2010	\$0.17
				2009	\$0.37
				2008	\$0.35
				2007	\$0.14
				2006	\$0.36
				2005	\$0.28
				2004	\$0.21
				2003	\$0.28
				2002	\$0.31
				2001	\$0.38
				2000	\$0.42
		75-0000-27103	Refund Interest Revenue	2022	(\$7.32)
				Fund Total:	\$1,299.90



District Fund Account Description Year Period Revenue

District Total:		\$1,299.90
Totals by Year:	2022	(\$7.32)
	2021	\$295.65
	2020	\$876.73
	2019	\$42.20
	2018	\$72.16
	2017	(\$2.03)
	2016	\$5.98
	2015	\$2.49
	2014	\$2.66
	2013	\$2.47
	2012	\$1.97
	2011	\$0.90
	2010	\$0.38
	2009	\$0.76
	2008	\$0.70
	2007	\$0.27
	2006	\$0.66
	2005	\$0.52
	2004	\$0.37
	2003	\$0.48
	2002	\$0.53
	2001	\$0.63
	2000	\$0.69
	1999	\$0.05



District	Fund	Account	Description	Year	Period Revenue
WESTE	RN LANE	AMBULANCE DISTRICT			
	65-000	WESTERN LANE AMBUL	ANCE DISTRICT		
		65-0000-27101	Revenue	2021	\$1,380.11
				2020	\$4,192.03
				2019	\$160.43
				2018	\$270.30
				2017	(\$17.62)
				2016	\$19.52
				2015	\$8.23
				2014	\$8.41
				2013	\$7.43
				2012	\$5.65
				2011	\$1.84
				2010	\$0.76
				2009	\$1.44
				2008	\$1.25
				2007	\$0.33
				2006	\$0.82
				2005	\$0.63
				2004	\$0.33
				2003	\$0.41
				2002	\$0.44
				2001	\$0.50
				2000	\$0.55
				1999	\$0.10
		65-0000-27102	Interest Revenue	2021	\$48.77
				2020	\$40.85
				2019	\$43.33
				2018	\$77.48
				2017	\$7.88
				2016	\$8.98
				2015	\$3.84
				2014	\$4.53
				2013	\$4.52
				2012	\$3.85
				2011	\$1.38
				2010	\$0.63
				2009	\$1.30
				2008	\$1.11
				2007	\$0.35
				2006	\$0.93
				2005	\$0.75
				2004	\$0.41
				2003	\$0.54
				2002	\$0.61
				2001	\$0.74
				2000	\$0.81
		65-0000-27103	Refund Interest Revenue	2022	(\$35.38)
				Fund Total:	\$6,262.10



District Fund Account Description Year **Period Revenue** \$6,262.10 **District Total:** 2022 Totals by Year: (\$35.38)2021 \$1,428.88 2020 \$4,232.88 2019 \$203.76

2018

2017

2016

2015

2014

2013

2012

2011

2010

2009

2008

2007

2006

2005

2004

2003

2002

2001

2000

1999

\$347.78

(\$9.74)

\$28.50

\$12.07

\$12.94

\$11.95

\$9.50

\$3.22

\$1.39

\$2.74

\$2.36

\$0.68

\$1.75

\$1.38

\$0.74

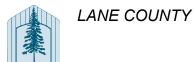
\$0.95

\$1.05

\$1.24

\$1.36

\$0.10

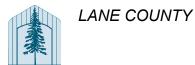


DEARBORN ISLAND WATER CONTROL DISTRICT 68-9010 DEARBORN ISLAND WATER CONTROL DISTRICT	\$12.79
68-9010-27101 Revenue 2020	
2019	\$0.47
2018	\$0.88
2017	(\$0.07)
2016	\$0.11
2015	\$0.05
2014	\$0.05
2013	\$0.04
2012	\$0.04
2011	\$0.02
68-9010-27102 Interest Revenue 2020	\$0.12
2019	\$0.14
2018	\$0.23
2017	\$0.02
2016	\$0.04
2015	\$0.02
2014	\$0.02
2013	\$0.03
2012	\$0.03
2011	\$0.01
68-9010-27103 Refund Interest Revenue 2022	(\$0.10)
Fund Total:	\$14.94
District Total:	\$14.94
Totals by Year: 2022	(\$0.10)
2020	\$12.91
2019	\$0.61
2018	\$1.11
2017	(\$0.05)
2016	\$0.15
2015	\$0.07
2014	\$0.07
2013	\$0.07
2012	\$0.07
2011	\$0.03



LANE COUNTY

District	Fund	Account	Description		Year	Period Revenue
DEXTER	R SANITA	RY DISTRICT				_
	74-0000	DEXTER SANITARY DISTRICT				
		74-0000-27101	Revenue		2021	\$11.29
					2020	\$33.74
					2019	\$1.36
					2018	\$2.00
					2015	\$0.06
					2014	\$0.10
					2013 2012	\$0.06 \$0.04
					2012	\$0.04 \$0.02
					2011	\$0.02 \$0.01
					2009	\$0.02
					2009	\$0.02
					2007	\$0.01
					2006	\$0.02
		74-0000-27102	Interest Revenue		2021	\$0.40
					2020	\$0.32
					2019	\$0.35
					2018	\$0.60
					2015	\$0.02
					2014	\$0.05
					2013	\$0.04
					2012	\$0.03
					2011	\$0.01
					2010	\$0.01
					2009	\$0.02
					2007	\$0.01
					2006	\$0.02
					2002	\$0.01
					2000	\$0.01
		74-0000-27103	Refund Interest Revenue		2022	(\$0.30)
				Fund	d Total:	\$50.35
				Distric	t Total:	\$50.35
				Totals by Year:	2022	(\$0.30)
				•	2021	\$11.69
					2020	\$34.06
					2019	\$1.71
					2018	\$2.60
					2015	\$0.08
					2014	\$0.15
					2013	\$0.10
					2012	\$0.07
					2011	\$0.03
					2010	\$0.02
					2009	\$0.04
					2008	\$0.02
					2007	\$0.02
					2006	\$0.04
					2002	\$0.01
					2002	\$0.01
				I	2000	ψ0.01



Fund Revenue Distribution For Period

From 08-01-2022 To 08-31-2022

District Fund Account	Description	Ye	'ear	Period Revenue
FERTILE DISTRICT IMPROVEMENT				
68-6830 FERTILE DISTRICT IMPROVEMEN	NT			
68-6830-27101	Revenue	20	021	\$1.29
		20	020	\$4.11
		20	019	\$0.16
		20	018	\$0.26
		20	017	(\$0.03)
		20	016	\$0.01
68-6830-27102	Interest Revenue	20	021	\$0.01
			020	\$0.01
			019	\$0.02
		20	018	\$0.06
68-6830-27103	Refund Interest Revenue	20	022	(\$0.03)
		Fund To	otal:	\$5.87
		District To	otal:	\$5.87
		Totals by Year: 20	022	(\$0.03)
		20	021	\$1.30
		20	020	\$4.12
		20	019	\$0.18
		20	018	\$0.32
		20	017	(\$0.03)
		20	016	\$0.01




District	Fund	Account	Description	Year	Period Revenue
M S PAF	RK COMM	IUNITY RELATIONS PROGRAM			
	57-0000		FEE		
		57-0000-27101	Revenue	2021	\$38.80
				2020	\$119.84
				2019	\$4.67
				2018	\$8.28
				2017	(\$0.54)
				2016	\$0.61
				2015	\$0.30
				2014	\$0.32
				2013	\$0.29
				2012	\$0.23
				2011	\$0.10
				2010	\$0.04
				2009	\$0.08
				2008	\$0.08
				2007	\$0.03
				2006	\$0.08
				2005	\$0.07
				2004	\$0.05
				2003	\$0.07
				2002	\$0.08
				2001	\$0.10
				2000	\$0.11
		F7 0000 07400	Interest Devenue	1999	\$0.01
		57-0000-27102	Interest Revenue	2021	\$1.34
				2020	\$1.17
				2019	\$1.27 \$2.40
				2018 2017	\$2.40 \$0.22
				2017	\$0.22 \$0.28
				2015	\$0.28 \$0.14
				2013	\$0.14 \$0.17
				2013	\$0.17
				2013	\$0.17
				2012	\$0.08
				2010	\$0.04
				2009	\$0.08
				2008	\$0.08
				2007	\$0.03
				2006	\$0.10
				2005	\$0.08
				2004	\$0.07
				2003	\$0.09
				2002	\$0.11
				2001	\$0.14
				2000	\$0.16
		57-0000-27103	Refund Interest Revenue	2022	(\$1.02)
				Fund Total:	\$181.06



District Fund Account Description Year Period Revenue

District Total: \$181.06

Distric	t Total:	\$181.06
Totals by Year:	2022	(\$1.02)
	2021	\$40.14
	2020	\$121.01
	2019	\$5.94
	2018	\$10.68
	2017	(\$0.32)
	2016	\$0.89
	2015	\$0.44
	2014	\$0.49
	2013	\$0.46
	2012	\$0.39
	2011	\$0.18
	2010	\$0.08
	2009	\$0.16
	2008	\$0.16
	2007	\$0.06
	2006	\$0.18
	2005	\$0.15
	2004	\$0.12
	2003	\$0.16
	2002	\$0.19
	2001	\$0.24
	2000	\$0.27
	1999	\$0.01



Fund Revenue Distribution For Period

From 08-01-2022 To 08-31-2022

District	Fund	Account	Description	Ye	ear Period Revenue	,	
UPPER WILLAMETTE SOIL & WATER							
	68-6885	UPPER WILLAMETTE SOIL & WATER					
		68-6885-27101	Revenue	20)21 \$1,890.95	;	
		68-6885-27102	Interest Revenue	20)21 \$66.84	ŀ	
		68-6885-27103	Refund Interest Revenue	20)22 (\$5.98	3)	
				Fund To	otal: \$1,951.81	i	
				District To	Stal: \$1,951.81	_	
				Totals by Year: 20)22 (\$5.98	3)	
				20)21 \$1,957.79)	



LANE COUNTY

District	Fund	Account	Description	Year	Period Revenue
COBUR	G URBAN	I RENEWAL DISTRICT			
	50-5006	COBURG URBAN RENEWAL AGEN	CY		
		50-5006-27101	Revenue	2021	\$306.71
				2020	\$1,028.10
				2019	\$39.97
				2018	\$69.47
				2017	(\$4.45)
				2016	\$4.81
				2015	\$1.47
				2014	\$1.89
				2013	\$1.18
				2012	\$1.42
				2011	\$0.66
				2010	\$0.29
				2009	\$0.60
				2008	\$0.55
				2007	\$0.20
				2006	\$0.46
				2005	\$0.42
				2004	\$0.27
				2003	\$0.35
		50-5006-27102	Interest Revenue	2021	\$10.84
				2020	\$10.00
				2019	\$10.81
				2018	\$19.92
				2017	\$1.99
				2016	\$2.21
				2015	\$0.69
				2014	\$1.01
				2013	\$0.72
				2012	\$0.96
				2011	\$0.48
				2010	\$0.22
				2009	\$0.52
				2008	\$0.53
				2007	\$0.21
				2006	\$0.52
				2005	\$0.49
				2004	\$0.34
				2003	\$0.46
		50-5006-27103	Refund Interest Revenue	2022	(\$8.66)
				Fund Total:	\$1,508.63



District Fund Period Revenue Account Description Year \$1,508.63 **District Total:** 2022 Totals by Year: (\$8.66)2021 \$317.55 2020 \$1,038.10 2019 \$50.78 2018 \$89.39 2017 (\$2.46)2016 \$7.02 2015 \$2.16 2014 \$2.90 2013 \$1.90 2012 \$2.38 2011 \$1.14

2010

2009

2008

2007

2006

2005

2004

2003

\$0.51

\$1.12

\$1.08

\$0.41

\$0.98

\$0.91

\$0.61

\$0.81



Run: 9/3/2022 5:46:55 PM

LANE COUNTY

District	Fund	Account	Description	Year	Period Revenue
COTTAC	GE GRO	/E URBAN RENEWAL			
	50-501	1 COTTAGE GROVE URB	AN RENEWAL		
		50-5011-27101	Revenue	2003	\$0.63
				2002	\$0.65
				2001	\$0.81
				2000	\$0.82
				1999	\$0.13
		50-5011-27102	Interest Revenue	2003	\$0.84
				2002	\$0.91
				2001	\$1.20
				2000	\$1.22
				Fund Total:	\$7.21
				District Total:	\$7.21
				Totals by Year: 2003	\$1.47
				2002	\$1.56
				2001	\$2.01
				2000	\$2.04
				1999	\$0.13



District Fund	d Account	Description	Year	Period Revenue
CRESWELL U	JRBAN RENEWAL DISTRICT			
50-5	5160 CRESWELL URBAN RENEW	/AL		
	50-5160-27101	Revenue	2021	\$26.05
			2020	\$47.40
	50-5160-27102	Interest Revenue	2021	\$0.92
			2020	\$0.45
	50-5160-27103	Refund Interest Revenue	2022	(\$0.20)
			Fund Total:	\$74.62
			District Total:	\$74.62
			Totals by Year: 2022	(\$0.20)
			2021	\$26.97
			2020	\$47.85



District	Fund	Account	Description	Year	Period Revenue
EUGENE	E URBAN	RENEWAL DOWNTOWN			
	50-5031	EUGENE URBAN RENEWAL DOWNT	OWN		
		50-5031-27101	Revenue	2021	\$2,109.67
				2020	\$6,584.21
				2019	\$249.37
				2018	\$446.72
				2017	(\$26.25)
				2016	\$29.89
				2015	\$12.29
				2014	\$12.21
				2013	\$10.66
				2012	\$8.11
				2011	\$3.81
				2010	\$1.56
				2009	\$2.91
				2008	\$2.68
				2007	\$1.06
				2006	\$2.62
				2005	\$2.12
				2004	\$1.93
				2003	\$2.23
				2002	\$3.00
				2001	\$2.91
				2000	\$3.13
		50 5004 07400		1999	\$0.58
		50-5031-27102	Interest Revenue	2021	\$74.58
				2020	\$64.14
				2019	\$67.39
				2018	\$128.06
				2017	\$11.78
				2016	\$13.74
				2015	\$5.73 \$6.57
				2014 2013	\$6.49
				2013	\$5.52
				2012	\$3.32 \$2.84
				2010	\$1.28
				2009	\$2.61
				2008	\$2.69
				2007	\$1.11
				2006	\$2.94
				2005	\$2.52
				2004	\$2.44
				2003	\$2.98
				2002	\$4.22
				2001	\$4.32
				2000	\$4.63
		50-5031-27103	Refund Interest Revenue	2022	(\$55.05)
				Fund Total:	\$9,830.95



District Fund Account Description Year Period Revenue

Distric	t Total:	\$9,830.95
Totals by Year:	2022	(\$55.05)
	2021	\$2,184.25
	2020	\$6,648.35
	2019	\$316.76
	2018	\$574.78
	2017	(\$14.47)
	2016	\$43.63
	2015	\$18.02
	2014	\$18.78
	2013	\$17.15
	2012	\$13.63
	2011	\$6.65
	2010	\$2.84
	2009	\$5.52
	2008	\$5.37
	2007	\$2.17
	2006	\$5.56
	2005	\$4.64
	2004	\$4.37
	2003	\$5.21
	2002	\$7.22
	2001	\$7.23
	2000	\$7.76
	1999	\$0.58



District	Fund	Account	Description	Year	Period Revenue
EUGENE	E URBAN	RENEWAL RIVERFRONT			
	50-5033	EUGENE URBAN RENEWAL RIVERF	RONT		
		50-5033-27101	Revenue	2021	\$2,509.08
				2020	\$7,824.93
				2019	\$270.53
				2018	\$414.37
				2017	(\$26.87)
				2016	\$27.86
				2015	\$9.24
				2014	\$8.04
				2013	\$7.02
				2012	\$4.18
				2011	\$1.75
				2010	\$0.68
			2009	\$1.24	
				2008	\$0.98
				2007	\$0.35
				2006	\$0.86
				2005	\$0.65
				2004	\$0.48
				2003	\$0.53
				2002	\$0.60
				2001	\$0.86
				2000	\$1.03
		50 5000 07400		1999	\$0.17
		50-5033-27102 Interest Reven	Interest Revenue	2021	\$88.70
				2020	\$76.24
				2019	\$73.12
				2018	\$118.81
				2017	\$12.05
				2016	\$12.83
				2015	\$4.32
				2014 2013	\$4.33 \$4.28
				2012	\$2.85
				2012	\$1.31
				2010	\$0.57
				2009	\$1.11
				2008	\$0.95
				2007	\$0.37
				2006	\$0.97
				2005	\$0.77
				2004	\$0.61
				2003	\$0.71
				2002	\$0.85
				2001	\$1.27
				2000	\$1.52
		50-5033-27103	Refund Interest Revenue	2022	(\$62.05)
				Fund Total:	\$11,405.05



District Fund Account Description Year Period Revenue

Distric	t Total:	\$11,405.05
Totals by Year:	2022	(\$62.05)
	2021	\$2,597.78
	2020	\$7,901.17
	2019	\$343.65
	2018	\$533.18
	2017	(\$14.82)
	2016	\$40.69
	2015	\$13.56
	2014	\$12.37
	2013	\$11.30
	2012	\$7.03
	2011	\$3.06
	2010	\$1.25
	2009	\$2.35
	2008	\$1.93
	2007	\$0.72
	2006	\$1.83
	2005	\$1.42
	2004	\$1.09
	2003	\$1.24
	2002	\$1.45
	2001	\$2.13
	2000	\$2.55
	1999	\$0.17



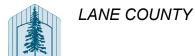
District	Fund	Account	Description	Year	Period Revenue
SPRING	FIELD EC	CONOMIC DEVELOPMENT AGENCY			
	50-5056	SPRINGFIELD DOWNTOWN URB	AN RENEWAL		
		50-5056-27101	Revenue	2021	\$702.23
				2020	\$2,148.90
				2019	\$78.97
				2018	\$134.89
				2017	(\$6.29)
				2016	\$5.35
				2015	\$2.04
				2014	\$2.59
				2013	\$1.51
				2012	\$0.67
				2011	\$0.34
				2010	\$0.14
				2009	\$0.36
				2008	\$0.21
		50-5056-27102	Interest Revenue	2021	\$24.81
				2020	\$20.96
				2019	\$21.33
				2018	\$38.66
				2017	\$2.83
				2016	\$2.46
				2015	\$0.95
				2014	\$1.37
				2013	\$0.92
				2012	\$0.46
				2011	\$0.26
				2010	\$0.12
				2009	\$0.34
				2008	\$0.14
		50-5056-27103	Refund Interest Revenue	2022	(\$17.69)
		00 0000 27 100	North morest Nevende		
	50-5057	GLENWOOD URBAN RENEWAL		Fund Total:	\$3,169.83
	00 000.	50-5057-27101	Revenue	2021	\$969.18
		00 0001 27 101	Revende	2020	\$2,721.44
				2019	\$100.76
				2018	\$180.76
				2017	(\$10.73)
				2016	\$12.42
				2015	\$5.08
				2013	\$5.00 \$5.12
				2014	
				2013	\$4.09 \$3.13
				2012	\$0.57
				2010	\$0.22 \$0.47
				2009	
				2008	\$0.52
				2007	\$0.20
				2006	\$0.28
		50 5057 07400	Indonesia December	2005	\$0.11
		50-5057-27102	Interest Revenue	2021	\$34.26
				つりつり	\$26.50
				2020 2019	\$27.23



Fund Revenue Distribution For Period

From 08-01-2022 To 08-31-2022

District	Fund	Account	Description		Year	Period Revenue
		50-5057-27102	Interest Revenue		2018	\$51.83
					2017	\$4.82
					2016	\$5.71
					2015	\$2.40
					2014	\$2.79
					2013	\$2.51
					2012	\$2.14
					2011	\$0.42
					2010	\$0.18
					2009	\$0.43
					2008	\$0.51
					2007	\$0.20
					2006	\$0.33
					2005	\$0.13
		50-5057-27103	Refund Interest Revenue		2022	(\$22.76)
				Fund	l Total:	\$4,133.25
				Distric	t Total:	\$7,303.08
				Totals by Year:	2022	(\$40.45)
					2021	\$1,730.48
					2020	\$4,917.80
					2019	\$228.29
					2018	\$406.14
					2017	(\$9.37)
					2016	\$25.94
					2015	\$10.47
					2014	\$11.87
					2013	\$9.03
					2012	\$6.40
					2011	\$1.59
					2010	\$0.66
					2009	\$1.60
					2008	\$1.38
					2007	\$0.40
					2007	\$0.61
					2005	\$0.01



District	Fund	Account	Description		Year	Period Revenue
URBAN	RENEW	AL AGENCY OF CITY OF FLORENCE				
	50-5043	FLORENCE URBAN RENEWAL				
		50-5043-27101	Revenue		2021	\$495.98
					2020	\$1,441.13
					2019	\$54.54
					2018	\$91.11
					2017	(\$5.27)
					2016	\$5.01
					2015	\$1.96
					2014	\$1.97
					2013	\$1.63
					2012	\$1.10
					2011	\$0.57
					2010 2009	\$0.21 \$0.39
					2009	\$0.26
					2007	\$0.05
		50-5043-27102	Interest Revenue		2021	\$17.51
		00 0040 27 102	merearitevende		2020	\$14.03
					2019	\$14.75
					2018	\$26.13
					2017	\$2.38
					2016	\$2.32
					2015	\$0.92
					2014	\$1.07
					2013	\$1.00
					2012	\$0.76
					2011	\$0.42
					2010	\$0.18
					2009	\$0.37
					2008	\$0.21
					2007	\$0.05
		50-5043-27103	Refund Interest Revenue		2022	(\$12.15)
				Fun	d Total:	\$2,160.59
				Distric	t Total:	\$2,160.59
				Totals by Year:	2022	(\$12.15)
					2021	\$513.49
					2020	\$1,455.16
					2019	\$69.29
					2018	\$117.24
					2017	(\$2.89)
					2016	\$7.33
					2015	\$2.88
					2014	\$3.04
					2013	\$2.63
						\$1.86
						\$0.99
						\$0.39
						\$0.76
						\$0.47
						\$0.10
					2015 2014	



District	Fund	Account	Description	Year	Period Revenue
VENETA	URBAN	RENEWAL AGENCY			
	50-5061	VENETA URBAN RENEWAL AGEN	NCY		
		50-5061-27101	Revenue	2021	\$719.83
				2020	\$2,034.04
				2019	\$77.25
				2018	\$127.33
				2017	(\$8.11)
				2016	\$9.13
				2015	\$4.10
				2014	\$4.48
				2013	\$3.73
				2012	\$2.87
				2011	\$1.30
				2010	\$0.54
				2009	\$1.06
				2008	\$0.90
				2007	\$0.30
				2006	\$0.74
				2005	\$0.58
				2004	\$0.40
				2003	\$0.49
				2002	\$0.51
				2001	\$0.57
				2000	\$0.63
				1999	\$0.11
		50-5061-27102	Interest Revenue	2021	\$25.46
				2020	\$19.85
				2019	\$20.89
				2018	\$36.53
				2017	\$3.63
				2016	\$4.20
				2015	\$1.89
				2014	\$2.42
				2013	\$2.29
				2012	\$1.97
				2011	\$0.98
				2010	\$0.45
				2009	\$0.96
				2008	\$0.85
				2007	\$0.32
				2006	\$0.83
				2005	\$0.69
				2004	\$0.51
				2003	\$0.66
				2002	\$0.72
				2001	\$0.84
				2000	\$0.93
		50-5061-27103	Refund Interest Revenue	2022	(\$17.24)
				Fund Total:	\$3,093.41



District Fund Account Description Year Period Revenue

Distric	t Total:	\$3,093.41
Totals by Year:	2022	(\$17.24)
	2021	\$745.29
	2020	\$2,053.89
	2019	\$98.14
	2018	\$163.86
	2017	(\$4.48)
	2016	\$13.33
	2015	\$5.99
	2014	\$6.90
	2013	\$6.02
	2012	\$4.84
	2011	\$2.28
	2010	\$0.99
	2009	\$2.02
	2008	\$1.75
	2007	\$0.62
	2006	\$1.57
	2005	\$1.27
	2004	\$0.91
	2003	\$1.15
	2002	\$1.23
	2001	\$1.41
	2000	\$1.56
	1999	\$0.11

Page 2



Fund Revenue Distribution For Period

From 08-01-2022 To 08-31-2022

District	Fund	Account	Description		Year	Period Revenue
CRESW	ELL WAT	ER CONTROL DISTRICT				
	67-6707	CRESWELL WATER CONTROL DIST	RICT			
		67-6707-27101	Revenue		2021	\$4.34
					2020	\$9.22
					2019	\$0.35
					2018	\$0.14
					2017	(\$0.02)
					2016	\$0.01
		67-6707-27102	Interest Revenue		2021	\$0.13
					2020	\$0.08
					2019	\$0.09
					2018	\$0.03
		67-6707-27103	Refund Interest Revenue		2022	(\$0.08)
				Fund	l Total:	\$14.29
				District	Total:	\$14.29
			T	Totals by Year:	2022	(\$0.08)
					2021	\$4.47
					2020	\$9.30
					2019	\$0.44
					2018	\$0.17
					2017	(\$0.02)
					2016	\$0.01

Page 1



District	Fund	Account	Description	Year	Period Revenue
JUNCTIO	ON CITY	WATER CONTROL-SPECIAL			
	68-6836	JUNCTION CITY WATER CONTROL -	SPECIAL DISTRICT		
		68-6836-27101	Revenue	2021	\$29.09
				2020	\$92.20
				2019	\$3.63
				2018	\$6.70
				2017	(\$0.45)
				2016	\$0.48
				2015	\$0.20
				2014	\$0.17
				2013	\$0.12
				2012	\$0.07
				2011	\$0.03
				2010	\$0.02
				2009	\$0.04
				2008	\$0.04
				2007	\$0.01
				2006	\$0.04
				2005	\$0.03
				2004	\$0.03
				2003	\$0.04
				2002	\$0.05
				2001	\$0.05
				2000	\$0.06
		00 0000 07100		1999	\$0.01
		68-6836-27102	Interest Revenue	2021	\$1.04
				2020	\$0.89
				2019	\$0.99
				2018	\$1.92
				2017	\$0.19 \$0.21
				2016	\$0.21 \$0.10
				2015	\$0.10 \$0.09
				2014 2013	\$0.09 \$0.08
				2012	\$0.04
				2012	\$0.04
				2010	\$0.02
				2009	\$0.03
				2008	\$0.04
				2007	\$0.01
				2006	\$0.05
				2005	\$0.04
				2004	\$0.04
				2003	\$0.06
				2002	\$0.06
				2001	\$0.08
				2000	\$0.09
		68-6836-27103	Refund Interest Revenue	2022	(\$0.78)
				Fund Total:	\$137.96



District Fund Account Description Year Period Revenue

District 1	Total:	\$137.96
Totals by Year:	2022	(\$0.78)
	2021	\$30.13
	2020	\$93.09
	2019	\$4.62
	2018	\$8.62
	2017	(\$0.26)
	2016	\$0.69
	2015	\$0.30
	2014	\$0.26
	2013	\$0.20
	2012	\$0.11
	2011	\$0.05
	2010	\$0.03
	2009	\$0.07
	2008	\$0.08
	2007	\$0.02
	2006	\$0.09
	2005	\$0.07
	2004	\$0.07
	2003	\$0.10
	2002	\$0.11
	2001	\$0.13
	2000	\$0.15
	1999	\$0.01



District	Fund	Account	Description	Year	Period Revenue
RIVER F	ROAD WA	ATER CONTROL SUBDISTRICT 1			
	68-6845	RIVER ROAD WATER CONTROL SU	BDISTRICT 1		
		68-6845-27101	Revenue	2021	\$11.76
				2020	\$36.39
				2019	\$1.37
				2018	\$2.33
				2017	(\$0.18)
				2016	\$0.16
				2015	\$0.07
				2014	\$0.06
				2013	\$0.05
				2012	\$0.04
				2011	\$0.02
				2010	\$0.01
				2009	\$0.02
				2008	\$0.02
				2007	\$0.01
				2006	\$0.01
				2005	\$0.01
				2004	\$0.01
				2003	\$0.01
				2002	\$0.01
				2001	\$0.01
				2000	\$0.01
		68-6845-27102	Interest Revenue	2021	\$0.43
				2020	\$0.35
				2019	\$0.35
				2018	\$0.67
				2017	\$0.06
				2016	\$0.07
				2015	\$0.04
				2014	\$0.04
				2013	\$0.04
				2012	\$0.03
				2011	\$0.02
				2010	\$0.01
				2009	\$0.02
				2007	\$0.01
				2006	\$0.02
				2005	\$0.01
				2004	\$0.01
				2003	\$0.01
				2002	\$0.01
				2001	\$0.02
			5 4 4 4 4 5	2000	\$0.02
		68-6845-27103	Refund Interest Revenue	2022	(\$0.31)
				Fund Total:	\$54.13



District Fund Period Revenue Account Description Year \$54.13 **District Total:** 2022 (\$0.31) Totals by Year: 2021 \$12.19 2020 \$36.74 2019 \$1.72 2018 \$3.00 2017 (\$0.12)2016 \$0.23 2015 \$0.11 2014 \$0.10 2013 \$0.09 2012 \$0.07 2011 \$0.04

2010

2009

2008

2007

2006

2005

2004

2003

2002

2001

2000

\$0.02

\$0.04

\$0.02

\$0.02

\$0.03

\$0.02

\$0.02

\$0.02

\$0.02

\$0.03

\$0.03



District	Fund	Account	Description	Year	Period Revenue
BLUE R	IVER WA	TER DISTRICT			
	67-6705	BLUE RIVER WATER DISTRICT			
		67-6705-27101	Revenue	2021	\$13.69
				2020	\$59.53
				2019	\$2.26
				2018	\$4.01
				2017	(\$0.26)
				2016	\$0.27
				2015	\$0.11
				2014	\$0.11
				2013	\$0.09
				2012	\$0.07
				2011	\$0.03
				2010	\$0.01
				2009	\$0.03
				2008	\$0.02
				2007	\$0.01
				2006	\$0.02
				2005	\$0.01
				2004	\$0.01
				2003	\$0.01
				2002	\$0.01
				2001	\$0.02
				2000	\$0.02
		67-6705-27102	Interest Revenue	2021	\$0.49
				2020	\$0.58
				2019	\$0.62
				2018	\$1.15
				2017	\$0.10
				2016	\$0.12
				2015	\$0.05
				2014	\$0.06
				2013	\$0.05
				2012	\$0.04
				2011	\$0.02
				2010	\$0.01
				2009	\$0.02
				2008	\$0.02
				2007	\$0.01
				2006	\$0.02
				2005	\$0.02
				2004	\$0.01
				2003	\$0.02
				2002	\$0.02
				2001	\$0.02
				2000	\$0.03
		67-6705-27103	Refund Interest Revenue	2022	(\$0.49)
				Fund Total:	\$83.07



District Total:		\$83.07
Totals by Year: 2	022	(\$0.49)
2	021	\$14.18
2	020	\$60.11
2	019	\$2.88
2	018	\$5.16
2	017	(\$0.16)
2	016	\$0.39
2	015	\$0.16
2	014	\$0.17
2	013	\$0.14
2	012	\$0.11
2	011	\$0.05
2	010	\$0.02
2	009	\$0.05
2	008	\$0.04
2	007	\$0.02
2	006	\$0.04
2	005	\$0.03
2	004	\$0.02
2	003	\$0.03
2	002	\$0.03
2	001	\$0.04
2	000	\$0.05



District	Fund	Account	Description	Year	Period Revenue
GLENW	OOD WA	TER DISTRICT			
	67-6710	GLENWOOD WATER DISTRICT			
		67-6710-27101	Revenue	2021	\$146.26
				2020	\$463.68
				2019	\$18.30
				2018	\$32.22
				2017	(\$2.20)
				2016	\$2.49
				2015	\$1.07
				2014	\$1.13
				2013	\$1.04
				2012	\$0.81
				2011	\$0.35
				2010	\$0.15
				2009	\$0.29
				2008	\$0.27
				2007	\$0.11
				2006	\$0.28
				2005	\$0.22
				2004	\$0.16
				2003	\$0.18
				2002	\$0.12
				2001	\$0.33
				2000	\$0.27
		67-6710-27102	Interest Devenue	1999 2021	\$0.08 \$5.16
		07-07 10-27 102	Interest Revenue	2021	\$5.16 \$4.48
				2020	\$4.46 \$4.96
				2019	\$9.23
				2017	\$0.98
				2016	\$1.14
				2015	\$0.52
				2014	\$0.61
				2013	\$0.63
				2012	\$0.55
				2011	\$0.27
				2010	\$0.12
				2009	\$0.28
				2008	\$0.29
				2007	\$0.11
				2006	\$0.33
				2005	\$0.27
				2004	\$0.21
				2003	\$0.24
				2002	\$0.17
				2001	\$0.49
				2000	\$0.40
		67-6710-27103	Refund Interest Revenue	2022	(\$3.98)
				Fund Total:	\$695.07



District Fund Account Description Year **Period Revenue** \$695.07 **District Total:** 2022 Totals by Year: (\$3.98)2021 \$151.42 2020 \$468.16 2019 \$23.26

2018

2017

2016

2015

2014

2013

2012

2011

2010

2009

2008

2007

2006

2005

2004

2003

2002

2001

2000

1999

\$41.45

(\$1.22)

\$3.63

\$1.59

\$1.74

\$1.67

\$1.36

\$0.62

\$0.27

\$0.57

\$0.56

\$0.22

\$0.61

\$0.49

\$0.37

\$0.42

\$0.29

\$0.82

\$0.67

\$0.08



Run: 9/3/2022 5:46:55 PM

LANE COUNTY

Fund Revenue Distribution For Period From 08-01-2022 To 08-31-2022

District	Fund	Account	Description	Year	Period Revenue
HECETA	A WATER	R PUD			
	67-671	5 HECETA WATER PUD			
		67-6715-27101	Revenue	2015	\$0.51
				2014	\$0.52
				2013	\$0.49
				2012	\$0.40
				2011	\$0.18
				2010	\$0.07
				2009	\$0.15
				2008	\$0.13
				2007	\$0.05
				2006	\$0.12
				2005	\$0.10
				2004	\$0.07
				2003	\$0.10
				2002	\$0.07
				2001	\$0.16
				2000	\$0.16
				1999	\$0.03
		67-6715-27102	Interest Revenue	2015	\$0.25
				2014	\$0.29
				2013	\$0.30
			2012	\$0.27	
			2011	\$0.14	
				2010	\$0.06
				2009	\$0.13
				2008	\$0.12
				2007	\$0.05
				2006	\$0.14
				2005	\$0.11
				2004	\$0.09
				2003	\$0.13
				2002	\$0.10
				2001	\$0.24
				2000	\$0.23
				Fund Total:	\$5.96

Page 1



District Fund Account Description Year **Period Revenue District Total:** \$5.96 2015 \$0.76 Totals by Year: 2014 \$0.81 2013 \$0.79 2012 \$0.67 2011 \$0.32 2010 \$0.13 2009 \$0.28 2008 \$0.25 2007 \$0.10 2006 \$0.26 2005 \$0.21 2004 \$0.16 2003 \$0.23 2002 \$0.17 2001 \$0.40

2000

1999

\$0.39

\$0.03



District	Fund	Account	Description	Year	Period Revenue
JUNCTI	ON CITY	WATER CONTROL DISTRIC	т		
	68-683	JUNCTION CITY WATER	CONTROL DISTRICT		
		68-6835-27101	Revenue	2021	\$248.31
				2020	\$754.39
				2019	\$29.45
				2018	\$48.38
				2017	(\$3.12)
				2016	\$3.27
				2015	\$1.36
				2014	\$1.30
				2013	\$1.09
				2012	\$0.83
				2011	\$0.39
				2010	\$0.16
				2009	\$0.31
				2008	\$0.27
				2007	\$0.10
				2006	\$0.26
				2005	\$0.18
				2004	\$0.14
				2003	\$0.20
				2002	\$0.21
				2001	\$0.27
				2000	\$0.29
				1999	\$0.06
		68-6835-27102	Interest Revenue	2021	\$8.80
				2020	\$7.36
				2019	\$7.96
				2018	\$13.87
				2017	\$1.39
				2016	\$1.49
				2015	\$0.64
				2014	\$0.70
				2013	\$0.67
				2012	\$0.56
				2011	\$0.29
				2010	\$0.13
				2009	\$0.29
				2008	\$0.28
				2007	\$0.11
				2006	\$0.30
				2005	\$0.23
				2004	\$0.19
				2003	\$0.27
				2002	\$0.30
				2001	\$0.40
				2000	\$0.45
		68-6835-27103	Refund Interest Revenue	2022	(\$6.45)
				Fund Total:	\$1,128.33



District Fund Account Description Year Period Revenue

District Total: \$1,128.33

Distric	t Total:	\$1,128.33
Totals by Year:	2022	(\$6.45)
	2021	\$257.11
	2020	\$761.75
	2019	\$37.41
	2018	\$62.25
	2017	(\$1.73)
	2016	\$4.76
	2015	\$2.00
	2014	\$2.00
	2013	\$1.76
	2012	\$1.39
	2011	\$0.68
	2010	\$0.29
	2009	\$0.60
	2008	\$0.55
	2007	\$0.21
	2006	\$0.56
	2005	\$0.41
	2004	\$0.33
	2003	\$0.47
	2002	\$0.51
	2001	\$0.67
	2000	\$0.74
	1999	\$0.06



District	Fund	Account	Description	Year	Period Revenue
MARCO	LA WATE	R DISTRICT			
	67-6725	MARCOLA WATER DISTRICT			
		67-6725-27101	Revenue	2021	\$11.03
				2020	\$33.74
				2019	\$1.25
				2018	\$2.12
				2017	(\$0.15)
				2016	\$0.14
				2015	\$0.06
				2014	\$0.06
				2013	\$0.05
				2012	\$0.04
				2011	\$0.02
				2010	\$0.01
				2009	\$0.02
				2008	\$0.02
				2006	\$0.01
				2005	\$0.01
				2004	\$0.01
				2003	\$0.01
				2002	\$0.01
				2001	\$0.01
				2000	\$0.01
		67-6725-27102	Interest Revenue	2021	\$0.40
				2020	\$0.32
				2019	\$0.34
				2018	\$0.62
				2017	\$0.05
				2016	\$0.06
				2015	\$0.02
				2014	\$0.03
				2013	\$0.04
				2012	\$0.03
				2011	\$0.01
				2010	\$0.01
				2006	\$0.01
				2005	\$0.01
				2004	\$0.01
				2003	\$0.01
				2002	\$0.01
				2001	\$0.01
				2000	\$0.01
		67-6725-27103	Refund Interest Revenue	2022	(\$0.28)
				Fund Total:	\$50.20



 District
 Fund
 Account
 Description
 Year
 Period Revenue

 District Total:
 \$50.20

 Totals by Year:
 2022
 (\$0.28)

 2021
 \$11.43

District Total:	\$50.20
Totals by Year: 2022	(\$0.28)
2021	\$11.43
2020	\$34.06
2019	\$1.59
2018	\$2.74
2017	(\$0.10)
2016	\$0.20
2015	\$0.08
2014	\$0.09
2013	\$0.09
2012	\$0.07
2011	\$0.03
2010	\$0.02
2009	\$0.02
2008	\$0.02
2006	\$0.02
2005	\$0.02
2004	\$0.02
2003	\$0.02
2002	\$0.02
2001	\$0.02
2000	\$0.02



District	Fund	Account	Description		Year	Period Revenue
MCKENZ		SADES WATER SUPPLY CORP				_
	67-6727					
		67-6727-27101	Revenue		2021	\$5.51
					2020	\$17.28
					2019	\$0.60
					2018	\$1.10
					2017	(\$0.08)
					2016	\$0.09
					2015	\$0.04
					2014	\$0.02
					2013	\$0.01
					2012	\$0.01
					2011	\$0.01
					2001	\$0.01
					2000	\$0.01
		67-6727-27102	Interest Revenue		2021	\$0.17
					2020	\$0.16
					2019	\$0.16
					2018	\$0.30
					2017	\$0.03
					2016	\$0.04
					2015	\$0.02
					2014	\$0.01
					2013	\$0.01
					2012	\$0.01
					2003	\$0.01
					2002	\$0.01
					2001	\$0.01
					2000	\$0.02
		67-6727-27103	Refund Interest Revenue		2022	(\$0.14)
				Fund	l Total:	\$25.43
				District	t Total:	\$25.43
				Totals by Year:	2022	(\$0.14)
					2021	\$5.68
					2020	\$17.44
					2019	\$0.76
					2018	\$1.40
					2017	(\$0.05)
					2016	\$0.13
					2015	\$0.06
					2014	\$0.03
					2013	\$0.02
					2012	\$0.02
					2012	\$0.01
					2003	\$0.01
					2003	\$0.01
					2002	\$0.01 \$0.02
					2001	\$0.02
				I	2000	φυ.υ3



District	Fund	Account	Description	Year	Period Revenue
RAINBO	W WATE	R & FIRE DISTRICT			
	67-6735	RAINBOW WATER & FIRE DISTRICT			
		67-6735-27101	Revenue	2021	\$1,313.48
				2020	\$4,027.53
				2019	\$154.50
				2018	\$257.52
				2017	(\$17.15)
				2016	\$19.34
				2015	\$8.26
				2014	\$7.93
				2013	\$7.10
				2012	\$5.45
				2011	\$2.41
				2010	\$0.95
				2009	\$1.81
				2008	\$1.59
				2007	\$0.60
				2006	\$1.29
				2005	\$1.03
				2004	\$0.73
				2003	\$0.94
				2002	\$0.98
				2001	\$1.15
				2000	\$1.29
		67 6705 97409	Interest Devenue	1999	\$0.26
		67-6735-27102	Interest Revenue	2021	\$46.43
				2020	\$39.21
				2019	\$41.74
				2018 2017	\$73.83 \$7.70
				2017	\$8.87
				2015	\$3.86
				2013	\$4.29
				2014	\$4.32
				2012	\$3.72
				2011	\$1.79
				2010	\$0.77
				2009	\$1.61
				2008	\$1.56
				2007	\$0.62
				2006	\$1.43
				2005	\$1.21
				2004	\$0.92
				2003	\$1.25
				2002	\$1.37
				2001	\$1.69
				2000	\$1.90
		67-6735-27103	Refund Interest Revenue	2022	(\$33.99)
				Fund Total:	\$6,015.09



District Fund Account Description Year Period Revenue

District Total:		\$6,015.09
Totals by Year:	2022	(\$33.99)
	2021	\$1,359.91
	2020	\$4,066.74
	2019	\$196.24
	2018	\$331.35
	2017	(\$9.45)
	2016	\$28.21
	2015	\$12.12
	2014	\$12.22
	2013	\$11.42
	2012	\$9.17
	2011	\$4.20
	2010	\$1.72
	2009	\$3.42
	2008	\$3.15
	2007	\$1.22
	2006	\$2.72
	2005	\$2.24
	2004	\$1.65
	2003	\$2.19
	2002	\$2.35
	2001	\$2.84
	2000	\$3.19
	1999	\$0.26



District	Fund	Account	Description	Year	Period Revenue
RIVER F	ROAD WA	ATER DISTRICT			
	67-6740				
		67-6740-27101	Revenue	2021	\$876.08
				2020	\$2,701.18
				2019	\$103.51
				2018	\$177.10
				2017	(\$11.50)
				2016	\$12.84
				2015	\$5.40
				2014	\$5.49
				2013	\$4.85
				2012	\$3.69
				2011	\$1.61
				2010	\$0.66
				2009	\$1.24
				2008	\$1.10
				2007	\$0.41
				2006	\$1.03
				2005	\$0.82
				2004	\$0.59
				2003	\$0.74
				2002	\$0.81
				2001	\$0.95
				2000	\$1.06
				1999	\$0.21
		67-6740-27102	Interest Revenue	2021	\$30.97
				2020	\$26.29
				2019	\$27.99
				2018	\$50.77
				2017	\$5.16
				2016	\$5.90
				2015	\$2.54
				2014	\$2.98
				2013	\$2.98
				2012	\$2.53
				2011	\$1.21
				2010	\$0.55
				2009	\$1.11
				2008	\$1.08
				2007	\$0.43
				2006	\$1.16
				2005	\$0.99
				2004	\$0.75
				2003	\$1.00
				2002	\$1.15
				2001	\$1.40
				2000	\$1.56
		67-6740-27103	Refund Interest Revenue	2022	(\$22.77)
				Fund Total:	\$4,037.60



District Fund Account Description Year Period Revenue

District Total:		\$4,037.60
Totals by Year:	2022	(\$22.77)
	2021	\$907.05
	2020	\$2,727.47
	2019	\$131.50
	2018	\$227.87
	2017	(\$6.34)
	2016	\$18.74
	2015	\$7.94
	2014	\$8.47
	2013	\$7.83
	2012	\$6.22
	2011	\$2.82
	2010	\$1.21
	2009	\$2.35
	2008	\$2.18
	2007	\$0.84
	2006	\$2.19
	2005	\$1.81
	2004	\$1.34
	2003	\$1.74
	2002	\$1.96
	2001	\$2.35
	2000	\$2.62
	1999	\$0.21



District	Fund	Account	Description		Year	Period Revenue
SHANGE	RI LA WA	TER DISTRICT				_
	67-6900	SHANGRI LA WATER DISTRICT				
		67-6900-27101	Revenue		2021	\$47.13
					2020	\$144.91
					2019	\$5.57
					2018	\$9.45
					2017	(\$0.63)
					2016	\$0.69
					2015	\$0.29
					2014	\$0.30
					2013	\$0.26
					2012	\$0.19
					2011	\$0.09
					2010	\$0.03
		67-6900-27102	Interest Revenue		2021	\$1.66
					2020	\$1.41
					2019	\$1.52
					2018	\$2.71
					2017	\$0.27
					2016	\$0.30
					2015	\$0.13
					2014	\$0.15
					2013	\$0.16
					2012	\$0.13
					2011	\$0.06 \$0.03
		67-6900-27103	Defund Interest Devenue		2010 2022	
		67-6900-27 103	Refund Interest Revenue		_	(\$1.23)
				Fund	d Total:	\$215.58
				Distric	t Total:	\$215.58
				Totals by Year:	2022	(\$1.23)
					2021	\$48.79
					2020	\$146.32
					2019	\$7.09
					2018	\$12.16
					2017	(\$0.36)
					2016	\$0.99
					2015	\$0.42
					2014	\$0.45
					2013	\$0.42
					2012	\$0.32
					2011	\$0.15
					2010	\$0.06



LANE

Fund Revenue Distribution For Period From 08-01-2022 To 08-31-2022

District Fund Account Description Year Period Revenue

Repor	t Total:	\$1,054,170.74
Totals by Year:	2022	(\$1,330,236.53)
	2021	\$540,983.70
	2020	\$1,533,459.20
	2019	\$90,443.03
	2018	\$164,894.83
	2017	(\$463.93)
	2016	\$13,908.61
	2015	\$5,913.49
	2014	\$6,430.47
	2013	\$5,963.20
	2012	\$4,623.96
	2011	\$2,148.11
	2010	\$1,000.06
	2009	\$2,067.43
	2008	\$1,755.06
	2007	\$670.81
	2006	\$1,773.80
	2005	\$1,432.13
	2004	\$1,023.29
	2003	\$1,325.65
	2002	\$1,447.95
	2001	\$1,707.57
	2000	\$1,818.40
	1999	\$80.45

(End of Report)